UNITED STATES SECURITIES AND EXCHANGE COMMISSION

Washington, D.C. 20549

Form 10-K

(Mark Onc)

ANNUAL REPORT PURSUANT TO SECTION 13 OR 15(d) OF THE SECURITIES EXCHANGE ACT OF 1934 X

For the fiscal year ended December 31, 2016

□ TRANSITION REPORT PURSUANT TO SECTION 13 OR 15(d) OF THE SECURITIES EXCHANGE ACT OF 1934

Commission file number: 001-37576

Surgery Partners, Inc.

(Exact name of registrant as specified in its charter)

Delaware

(State nr other jurisdictinn of incorporation or organization)

47-3620923 (I.R.S. Employer Identification No.)

Name of Exchange nn Which Registered

NASDAQ Globni Select Market

40 Burton Hills Boulevard, Suite 500 Nashville, Tennessee 37215 (Address of principal executive offices and zip code) (615) 234-5900 (Registrant's telephone number, including aren code)

Securities registered pursuant in Section 12(b) of the Act:

Title of Class

Common Stock, par value \$0.01 per share

Securities registered pursuant to section 12(g) of the Act: None

Indicate by check mark if the registrant is a well-known seasoned issuer, as defined in Rule 405 of the Securities Act. Yes 🛛 No 🖾

Indicate by check mark if the registrant is not required to file reports pursuant to Section 13 or Section 15(d) of the Act. Yes 🛛 No 🖾

Indicate by check mark whether the registrant (1) has filed all reports required to be filed by Section 13 or 15(d) of the Securities Exchange Act of 1934 during the preceding 12 months (or for such shorter period that the registrant was required to file such reports), and (2) has been subject to such filing requirements for the past 90 days. Yes 🖾 No

Indicate by check murk whether the registrant has submitted electrinically and posted on its corporate Web site, if any, every internetive Data File required to be submitted and posted pursuant to Rule 405 of Regulation S-T (§ 232.405 of this chapter) during the preceding 12 months (or for such shorter period that the registrant was required to submit and post such files). Yes 🖾 No 🗆

Indicate by check mark if disclosure of delinquent filers pursuant to Item 405 nf Regulation S-K (§ 229.405 of this chapter) is not contained herein, and will not be contained, to the best of registrant's knowledge, in definitive proxy or information statements incorporated by reference in Part III of this Form 10-K or any amendment to this Form 10-K. Yes 🗆 No 🖾

Indicate by check mark whether the registrant is a large accelerated filer, an accelerated filer, a non-accelerated filer, or a smaller reporting company. See the definitions of "large accelerated filer," "accelerated filer" and "smaller reporting company" in Rule 12b-2 of the Exchange Act.

Large accelerated filer D Smaller reporting company Non-accelerated filer Indicate by check mark whether the registrant is a sheil company (as defined in Rule 12b-2 of the Exchange Act). Yes 🗆 No 😰

Accelerated filer 🖾

The aggregate market value of the registrant's voting and non-voting common equity held by non-affiliates of the registrant based on the closing price of the shares of common stock on The NASDAQ Stock Market on June 30, 2016, was \$255.7 million.

As of March 9, 2017, there were 48,625,166 shares of the registrant's common stock outstanding.

DOCUMENTS INCORPORATED BY REFERENCE

Partions of the definitive proxy statement for the registrant's annual stockholders' meeting to be held May 2, 2017 are incorporated by reference into Part III of this report.

SURGERY PARTNERS, INC. FORM 10-K TABLE OF CONTENTS

PA	RT	I
----	----	---

Item 1.	Business	T
Item 1A.	Risk Hactors	<u>22</u>
Item 1B.	Unresolved Staff Comments	<u>43</u>
Item 2.	Properties	<u>43</u>
Item 3.	Legal Proceedings	<u>43</u>
Item 4.	Mine Safety Disclosures	<u>43</u>
	PART II	
Item 5.	Market for Registrant's Common Equity, Related Stockholder Matters and Issuer Purchases of Equity Securities	44
Item 6.	Selected Financial Data	<u>46</u>
Item 7.	Management's Discussion and Analysis of Financial Condition and Results of Operations	<u>49</u>
item 7A.	Quantitative and Qualitative Disclosure About Market Risk	<u>68</u>
Item 8.	Financial Statements and Supplementary Data	<u>68</u>
Item 9.	Changes in and Disagreements With Accountants on Accounting and Financial Disclosure	<u>68</u>
Item 9A.	Controls and Procedures	<u>68</u>
ltem 9B.	Other Information	<u>71</u>
	PART III	
Item 10.	Directors, Executive Officers and Corporate Governance	<u>72</u>
Item 11.	Executive Compensation.	<u>72</u>
ltem 12.	Security Ownership of Certain Beneficial Owners and Management and Related Stockhalder Matters	<u>72</u>
Item 13.	Certain Relationships and Related Transactions, and Director Independence	<u>72</u>
Item 14.	Principal Accounting Fees and Services	<u>72</u>
	PART IV	
ltem 15. ltem 16. <u>Signatures</u>	Exhibits, Financial Statement Schedules Form 10-K Summary	<u>73</u> <u>73</u>

Cautionary Note Regarding Forward-Looking Statements

This Annual Report on Form 10-K contains forward-looking statements based on our current expectations, estimates and assumptions about future events. All statements other than statements of current or historical fact contained in this report, including statements regarding our future financial position, business strategy, budgets, projected costs and plans and objectives of management for future operations, are forward-looking statements. The words "anticipate," "believe," "continue," "estimate," "expect," "intend," "may," "plan," "will" and similar expressions are generally intended to identify forward-looking statements.

These forward-looking statements involve various risks and uncertainties, some of which are beyond our control. Any or all of our farward-looking statements in this report may turn out to be wrong. We have based these forward-looking statements largely on our current expectations and projections about future events and financial trends that we believe may affect our financial condition, results of operations, business strategy and financial needs. They can be affected by inaccurate assumptions we might make or by known or unknown risks, uncertainties and assumptions, including the risks, uncertainties and assumptions described in Item 1A. "Risk Factors."

In light of these risks, uncertainties and assumptions, the forward-looking events and circumstances discussed in this report may not occur and actual results could differ materially from those anticipated or implied in the forward-looking statements. When you consider these forward-looking statements, you should keep in mind these risk factors and other cautionary statements in this report.

Our forward-looking statements speak only as of the date made. Other than as required by law, we undertake no obligatian to publicly update or revise any forward-looking statements, whether as a result of new information, future events or otherwise.

The facilities, operations and businesses described in this Report are owned and operated, and management services provided, by distinct and indirect subsidiaries of Surgery Partners, Inc.

1

PART 1

Item 1. Business

Overview

We are a leading healthcare services company with a differentiated outpatient delivery model focused on providing high quality, cost effective solutions for surgical and related ancillary care in support of our patients and physicians. Founded in 2004 as a limited liability company, in own and operate ambulatory surgery centers ("ASCs"), provide anesthesia services, and operate physician practices, we expanded our business in 2011 by equiring NovaMed, Inc. and in 2014, we acquired Symbion Holdings Corporation ("Symbion"). Further, we completed an initial public offering ("IPO") in October 2015. We are now one of the largest and fastest growing surgical services businesses in the country.

As of December 31, 2016, we owned or operated primarily in partnership with physicians, a portfolio of 104 surgical facilities comprised of 99 ASCs and five surgical hnspitals ("surgical hospitals," and together with ASCs referred to as "surgical facilities" or "facilities") across 29 states and we nwned a majority interest in 74 of these facilities. Additionally, approximately 73% of these facilities were multi-specialty focused. During 2016, over 4,000 physicians provided services to over 600,000 patients in our surgical facilities facilities in our surgical facilities focused.

Our innovative strategy provides a suite of targeted and complementary ancillary services in support of our patients and physicians. This suite of ancillary services is comprised nf a diagnostic laboratory, multi-specialty physician practices, urgent care facilities, anesthesia services, optical services and specialty pharmacy services (aur "ancillary services"). We believe this approach improves the quality of care provided to our patients, results in superior clinical outcomes and allows us to realize the revenue associated with these ancillary services that are otherwise outsourced to unrelated third-party providers.

Our patient- and physician-centric culture, our commitment to high quality care, our differentiated approach to physician engagement and our suite of complementary ancillary services have been instrumental to our growth. These areas of focus, along with investments in systems and processes, strategic acquisitions and favorable industry trends, have all contributed to our industry leading track record of growth.

Our Growth Strategies

Our differentiated operating model employs a multifaceted strategy to grow revenue, earnings and eash finw. We believe the following are key components to this strategy:

- Deliver outstanding patient care and elinical outcomes;
- Expand ancillary services across our national platform;
- Continue to execute and expand upon our physician engagement strategy in attractive markets;
- Drive organic growth at existing facilities through targeted physician recruitment, service line expansion and implementing our efficient operating model;
- Continue our disciplined acquisition strategy; and
- Introduce new service offerings to provide a more comprehensive continuum of care.

Industry Overview

Surgical Facilities

For many years, government programs, private insurance companies, managed care organizations and self-insured employers have implemented cost enntainment measures intended to limit the growth of healthcare expenditures. These cost-containment measures, together with technological advances, have enntributed to the significant shift in the delivery of healthcare services away from traditional inpatient hospital settings to more cost effective surgical facilities, including ASCs and surgical hospitals. ASCs have been viewed as a successful way to increase efficiency by improving the quality of, and access to, healthcare and increasing patient satisfaction, while simultaneously reducing costs. Surgical hospitals are larger than a typical ASC and include impatient hospital rooms and, in some cases, a limited scope emergency department. The offerings in a surgical hospital also include acute care services, such as diagnostic imaging, pharmacy, laboratory, obstetries, physical therapy, oncology and wound care. As the focus on enntaining healthcare expenditures grows in response to the Affordable Care Act, surgical procedures are expected to continue to shift dramatically from inpatient to outpatient settings.

Increasing Demand for Surgicul Procedures in Outpatient Settings

According to the Centers for Medicare and Medicaid Services ("CMS"), the percentage share nf outpatient surgery has increased from 15% in 1985 to 77% in 2012. This shift has occurred for a variety of reasons, including an increase in the number of procedures that can be performed safely in an outpatient environment, the high quality outcomes at lower cost of the outpatient setting relative to the inpatient setting, patient preference due to increased convenience, physician preference due to increased efficiency, patient and payor preference due to the lower cost setting.

Advancements in Medical Technology

New technologies, faster acting and more effective anesthesia and less invasive surgical techniques have increased the number of procedures that can be performed in an ASC. Lasers, arthroscopy, enhanced endoscopic techniques and fiber optics have reduced the trauma and recovery time for patients. Advances in the use of anesthesia have shortened recovery time hy minimizing postoperative side effocts such as nausea and drowsiness. Procedures that only a few years ago required major incisions, long-acting anesthetics and extended convalescence can now be performed through closed techniques utilizing short-acting anesthetics and with minimal recovery time. Of these

1

new techniques and technologies, more complex surgical procedures that previously were performed only on an inpatient basis can now be performed in an ASC. Medicare, often the benchmark fir ather insurance plans, has approved approximately 3,400 procedures to be performed in a surgery center. We believe that ASCs are likely to receive continued regulatory support as more cost effective alternative surgical procedures can be performed in the ASC setting compared to the traditional, inpatient hospital setting.

Improved Outcomes and Convenience for Patients at Lower Costs

ASCs provide outstanding patient safety and superior clinical outcomes due to the focus and specialization of a center's professional staff. ASCs have lower rates of inpatient haspital admission, hospital-acquired infections and mortality than hospital-based outpatient surgery departments. Finally, ASCs often offer patients greater convenience than hospital outpatient departments with more convenient locations and ability to schedule surgery.

Compelling Value Proposition for Physicians

Many physicians prefer surgical facilities over general acute care hospitals because of greater scheduling flexibility, more consistent nurse staffing and faster turnaround times between cases, which allows physicians in increase the number of surgical procedures they can perform in a given period of time. Due to the non-concergency, elective nature of most ASC procedures, physicians' schedules are rarely interrupted, enabling physicians to more efficiently secure preferred blocks of time in the operating room. This is in coatrast to acute care haspitals, where medical concergencies often demand the unplanned use of operating rooms and result in the postpnoment or delay of scheduled surgical procedures, disrupting physicians' practices and inconveniencing patients. Physicians are also increasingly interested in pursuing partnerships with other physicians of the financial and administrative hurdens resulting from uncertainty regarding reimbursement and healthcare legislation. In addition, our ancillary services provide support for our surgical specialists who are then relieved from the additional hurden of coordinating third-party support services.

Reduced Costs for Payors

There has been an increased focus on controlling the growth of healthcare expenditures and as a result, cost containment measures have contributed to the significant shift in the delivery of healthcare services away from traditional inpatient hospitals to more cost effective alternate sites, including ASCs. Government programs, private insurance companies, managed care organizatians and self-insured employers have implemented these cost containment measures to limit increases in healthcare expenditures, including procedure reimbursement. In addition, as patients are facing increased financial responsibility through higher co-pays and deductibles, there is increased consumerism as patients are encouraged to find more cost effective options for their healthcare. Surgery performed at an ASC is generally less expensive than hospital-based outpatient surgery because of lower faeility development costs, more efficient staffing and space utilization, a specialized operating environment focused on quality of care and aligned incentives for physicians and ASCs to control costs and improve efficiency. A procedure in an ASC costs, on average, approximately 73% af what the same procedure costs when performed in a hospital surgery department, according to an Ambulatory Surgery Center Associatioa analysis of 2014 Medicare fee schedules. These cost savings will coatinue to incentivize constituents across the healthcare cootinuum to shift the delivery of surgical procedures to ASCs.

Ancillary Services

A broad market of ancillary and related services facilitates operational efficiencies for physicians. In the areas of specialty where our physicians are focused, the associated ancillary services include a diagnostic laboratory, multi-specialty physician practices, urgent care facilities, anesthesia services, optical services and specialty pharmacy services. These industries represent approximately \$127 billian of annual healthcare expenditures and provide a broad opportunity for us to expand aur Ancillary Services autreach to support patients and physicians.

Operations

For more detailed financial information regarding our Company, see the consolidated financial statements and the accompanying notes, which are attached at Page F-1 to this Annual Report on Form 10-K. As described below, we have three reportable operating segments. Financial information regarding our reportable segments is found in Note 15 to our consolidated financial statements that are attached beginning on Page F-1 of this Annual Report on Form 10-K.

We operate in three lines of husiness throughout the United States: surgical facility services, aneillary services and optical services.

Surgical Facility Services Segment: Our surgical facility services segment consists of the operation of ASCs and surgical hospitals, and includes our anesthesia services. Our surgical facilities primarily provide nnn-emergency surgical procedures across many specialties, including, among others, G1, general surgery, ophthalmology, arthopedies, and pain management.

Anellary Services Segment: Our ancillary services segment consists of a diagnostic laboratory, a specialty pharmacy and multi-specialty physician practices. These physician practices include our owned and operated physician practices pursuant to long-term management service agreements.

Optical Services Segment: Our optical services segment consists of an optical laboratory and an optical products group purchasing organizatian. Our optical laboratory manufactures evencer, while our optical products purchasing organization negotiates volume buying discounts with optical product manufacturers.

Surgical Facility Services Segment

Surgical Facility Operations

As of December 31, 2016, we owned (primarily with physician investors or healthcare systems) or operated 104 surgical facilities including five that are licensed as hospitals.

Our typical ASC is a free-standing facility for planned, surgical procedures performed on an outpatient basis on patients not requiring hospitalization and for whom an overnight stay is not expected after surgery. Each center typically has one to four operating or procedure rooms with areas for reception, pre-operative care, recovery and administration. The average facility size is 8,000 to 12,000 square feet. Centers are specifically tailored to meet the needs of physician-partners and their specialities. Of our 99 ASCs, 97 utilize leased real property. We expect to be able to renew or replace a substantial majority of these leases on substantially similar terms. The staff of our ASCs generally includes a center administratior, registered nurses, operating room technicians, as well as other administrative staff.

Our surgical hospitals are generally larger than our ASCs and include inpatient hospital rooms and, in two cases, a limited scope emergency department. Our surgical hospitals also provide aneillary services such as diagnostic imaging, pharmacy, laboratory, obstetrics, physical therapy, nucology and wound care.

As of December 31, 2016, we provided anesthesia in 38 of our 104 surgical facilities. These services are provided by our certified registered nurse anesthetists or physician anesthesiologists. These employment or contract relationships vary by state to comply with corporate practice of medicine laws.

Each facility is licensed by the state and certified as a provider under federal programs. The facilities are available for use only by licensed physicians performing surgical procedures. We ensure consistent quality of care by assisting our partners with establishing and maintaining accreditation with the Accreditation Association for Ambulatory Health Care ("AAAHC") or the Joint Commission, the occrediting bodies for the ASC and hospital industries. As of December 31, 2016, 80 of our 104 surgical facilities were accredited hy either AAAHC or the Joint Commission, and the remainder were in the process of obtaining accreditation.

We operate both multi-specialty and single-specialty facilities. In multi-specialty facilities, a variety of surgical procedures are performed, including: G1, general surgery, ophthalmology, orthopedics and pain management. We have diversified our facility procedure mix by strategically introducing select specialties that will complement existing facilities. In many cases, we keep certain facilities as single-specialty where it suits an individual facility or market demand.

Our surgical facilities are generally located in close proximity to physicians' offices. We provide each of our surgical facilities with a full range of financial, marketing and operating services. For example, our regional managed care directors assist the local management team at each of our surgical facilities in developing relationships with managed eare providers and negotiating managed care contracts.

Surgical Facility Ownership Structure

We own and nperate our surgical facilities through partnerships or limited liability companies with physicians, physician groups and healthcare systems. One of our wholly owned subsidiaries typically serves as the general partner or managing member of our surgical facilities. We generally seek to own a majority interest in our surgical facilities, or otherwise have sufficient control over the facilities to be able to consolidate the financial results of operations of the facilities with ours. In some instances, we will acquire ownership in a surgical facility with the prior owners retaining ownership, and, in some eases, we offer new ownership to other physicians or healthcare systems. We hold majority ownership in 74 nf the 104 surgical facilities in which we own an interest. We provide intercompany loans to our surgical facilities, under which we provide day-ledge of assets of the partnership or limited liability company. We also have a management agreement with the majority of our surgical facilities, under which we provide day-to-day management services for a management fee, which is typically equal to a percentage of the revenues of the facility.

Each of the partnerships and limited liability companies through which we own and operate our surgical facilities is governed by a partnership or operating agreement. These partnership and operating agreements typically provide, among other things, for voting rights and limited transfer of ownership. The partnership and operating agreements also provide for the distribution of available cash to the owners. In addition, the agreements typically restrict the physician owners from owning an interest it a competing surgical facility during the period in which the physician owns an interest in our surgical facility and for one year after that period. The partnership and operating agreements for our surgical facilities may provide that the facilities will purchase all of the physicians' ownership if certain adverse regulatory events occur, such as it becoming illegal for the physicians to own an interest in a surgical facility or receive cash distributions from a surgical facility. The purchase price that we would be required to pay for the ownership is based on predetermined formulas, typically cither a multiple of the surgical facility's EBITDA, as defined in our partnership and operating agreements, or the fair market value of the ownership as determined by an independent third-party appraisal. Some of these agreements require us to make a good faith effort to restructure our relationships with the physician investors in a manner that preserves the economic terms of the relationship provisions of a partnership or operating agreement. In some cases, we have the right to require the physician owners to purchase our ownership in the event our management agreement with a surgical facility is terminated.

Surgical Facilities

The following table sets forth information regarding each of our surgicul facilities as of December 31, 2016:

Facility / State	City	Number of Operating Rooms	Number of Treatment Rooms	Surgery Partners Percentage Ownership
Alabama				
Birmingham Surgery Center	Birmingham	5	3	37%
Arkansas	B	-	-	
NovaMed Surgery Center of Jonesboro	Jonesboro	2	1	51%
California	, one source	-		
Specialty Surgical Center of Beverly Hills / Brighton Way	Beverly Hills	6	3	26%
Specialty Surgical Center of Beverly Hills / Wilshire Boulevard	Beverly Hills	4	2	27%
Specialty Surgical Center of Eneino	Encino	4	2	37%
Specialty Surgical Center of Irvine	Irvine	4	1	52%
SpinalCARE Surgicenter	Irvine	0		70%
Mission Hills Pain Treatment Center	Mission Vicjo	0	2	70%
Specially Surgical Center of Thousand Oaks	Westlake Village	4	2	20%
Center for Outpatient Surgery	Whittier	2	2	64%
Colorado	## MILLEL	2	2	0470
United Ambulatory Surgery Center	Colorado Springs	1	0	60%
NovaMed Surgery Center of Denver	Denver	2	0	51%
Animas Surgical Hospital		4	i t	. 66%
	Duranga	4	t 12 Hospital Rooms	. 00%
Minimally Invasive Spine Institute	Lafayette	2	I	41%
Jelaware	-			6,
Delaware Outpatient Center for Surgery	Newark	4	4	49%
florida				
Cape Coral Surgery Center	Cape Coral	5	7	58%
Lee Island Coast Surgery Center	Fort Myers	5	3	43%
Laser and Outpatient Surgery Center	Gainesville	2	1	51%
Jacksonville Beach Surgery Center	Jacksonville	4	1	100%
Riverside Surgical Center	Jacksnnville			80%
Lake Mary Surgery Center	Lake Mary	2	l	63%
Lake Worth Surgical Center	Lake Worth	3	1	87%
Palm Beach Outpatient Surgical Center	Lake Worth	2	L	60%
Tampa Bay Regional Surgery Center	Largo	ı	2	51%
West Bay Surgery Center	Largo	4	4	100%
Park Place Surgery Center	Maitland	2	1	94%
Space Coast Surgery Center	Merriit Island	-	0	100%
The Gables Surgical Center	Miami	2	0	82%
Miami Surgical Center	Miami	6	1	58%
Suncoast Surgery Center	New Port Richey	2	L	25%
The Surgery Center of Ocala	Ocala	4	2	41%
Orange City Surgery Center	Orange City	2	I	51%
Downtown Surgery Center	Orlando	4	i i	53%
Millenia Surgery Center	Orlando	2	4	60%
Sarasota Ambulatory Surgery Center	Sarasota	2	0	68%
Annenia Ambulatory Surgery Center	Tampa	2	4	94%
Westchase Surgery Center	Tampa	4	0	51%
			<i>.</i>	5170


Facility / State	City	Number of Operating Rooms	Number of Treatment Rooms	Surgery Partners Percentage Ownership	
Georgia					
Atlanta Eye Surgery Center	Atlanta	2	1	100%	
Premier Surgery Center	Brunswick	3	0	67%	
Coastal Pain Centers	Brunswick	I Í	0	15% (5)	
The Surgery Center	Calumbus	4	2	63%	
Coastal Pain Centers	Vidalia	1	0	15% (5)	
Hawaii					
Honolulu Spinc Center	Hanatulu	2	0	41%	
dabo					
Mountain View Haspital	Idaho Falls	10	2	68% ⁽²⁾	
			43 hospital		
			raams		
llinois					
NovaMed Eye Surgery Center -Northshore	Chicago	1	1	67%	
Eyes of Illinois Surgery Center	Maryville	1	1	48% (5)	
Center for Reconstructive Surgery	Oak Lawn	4	0	57%	
Valley Ambulatory Surgery Center	St. Charles	7	1	45%	
Indiana					
Surgical Center of New Albany	New Albany	3	1	53%	
NovaMed Eye Surgery Center of New Albany	New Albany	2	1	52%	•
Kansas NovaMed Eye Surgery Center of Overland Park	Overland Park	4	1	51%	
	Wichita	6	5	52%	
Cypress Surgery Center	** 101110	U	2	/-	
Kentueky	Louisville	5	0	70%	
DuPont Surgery Center	Louisvinc	0	v	,0,0	
Louisiana	tt	0	2	51%	
Advanced Pain Institute	Hammond	4	0	51%	
Interventional Pain Management Center	Baton Rouge		8	60% ⁽²⁾	•
Pbysicians Medical Center	Houma	5		0078	
			30 hospital rooms		
Michigan The Cataraet Specialty Surgical Center	Berkley	2	1	51%	
	Portage	4	0	62%	
Surgery Center of Kalamazoo	Totage	•	Ū		
Mississipp!	DeSoto	2	1	% (3)	
DeSoto Surgery Center		4	2	_% ⁽³⁾	
Physicians Outpatient Center	Oxford	-+	L		
Missouri	D. II. /	1	٥	62%	
St. Louis Women's Surgery Center	Ballwin	3	0	12% ⁽¹⁾	
Orthopedic Ambulatory Surgery Center of Chesterfield	Chesterfield	4			
Timberlake Surgery Center	Chesterfield	4	1	62%	
NavaMed Eye Surgery Center of North Caunty	Florissant	1	0	: 100%	
Central Missouri Medical Park Surgical Center	Jefferson City	4	1	40%	
Blue Ridge Surgical Center	Kansas City	2	1	51%	
St. Peters Ambulatory Surgery Center	St. Peters	2	O	54%	
St. Lowis Spine and Orthapedic Surgery Center	Town and Country	3 ·	L	\$6%	
NovaMed Surgery Center of Warrensburg	Warrensburg	2	1	51%	
Montana	. –				
Great Falls Clinic Medical Center	Great Falls	3	1	50% (2)	

5

.

Focility / State	City	Number of Operating Rooms	Number of Treatment Rooms	Surgery Partners Percentnge Ownership
			19 hospital	
			rooms	
Great Falls Clinic Surgery Center	Great Falls	3	2	93%
Nebraska				and the second
Surgery Center of Fremont	Fremont	1	1	51%
New Hampshire				
New Hampshire Eyc SurgiCenter	Bedford	1	0	84%
Nashuo Eye Surgery Center	Nashua	2	0	51%
North Carolina				
Orthopzedic Surgery Center of Asheville	Asheville	3	0	54%
Wilmington SurgCarc	Wilmington	7	3	72%
North Dakota				
Grand Forks Surgery Center	Grand Forks	1	0	51%
Ohio				
Surgery Center of Sandusky	Sandusky	1	1	60%
Valley Surgery Center	Steubenville	3	1	35%
Pennsylvonio				
The Center for Specialized Surgery	Bethlehem	2	. 2	64%
Village SurgiCenter of Erie	Erie	5	1	70%
Crozer Keystone Surgery Center at Haverford	Haverford	5	1	·% (1)(4
Physicians Surgical Center	Lebanon	3	1	76%
Rhode Island				
East Greenwich Endoscopy Center	East Greenwich	0	4	45%
East Bay Endoscopy Center	Portsmouth	0	ı	75%
Bayside Endoscopy Center	Providence	0	6	75%
Ocean State Endoscopy Center	Providence	0	3	54%
Tennessee		-		
Renaissance Surgery Center	Bristol	2	1	49%
NovaMed Surgery Center of Chattanooga	Chattanooga	1	ł	52%
The Surgery Center of Cleveland	Cleveland	2	I	62%
Cool Springs Surgery Center	Franklin	5	2	36% (1)
Gennantown Surgery Center	Germantown	6	1	% (3)
Physicians Surgery Center	Jackson	4	I	20% (1)
East Memphis Surgery Center	Memphis	6	2	<u> </u>
UroCenter	Memphis	3	0	—% ⁽³⁾
Texas	in compress	-		
Medical Center Endoscopy	Houston	0	7	51%
Lubbock Heart and Surgical Hospital	Lubbock	10	7	60% ⁽²⁾
LUOXXK MEAN AND SUBJER HOSPHAR			74 hospital rooms	
American Surgery Center of South Texas	San Antonio	2	1	45%
Texarkana Surgery Center	Texarkana	4	3	58%
The Cataract Center of East Texas	Tyler	2	0	60%
Washington				
Bellingham Ambulatory Surgery Center	Bellingham	3	0	79%
Microsurgical Spine Center	Puyailup	1	i	60%
Wiscoasin				
NovaMed Surgery Center of Madison	Madison	2	0	51%

We do not consolidate this surgical facility for financial reporting purposes.
 This surgical facility is licensed as a hospital.



- (3) We manage this surgical facility, but do not have ownership in the facility.
- (4) We hold a 48% non-consolidating ownership interest in a management service company that provides various management services to this surgical facility. We also have a management services agreement with the management service company.
- (5) This facility is a variable interest entity and is consolidated for financial reporting purposes.

Strategic Relatianships

When attractive opportunities arise, we may develop, acquire or operate surgical facilities through strategic relationships with healthcare systems, payors and other healthcare providers. We believe that forming a relationship with a healthcare system can enhance our ability to attract physicians and access managed care contracts far our surgical facilities in that market.

The strategic relationships through which we own and operate surgical facilities are governed by partnership and operating agreements that are generally comparable to the partnership and negrating agreements of the other surgical facilities in which we own an interest. The primary difference between the structure of these strategic relationships and the other surgical facilities in which we hold ownership is that, in these strategic relationships, a healthcare system holds ownership in the surgical facility, in addition to physician investors. For a general description of the terms of our partnership and operating agreements, see "-Operations-Surgical Facility Services Segment-Surgical Facility Ownership Structure." In each of these strategic relationships, we also have entered into a management agreement under which we provide day-to-day management services for a management fee equal to a percentage of the revenues of the surgical facility. The terms of those management agreements are comparable to the terms of our management agreements with other surgical facilities in which we own an interest.

As nf December 31, 2016, we have relationships with eight healthcare systems relating to 12 ASC's. These healthcare systems include:

- Baptist Memorial Health Services, Inc. ("Baptist Memorial"), for which we manage five surgical facilities in Memphis, Tennessee and surrounding areas;
- Crozer-Keystone Health Systems, for which we manage and operate a surgical facility in Havertowa, Pennsylvania;
- Lee Health Ventures, with which we own and operate a surgical facility in Ft. Myers, Florida;
- · Munroe Regional Health Systems, with which we own and operate a surgical facility in Ocala, Florida;
- · Trinity Health System, with which we own and operate a surgical facility in Steubenville, Ohio;
- UCLA Health, with which we own and operate a surgical facility in Encino, California;
- · Vanderbilt Health Services, Inc., with which we own and operate a surgical facility in Franklin, Tennessee; and
- Wellmont Health Systems, with which we own and operate a surgical facility in Bristol, Tennessee.

We manage five surgical facilities owned by Baptist Memorial under management agreements with Baptist Memarial in exchange for a management fee based an a percentage of the revenues of these surgical facilities. The management agreements terminate in 2019 and may be terminated earlier by either party for material breach after nutiee and an opportunity to cure.

Ancillary Services Segment

Our portfolio of outpatient surgical facilities is complemented by our suite of ancillary services, which support our physicians in providing high quality and cost-efficient patient care. Rather than contracting with third-party providers, we own ancillary businesses including a diagnostic laboratory, multi-specialty physician practices, urgent care facilities, anesthesia services and specialty pharmacy services. Our Company, physicians and patients benefit from these services through improved clinical efficiency and scheduling, and from incremental revenue and profitability associated with retaining these fees.

- Diagnostic Loboratory: We offer physicians toxicology testing services through aur diagnostic laboratory, Logan Laboratories ("Logan Labs"), a wholly-owned subsidiary of the Company based in Tampa, Florida. Advanced toxicolagy screening provides physicians with the ability to identify when u patient is taking too much of a prescribed substance, when a patient is non-compliant with a prescribed substance or when o patient is taking unprescribed ur illicit substances. Logan Labs provides quantitative confirmation testing of all drugs requested within 24 hours of receipt of a specimen, and results are available the following business day. Certified clinical chemists provide detailed laboratory reports that summarize and identify inconsisteacies relating to test results and a patient's prescribed medications. Testing also ensures that regular toxicology screenings are appropriately interpreted. We intend to broaden our diagnostic laboratory offerings in support of the needs af our physicians across our existing specialties and new service lines.
- Multi-Speciolty Physician Practices: We employ two mndels in connection with our network of physician practices. In the state of Flurida, where the law does not preclude a business corporation from employing physicians, we own and operate Tampa Pain Relief Center, Iae., a wholly-owned subsidiary with several locations throughout Flurida. In states other than Florida, we operate physician practices pursuant to long-term management service agreements with separate professional corporations that are wholly-owned by physicians. We derive revenues from these practice operations through management fees and expense reimbursement as set forth in the management services agreements. As of December 31, 2016, we awned or operated 56 physician practices with facilities in nine states. In total, through our physician practices, we employed over 100 physicians who focus on a number of specialities. We also provide our physician practices with relief from scheduling, billing and collections, staffing, regulatory compliance and other administrative and operational activities to allow them ta focus an patient care.
- Urgent Core Facilities: Our urgent care facilities primarily treat injuries or illnesses requiring immediate care, but not serious enough to require an emergency room visit.
 Urgent care centers have become an increasingly viable alternative for patients us wait times for both primary care and emergency care providers continue to rise. Our urgent care facilities fill an access gap by providing wolk-in care, especially during evening and weekend hours. In addition to the convenience they provide patients, our

urgent care facilities also offer one of the lowest cost settings for both patients and payors. As the demands on primary care providers increase and insurance coverage expands, the argent care industry is expected to continue growing. As of December 31, 2016, we owned and operated seven argent care facilities in proximity to our surgical hospitals. Our urgent care facilities provide support and additional access points to our surgical hospitals.

 Specialty Pharmacy Services: Our specialty pharmacy service line supports our physicians and provides expansion opportunities across multiple specialties within our delivery system, including GI, general surgery, ophthalmology, nrthopedic and pain management specialties. Our specialty pharmacy service line allows us to maintain control of quality and compliance with treatment programs. To ensure a high standard of care and appropriately expand these offerings, we have hired experienced pharmacists to supervise operations of our specialty pharmacy service offerings, which include compounding to meet the unique needs of our patients and distribution of these complex medications. Our specialty pharmacy service line affords us the ability in expand services across new specialities, such as infusion therapy and sterile prinducts and support future growth into new service lines.

Optical Services Segment

We offer group discounts and pricing structures for optical and medical products to independent eye care professionals through our wholly-owned subsidiary. The Alliance Product Purchasing Organization ("The Alliance").

Our wholly-owned optometric practice, Family Vision Care, provides full spectrum vision eare to patients, including eye exams and vision testing, and offers an extensive collection of prescription eye wear. We provide operations oversight through ongoing management, finance, product and marketing support. We share in the primary goal of ensuring the highest level of patient care while maintaining costs and growing practice revenue and income.

Our wholly-owned subsidiary, Optical Synergies, was founded in 1995 as a buying group for independent optical laboratories whose common goal is to bring quality eye wear and related services to the ophthalmic industry. Member laboratories are provided with a forum for the exchange of information and ideas; this is accomplished through supplier sponsored sales promotions, networking opportunities within the group, and an annual educational conference. With the combined purchasing power of the group, members receive cost savings from Optical Synergies suppliers, thus increasing their competitiveness in the marketplace.

With locations in Indianola, IA and Chicago, IL, our wholly-owned, full-service wholesale optical laboratories, Midwest Labs, have served eye care professionals for over 35 years. Our extensive lens inventory allows us to process all major lens products, whether digitally or traditionally processed, with quick turnaround. To ensure the highest quality of finished products, we continue to invest in the latest equipment and technology.

Acquisitions and Developments

In the last five years we completed acquisitions of NavaMed, Inc. and Symbion, both of which materially expanded our network of existing facilities and ancillary services.

We continuously evaluate opportunities to expand our presence in the surgical facility market by making strategic acquisitions of existing surgical facilities and by developing new surgical facilities in conperation with local physician partners and, when appropriate, with healthcare systems and other strategic partners. We have the flexibility to structure our partnerships as two-way arrangements where either we are a majority owner partnered with physicians or we are a minority owner with buy-up rights. These buy-up rights give us the option to own a controlling interest at some point in the future. Alternatively, we may choose to pursue a three-way arrangement with physicians and a healthcare system.

Acquisition Program. We employ a dedicated acquisition team with experience in healthcare services. Our team seeks to acquire surgical facilities that meet our criteria, including prominence and quality of physician partners, specialty mix, opportunities for growth, level of competition in the local market, level of managed care penetration and our ability to access managed care organization contracts. Our team utilizes its extensive industry contacts, as well as referrals from current physician partners and other sources, to identify, contact and develop potential acquisition candidates.

We believe there are numerous acquisition opportunities that would pass our general screening criteria. We carefully evaluate each of our acquisition opportunities through an extensive due diligence process to determine which facilities have the greatest potential for growth and profitability improvements under our operating structure. In many cases, the acquisition team identifies specific opportunities to enhance a facility's productivity post-acquisition. For example, we may renovate or construct additional operating or treatment rooms in existing facilities to meet anticipated demand for procedures based on an analysis of local market characteristics. Our team may also identify opportunities to attract additional physicians to increase the acquired facility's revenues and profitability.

Development Program. We develop surgical facilities in markets in which we identify substantial interest by physiciaus and payors. We have experience in developing both single and multi-specialty surgical facilities. When we develop a new surgical facility, we generally provide all of the services necessary to complete the project. We offer in-house capabilities for structuring partnerships and financing facilities and work with architects and construction firms in the design and development of surgical facilities. Before and during the development phase of a new surgical facility, we analyze the competitive environment in the local market, review market data to identify appropriate services to provide, prepare and analyze financial forecasts, evaluate regulatory and licensing issues and assist in designing the surgical facility and identifying appropriate equipment to purchase or lease. After the surgical facility is developed, we generally provide startup operational support, including information systems, equipment procurement and financing.

Information Systems and Controls

Each of our surgical facilities uses a financial reporting system that provides information to our corporate office to track financial performance on a timely basis. In addition, each of our surgical facilities uses an operating system to manage its business that provides critical support in areas such as scheduling, billing and collection, accounts receivable management, purchasing and other essential operational functions.



We have implemented systems to support all of our surgical facilities and to enable us to more easily access information about our surgical facilities on a timely basis.

The American Recovery and Reinvestment Act of 2009 (the "ARRA") provides for Medicare and Medicaid incentive payments for eligible hospitals and professionals that implement and achieve meaningful use of certified Electronic Health Records ("EHR") technology. Our surgical hospitals have implemented systems to comply with the EHR meaningful use requirements of the Health Information Technology for Economic and Clinical Health Act (the "HITECH Act") in time to qualify for the maximum available incentive payments. Compliance with the meaningful use requirements has and will continue to result in significant costs including business process changes, professional services focused on successfully designing and implementing EHR solutions along with costs associated with the hardware and software components of the project.

We calculate net revenues through a combination of manual and system generoted processes. Our operating systems include insurance modules that allow us to establish profiles of insurance plans and their respective payment rates. The systems then match the charges with the insurance plan rates and compute o contractual odjustment estimate for each patient account. We then manually review the reasonableness of the systems' contractual adjustment estimate using the insurance profiles. This estimate is adjusted, if needed, when the insurance payment is received and posted to the account. Net revenues are computed and reported by the systems as a result of this activity.

It is our policy to collect co-payments and deductibles prior to providing services. It is also our policy to verify a patient's insurance 72 hours prior to the patient's procedure. Because our services are primarily non-emergency, our surgical facilities have the ability to control these processes. We do not track exceptions to these policies, but we believe that they occur infrequently and involve insignificant amounts. When exceptions do occur, we require patients whose insurance coverage is not verified to assume full responsibility for the fees prior to services being rendered, and we seek prompt payment of co-payments and deductibles and verification of insurance following the procedure.

Claims are submitted electronically if the payor accepts electranic claims. We use clearinghouses for electronic claims, which then forward the claims in the respective payors. Payorents are manually input to the respective patient accounts.

We have developed proprietary measurement tools to track key operating statistics at each of our surgical faeilities by integrating data from our local operating systems and our financial reporting systems. Management uses these tools to measure operating results against target thresholds and to identify, monitor and ndjust areas such as specialty mix, staffing, operating costs, employee expenses and accounts receivable management. Our corporate and facility-level management teams are compensated in part using performance-based incentives focused on revenue growth and improving operating income.

Marketing

We primarily direct our sales and marketing efforts at physicians who would utilize our surgical facilities. Marketing activities directed at physicians and other healthcare providers are coordinated locally by the individual surgical facility and are supplemented by dedicated corporate personnel. These activities generally emphasize the benefits offered by our surgical facilities compared to other facilities in the market, such as the proximity of our surgical facilities to physicians' offices, the ability to schedule consecutive cases without preemption by inpatient or emergency procedures, the efficient tumaround time between cases, our advanced surgical equipment and our simplified administrative procedures. Although the facility administrator is the primary point of contact, physicians who utilize our surgical facilities are important sources of recommendations to other physicians regarding the benefits of using our surgical facilities. Recruiting teams develop a target list of physicians, and we continually review our progress in successfully recruiting additional local physicians.

We also market our surgical facilities directly to payors, such as health maintenance organizations ("HMOs"), preferred provider organizatians ("PPOs"), and other managed care organizations and employers. Payor marketing activities conducted by our corporate office management and facility administrators emphasize the high quality of care, cost advantages and convenience of our surgical facilities, and are focused on making cach surgical facility an approved provider under local managed care plans.

Competition

In each market in which we operate a surgical facility, we compete with hospitals and operators of other surgical facilities to attract physicians and patients. We believe that the competitive factors that affact our surgical facilities' ability to compete for physicians are convenience of location of the surgical facilities, access to capital and porticipation in managed care programs. In addition, we believe the national prominence, scale and reputation of our company are instrumental in attraeting physicians. We believe that our surgical facilities attract patients based upon our quality of care, the specialues and reputations of the physicians who operate in our surgical facilities, participation in managed care programs, ease of access and convenient scheduling and registration procedures.

In developing or nequiring existing surgical facilities, we compete with other public and private surgical facility and hospital companies. Several large national companies own and/or manage surgical facilities, in some cases in connection with other lines of business with which we do not compete, including HCA Holdings, Inc., Surgical Care Affiliates, Inc., Envision Healthcure Corporation and Tenet Healthcure Corporation. We also face competition from local hospitals, physicians and other providers who may compete with us in the ownership and operation of surgical facilities, as well as the trend of physicians choosing to perform procedures in an office-based setting rather than in a surgical facility.

Seasonality

Our net revenue fluctuates based on the number of business days in each calendar quarter, because the majority of services provided by physicians in our surgical facilities consist of scheduled procedures and office visits that occur during business hours. Revenue in the fourth quarter could also be impacted by an increased utilization of services due to annual deductibles which are not usually met until later in the year and also as patients utilize their healthcare benefits before they expire at year-end.

Employees

At December 31, 2016, we had approximately 6,000 employees, including approximately 4,000 full-time employees. None of our employees are represented by a collective bargaioing agreement. We believe that we have a good relationship with our employees.

Environmental

We are subject to various federal, state and local laws and regulations relating to the protection of the environment and human health and safety, including those governing the management and disposal of hazardous substances and wastes, the cleanup of contaminated sites and the maintenance of a safe workplace. Our operations include the use, generation and disposal of hazardous materials. We may, in the future, incur liability under environmental statutes and regulations with respect to contamination of sites we own or operate (including contamination caused by prior owners or operators of such sites, adjoining properties or other persons) and the off-site disposal of hazardous substances. We believe that we have been and are in substantial compliance with the terms of all applicable environmental laws and regulations and that we have no liabilities under environmental requirements that we would expect to have a material adverse effect on nur husiness, results of operations or financial condition (including our capital expenditures, camings and competitive position).

Insurance

We maintain liability insurance in amounts that we believe are appropriate for our operations. Currently, we maintain professional liability insurance that provides coverage on a claims-made basis of \$1.0 million per occurrence with a retention of \$100,000 per occurrence and \$3.0 million in annual aggregate coverage per surgical facility, including the facility and employed staff. We maintain general liability insurance that provides coverage on an occurrence basis of \$1.0 million per occurrence with a retention of \$25,000 per occurrence and \$3.0 million in annual aggregate coverage per surgical facility. We also maintain business interruption insurance and property dunage insurance. Coverage under certain of these policies is contingent upon the policy being in effect when a claim is made regardless of when the events which caused the claim occurred. The cost and availability of such coverage has varied widely in recent years.

In addition, physicians who pravide professional services in our surgical facilities are required to maintain separate malpractice coverage with similar minimum coverage limits. While we believe that our insurance policies are adequate in amount and coverage for our anticipated operations, we cannot assure you that the insurance coverage is sufficient to cover all future claims or will continue to be available in adequate amounts or at a reasonable cost.

Sources af Revenue - Surgical Facilities

Revenue from our surgical facilities is obtained from facility fees related to healthcare services performed in our surgical facilities and is included in our patient service revenues, which accounted for 98.2%, 98.0%, and 96.2% of our total revenue for the years ended December 31, 2016, 2015 and 2014, respectively. More detailed financial information about our surgical facilities segment can be found in Item 8. "Financial Statements and Supplementary Data" included elsewhere in this report.

The fee charged for surgical services varies depending on the type of service provided, but usually includes all charges for usage of an operating room, a recovery room, special equipment, supplies, nursing staff and medications. Our fees do not typically include professional fees charged by the patient's surgeon, anesthesiologist or other attending physician, which are billed directly by such physicians to the patient or third-party payor. We recognize our facility fees on the date of service, net of estimated contractual adjustments and discounts for third-party payors, including Medicare and Medicard. Any changes in estimated contractual adjustments and discounts are recorded in the perind of ehange.

We are dependent upon private and government third-party sources of payment for the surgical services we provide. The amounts that our surgical facilities receive in payment for their services may be adversely affected by market and cost factors as well as other factors over which we have no control, including Medicare, Medicaid and state regulations as well as cost containment and utilization decisions and reduced reimbursement schedules of third-party payors. Approximately 40%, 38% and 35% of nur patient service revenues were from government sources, mostly Medicare, for the years ended December 31, 2016, 2015 and 2014, respectively.

The following table sets forth the percentage of our total patient service revenues for our consolidated surgical facilities by type of payor for the periods indicated:

	Year	Year Ended December 31,			
	2016	2015	2014		
Private Insurance	51%	55%	52%		
Government	40%	38%	35%		
·Self-pay	2%	2%	3%		
Other	7%	5%	10%		
Total patient service revenues	100%	100%	100%		

We receive reimbursement from Medicare for surgical services based on three different payment systems depending on the site of service: outpatient hospital surgical services, hospital inpatient surgical services and outpatient surgical services provided in our ASCs.

Medicare Reimbursement - Hospital Outpatient Departments

Surgical services that are provided in hospital outpatient departments ("HOPDs") are generally reinbursed by Medicarc on the Outpatient Prospective Payment System (the "OPPS"). The OPPS is a system established by the Secretary of the Department of Health and Human Services ("HHS") that determines payment amounts prospectively for various categories of medical services performed in HOPDs. On November 14,

2016, CMS published its OPPS final rule for CY 2017. Among other things, the final rule provides for a payment rate increase of 1.65%. The rate increase is based on a hospital market basket increase of 2.7%, which is reduced by a multi-factor productivity adjustment of 0.3% and an additional 0.75% reduction required by the Patient Protection and Affordable Care Act (the "Affordable Care Act") and the Health Care and Education Reconciliation Act of 2010 (together with the Affordable Care Act, the "Healthcare Reform Acts"). Haspitals that do not meet the reporting requirements of the Medicare Hospital Outpatient Quality Reporting Program will be subject to an additional 2.0% payment rate decrease

Beginning in CY 2017, CMS is also implementing Section 603 of the Bipartisan Budget Act of 2015. Under this section, certain off-campus HOPDs that began billing under the OPPS (or underwent certain changes) on or after November 2, 2015 will no longer be paid for most services under the OPPS. Instead, beginning January 1, 2017, these facilities will be paid under the Medicare Physician Fee Schedule ("MPFS"), which will typically result in lower reimbursements. Services provided in a dedicated emergency department will continue to be paid under the OPPS. We do not expect this change to impact reimbursement to any of our HOPDs, but we cannot assure you that our HOPDs will not be impacted in the future.

Medicare Reimbursement - ASCs

Payments under the Medicare program to ASCs are also made based on the OPPS. However, the payment received from the Medicare program by an ASC is a percentage of the payment to HOPDs. Reimbursement rates for ASCs are updated annually based on changes in the consumer price index offset by multifactor productivity adjustments. In 2016, ASC reimbursement rates increased by 0.3% and, based on the OPPS Final Rule, will increase by an additional 1.9% for 2017. CMS has established the Ambulatory Surgical Center Quality Reporting ("ASCQR") Program as a pay-for-reporting, quality data program. Our ASCs that participate in the ASCQR Program receive the full annual update to the ASC payment rate. Those ASCs that do not successfully report quality data under the ASCQR Program may receive a payment reduction.

Medicare Reimbursement - Hospital Inpatient Services

Five of our surgical facilities are licensed as hospitals. Most inpatient services provided by hospitals are reimbursed by Medicare under the inpatient prospective payment system ("IPPS"). Under the IPPS, a hospital receives a fixed amount for inpatient hospital services based on each patient's final assigned Medicare-severity diagnosis related group ("MS-DRG"). Each MS-DRG is assigned a payment rate that is prospectively set using national average resources used per case for treating a patient with a particular diagnosis. This MS-DRG assignment also affects the prospectively determined capital rate paid with each MS-DRG. MS-DRG and capital payments are adjusted by a predetermined geographic adjustment factor assigned to the geographic area in which the hospital is located. The index used to adjust the MS-DRG rates, known as the "hospital market basket index," gives consideration to the inflation experienced by hospitals in purchasing goods and services.

On August 22, 2016, CMS published the IPPS final rule for federal fiscal year ("FFY") 2017, which began on October 1, 2016. Under the FFY 2017 final rule, rates for inpatient stays in hospitals paid under the IPPS that successfully report certain quality data under the Hospital Inpatient Quality Reporting ("IQR") Program and demonstrate meaningful use of certified electronic health record technology will be increased by 0.95%. Those hospitals that do not successfully report quality data under the IQR Program may receive a payment rate increase of only 0.275%. In addition to the IQR Program, hospitals will be subject to payment adjustments under the Value Based Purchasing Program, Readmissions Reduction Program and Hospital Acquired Conditions Reduction Programs that have been implemented by HHS.

Annual Cost Reports

Hospitals participating in the Medicare and some Medicaid programs, whether paid on a reasonable cost basis or under a prospective payment system, are required to meet certain fianneial reporting requirements. Federal and, where applicable, state regulations require submission of annual cost reports identifying medical costs and expenses associated with the services provided by each hospital to Medicare beneficiaries and Medicaid recipients. Annual cost reports required under the Medicare and some Medicaid programs are subject to routine governmental audits. These audits may result in adjustments to the amounts ultimately determined to be payable to us under these reimbursement programs. Finalization of these audits often takes several years. Providers may appeal any final determination made in connection with an audit.

Sources of Revenue - Ancillary and Optical Services

Our ancillary services segment derives revenue from the provision of physician services and laboratory services. The fees charged for ancillary and optical services depend on the type of service provided, the lneation in which the service is provider and the provider of the service. Ancillary and optical services fees are received from both private and government third-party sources of payment. The amounts that we receive in payment for the provision of ancillary and optical services may be adversely affected by market and cost factors as well as other factors over which we have no control, including Medicare, Medicaid and state regulations as well as cost containment and utilization decisioos and reduced reimbursement schedules of third-party payors. More detailed financial information about our ancillary and optical services segments can be found in Item 8. "Financial Statements and Supplementary Data" included elsewhere in this report.

Our ancillary services revenue primarily consists of fee for service revenue that is derived principally from the provision of physician and laboratory services to patients of our surgical facilities. Medicare pays for physician services based upon the MPFS. Payment rates under the MPFS are determined based on (i) relative value units for the services provided, (ii) a geographic adjustment factor and (iii) a conversion factor. Payment rates under the MPFS are updated annually by HHS. The primary element in each year's update calculation is the Medicare Economic Index ("MEI"), which is a measure of the inflation of the cost of operating a physician practice. The update is then adjusted in conformity with the Medicare Access and CHIP Reauthorizatian Act of 2015 ("MACRA"), which was enacted in April 2015. MACRA established a fixed 0.5% annual adjustment through calendar year 2018. Beginning in 2019, Medicare compensation to physician safe performance score based on measures of quality, resource use, meaningful use of electronic health records, and clinical practice improvement activities. A threshold performance score will be set annually by CMS at the mean or median of alt composite scores for a prior annual performance period. Performance exceeding the threshold will result in a positive adjustment, performance below

the threshold will result in a negative adjustment, and performance at the threshold will result in no adjustment. Physicians who participate in certain alternative payment models, such as accountable care organizations, will be guaranteed a positive payment adjustment under MACRA. The effect of the payment methodology changes under MACRA on our physician practices cannot be predicted.

Certain of our laboratory ancillary services are reimbursed by Medicare uoder the Medicare Clinical Laboratory Fee Schedule ("CLFS"). Under a June 23, 2016 final rule that implements the Protecting Access to Medicare Act of 2014 ("PAMA"), as of January 1, 2018 the CLFS payment methodology will be adjusted so that payment amounts for laboratory tests on the CLFS will be determined by calculating a weighted median of private payor rates using reported private payor rates and associated volume (number of tests). For tests that were paid on the CLFS prior to the implementation af PAMA, any reduction in payment amount will be phased in over the first 6 years of payment under the new system.

Private Third-Party Payors

Most third-party payors reimburse us for surgical and ancillary services pursuant to a written contract. These contracts generally require that we offer discounts from our established charges. Some of our payments come from third-party payors with which we do not have written contracts. In those situations, commonly known as "out-of-network" services, we generally charge the patients the same co-payment or other patient responsibility amounts that we would have charged had we had a contract with the third-party payor. We also submit a claim for the services to the third-party payor along with full disclosure that we have charged the patient an in-network patient responsibility amount.

Governmental Regulation

General

The healthcare industry is highly regulated, and we cannot provide any assurance that the regulatory environment in which we operate will not significantly change in the future or that we will be able to successfully address any such changes.

Every state imposes licensing requirements on individual physicians and healthcare facilities. In addition, federal and state laws regulate HMOs and other managed care organizations. Many states require regulatory approval, including licensure and accreditation, and io some cases, certificates of need, before establishing certain types of healthcare facilities, including surgical hospitals and ASCs, offering certain services, including the services we offer, or making expenditures in excess of certain amounts for healthcare equipment, facilities or programs. Our ability to operate profitably will depend in part upon our surgical facilities obtaining and maintaining all necessary licenses, accreditation, certificates af need and other approvals and operating in compliance with applicable healthcare regulations. Failure to do sa could have a material adverse effect on our business.

Our surgical facilities are subject to federal, state and local laws dealing with issues such as occupational safety, employment, medical leave, insurance regulations, civil rights, discrimination, building codes and medical waste and other environmental issues. Federal, state and local governments are expanding the regulatory requirements on businesses like nurs. The imposition of these regulatory requirements may have the effect of increasing operating costs and reducing the profitability of our operations.

We believe that hospital, outpatient surgery, physician, laboratory and other diagnostic and healthcare services will continue to he subject to intense regulation at the federal and state levels. We are unable to predict what additional government regulations, if any, affecting our business may be enacted in the future or how existing nr future laws and regulations might be interpreted. If we, or any of our surgical facilities, fail to comply with applicable laws, it might have a material adverse effect on our business.

Certificates of Need and Licensure

Capital expenditures for the construction of new healthcare facilities, the addition of beds or new healthcare services or the acquisition of existing healthcare facilities may be reviewable by state regulators under statutory schemes that are sometimes referred ta as certificate of need laws. States with certificate a f need laws place limits on the construction and acquisition of healthcare facilities and the expansion of existing facilities and services. In these states, approvals, generally knnwn as certificates of need, are required for capital expenditures exceeding certain preset monetary thresholds for the development, acquisition and/or expansion of certain facilities or services, including surgical facilities. We have a concentration of surgical facilities in certificate of need states as we believe the regulations present a competitive advantage to existing operators.

Our healthcare facilities also are subject to state licensing requirements for medical providers. Our ASC facilities have licenses to operate in the states in which they operate and must meet all applicable requirements for ASCs. In addition, even though our surgical facilities that are licensed as hospitals primarily provide surgical services, they must meet all applicable requirements far general hospital licensure. To assure continued compliance with these regulations, governmental and other authorities periodically inspect our surgical facilities. The failure to comply with these regulations could result in the suspension or revacation of a faeility's license. In addition, based on the specific aperations of our surgical facilities, some of these facilities maintain a pharmacy license, a controlled substance registration, a clinical laboratary certification waiver, and environmental protection permits for biohazards and/or radiaactive muterials, as required by applicable law.

Healthcare Reform

The Affordable Care Act has been subject to a number of challenges to its constitutionality. On June 28, 2012, the United States Supreme Court upheld challenges to the constitutianality of the "individual unandate" provision, which generally requires all individuals to purchase healthcare insurance or pay a penalty, but struck down as unconstitutional the provision that would have allowed the federal government to revnke all federal Medicaid funding to any state that did not expand its Medicaid program. As a result, many states have refused to extend Medicaid eligibility to more individuals as envisioned by the law.

On June 25, 2015, the United States Supreme Court upheld the legality of premium subsidies made available by the federal government to individuals residing in the 36 states that have federally-run health insurance exchanges. The subsidies are provided to low-income individuals to assist with the cost of purchasing health insurance through federally-run health insurance exchanges. Other legal challenges to the Affordable Care Act are pending.

Initiatives to repeal the Affordable Care Act, in whole or in part, to delay elements of implementation or funding, and to offer amendments or supplements to modify its provisions have been persistent and may increase as a result of the 2016 election. The ultimate outcomes of legislative attempts to repeal or amend the Affordable Care Act and legal challenges to the Affordable Care Act are unknown. Results of recent Congressional elections and the change of Presidential administrations beginning in 2017 could create a political environment in which substantial portions of the Affordable Care Act are repealed or revised. Specifically, President Donald Trump's 100 Day Action Plan calls for full repeal of the Affordable Care Act and its replacement with health suvings accounts, cross-states sales of health insurance, and modifications to state-managed Medicaid programs. Nevertheless, prospects for rapid enactment of radical change in the health care regulatory landscape are not clear, and President Trump has indicated that certain provisions of the Affordable Care Act, such as provisions restaining the ability of insurers to deny or limit coverage based on pre-existing conditions or mandating that parents have the ability to extend insurance coverage to their children until they turn 26, should be preserved. On March 6, 2017, Republican leadership in the House of Representatives introduced legislation that would repeal substantial portions of the Affordable Care Act, including the individual mandate. The legislation would eliminate health care exchanges and would replace meanstested funding to a per-explit cap basis by 2020. It remains unclear what portions of the Affordable Care Act may replacement nr alternative programs may he created by any future legislation. Any such future repeal or replacement may have significant impact on the reimbursement for healthcare services generally, and may create reimbursement for services competing with the services offered by the Company. Accordingly, there can be no assurance

Moreover, other legislative changes have also been proposed and adopted since the Affordable Care Act was enacted. On August 2, 2011, the Budget Cnatrol Act of 2011, among other things, ereated measures for spending reductions by Congress. A Joint Select Committee on Deficit Reduction, tasked with recommending a targeted deficit reduction of at least \$1.2 trillion for the years 2013 through 2021, was unable to reach required goals, thereby triggering the legislation's automatic reduction to several government programs. This included aggregate reductions to Medicare payments to providers of 2% per fiscal year, which went into effect on April 1, 2013 and, due to subsequent legislative amendments, will remain in effect through 2025 unless additional Congressional action is taken. On January 2, 2013, President Obama signed into law the American Taxpayer Relief Act of 2012, which, umong other things, further reduced Medicare payments to several providers, including hospitals, and increased the statute of limitations period for the government to recover overpayments to providers from three to five years. These and other similar new laws may result in additional reductions in Medicare and other health care fundiag, which could have a material adverse effect on our financial operations.

Medicare and Medicaid Private Contractor Audits

CMS has implemented a number of programs that use private contractors that contract with CMS to identify overpayments and underpayments and other potential sources of billing fraud. These coatractors, known as Recovery Audit Contractors ("RACs") and Zone Program Integrity Contractors ("ZPICs") conduct both post-payment and pre-payment eview of claims submitted by Medicare providers. In addition, CMS employs Medicaid Integrity Coatractors ("MICs") to perform post-payment audits of Medicaid claims and identify overpayments. Our facilities and providers continue to receive letters from auditors such as RACs and ZPICs requesting repayment of alleged overpayments for services and incur expenses associated with responding to and appealing these determinations, as well as the costs of repaying any overpayments. Moreover, in recent years, the increase in Medicare payment appeals has created a backlog such that resolving appeals often takes multiple years.

For instance, we recently received the results of a MIC audit that resulted in an overpayment obligation. HMS Federal Solutions, a MIC, completed the audit of one of our surgical hospitals for the period July 1, 2009 through May 31, 2012 and determined as overpayment obligation in the amount of approximately \$4.6 million based on its extrapolation of a statistical sampling of claims, as well as a civil monetary penalty in the amount of \$162,000, for a total amount owed to Idaho's Department of Health and Welfare, Medicaid Program Integrity Unit of approximately \$4.7 million for failure to comply with Medicaid rules by billing for (i) non-covered services, (ii) services provided by non-eligible providers, (iii) services not provided and (iv) unauthorized services. We have appealed the audit and are currently awaiting the result.

Although all other repayments requested to date as a result of RAC, MIC and ZPIC audits have not been material to our Company, we are unable to quantify the aggregate financial impact of these audits on our facilities given the pending appeals and uncertainty about the extent of future audits.

Quality Improvement

The Medicare program presently requires hospitals and ASCs to report performance data on a variety of quality metrics. Facilities that fail to report are penalized with reduced Medicare payments. Additionally, payments to hospitals are adjusted based on the hospital's performance on these quality measures. A substantial portion of hospital payment is at risk depending on its individual performance relative to benchmarks and other hospitals' performance. There is a substantial risk that our Medicare payments could be reduced if our hospitals fail to perform adequately on these measures. Additionally, there is a risk that Medicare payments could be reduced if our facilities-hospitals and ASCs-fail to adequate report data as required by CMS. ASC payments are not yet adjusted based on performance against quality measures, but there is a substantial risk that Coagress may sonn link ASC Medicare payments to actual performance, in addition to reporting.

If the public performance data becomes a primary factor in determining where patients choose to receive care, and if competing hospitals and ASCs have better results than our facilities on those measures, we would expect that our patient volumes could decline.



Medicare and Medicaid Participation

The majority of our revenue is expected to continue to be received from third-party payors, including federal and state prngrams, such as Medicare and Medicaid, and commercial payors. To participate in the Medicare program and receive Medicare payment, our surgical facilities must comply with regulations promulgated by the Department of Health and Human Services ("HHS"). Among other things, these regulations, known as "conditions for coverage" or "conditions of participation," impose numerous requirements on our facilities, their equipment, their personnel and their standards of medical care, as well as compliance with all applicable state and local laws and regulations. On April 26, 2007, CMS issued a policy memorandum that reaffirmed its prior interpretation of its conditions of participation that all hospitals (other than critical access hospitals) participating in the Medicare program are required to provide basic emergency care interventions regardless of whether or not the hospital maintains an emergency department. Our five facilities licensed as hospitals are required to meet this requirement to maintain their participating provider status in the Medicare program. As of December 31, 2016, two nf our hospitals, which do not have an emergency room, maintain a protocol for the transfer of paticipation to be eligible to participate in the various state Medicaid programs. The requirements for certification under Medicare and Medicaid are subject to change and, in order to remain qualified for these programs, we cannot assure you that our surgical facilities will continue to qualify for participation.

The Affordable Care Act and its implementing regulations require a hospital to provide written disclosure of physician ownership interests to the hospital's patients and on the hospital's website and in any advertising, along with annual reports to the government detailing such interests. Additionally, hospitals that do not have 24/7 physician coverage are required to inform patients of this fact and receive signed acknowledgment from the patients of the disclosure. A hospital's provider agreement may be terminated if it fails to provide the required notices. In 2010, CMS issued a "self-referral disclosure protocol" for hospitals and other providers that wish to self-disclose potential violations of the Stark Law to CMS and to attempt to resolve those potential violations and any related overpayment liabilities at levels below the maximum penalues and amounts set forth in the Atfordable Care Act and the self-referral disclosure optocol reflect a move towards increasing government scrutiny of the financial relationships between hospitals and referring physicians and increasing disclosure of potential violations of the Stark Law to the government by hospitals and other healthcare providers. We intend for all of our facilities to meet their disclosure obligations.

Survey and Accreditation

Hospitals and healthcare facilities are subject to periodic inspection by federal, state and local authorities to determine their compliance with applicable regulations and requirements necessary for licensing, certification and accreditation. All of aur hospitals and surgical facilities currently are licensed under appropriate state laws and are qualified to participate in the Medicare and Medicaid programs. Renewal and continuation of certain of these licenses, certifications and accreditations are hased on inspections or other reviews generally conducted in the normal course of business of health facilities. Loss of, or limitations imposed on, licenses or accreditations could reduce a facility's utilization or revenue, or its ability to operate all nr a portion of its facilities.

Utilization Review

Federal law contains numerous provisioos designed to ensure that services rendered by hospitals to Medicare and Medicaid patients meet professionally recognized standards and are medically necessary and that elaims for reimbursement are properly filed. These provisions include a requirement that a sampling of admissions of Medicare and Medicaid patients must be reviewed by quality improvement organizations, which review the appropriateness of Medicare and Medicaid patient admissions and discharges, the quality of care provided, the validity of MS-DRG elassifications and the appropriateness of extraordinary length of stay or cost. Quality improvement organizations may deny payment for services provided or assess fines and also have the authority to recommend to HHS that a provider which is in substantial noncompliance with the standards of the quality improvement organization be excluded from participation in the Medicare program. Utilization review is also a requirement of most non-governmental managed care organizations.

Federal Anti-Kickback Statute and Medicare Fraud and Abuse Laws

The Social Security Act includes provisions addressing false statements, illegal reonuneration and other instances of fraud and abuse in federal health care programs. These provisions include the statute commonly known as the federal Aoti-Kickback statute (the "Anti-Kiekback Statute"). The Anti-Kickback Statute prohibits providers and others from, among other things, soliciting, receiving, offering or paying, directly or indirectly, any remuneration in return for either making a referral for, or ordering or arranging for, or recommending the order of, any item or service covered by a federal healthcare program, including, but not limited to, the Medicare and Medicaid programs. Violations of the Anti-Kickback Statute are criminal offenses punishable by imprisonment and fines of up to \$25,000 for each violation. Civil violations are punishable by fines of up to \$50,000 for each violation, as well as damages of up to three times the total amount of remuneration received from the government for healthcare claims.

Because physician-investors in our surgical facilities are in a position to generate referrals to the facilities, the distribution of available cash in those investors could come under serutiny under the Anti-Kickback Statute. Some courts have held that the Anti-Kickback Statute is violated if one purpose (as opposed to a primary or the sole purpose) of a payment in a privider is to induce referrals. Further, Section 6402(f)(2) of the Affordable Care Act amends the Anti-Kickback Statute by adding a provision to elarify that a person need not have actual knowledge of such section or specific intent to commit a violation of the Anti-Kiekback Statute. Because none of these eases involved a joint venture such as those owning and operating our surgical facilities, it is not clear how a court would apply these holdings to our activities. It is clear, however, that a physician's investment income from a surgical facility may not vary with the number of his or her referrals to the surgical facility, and we believe that we comply with this prohibition.

Under regulations issued by the OIG, certain categories of activities are deemed not to violate the Anti-Kickback Statute (commonly referred to as the safe harbors). According to the preamhle to these safe harbor regulations, the failure of a particular business arrangement to

14

ecomply with the regulations does not determine whether the arrangement violates the Anti-Kickback Statute. The safe harbor regulations do not make conduct illegal, but instead outline standards that, if complied with, protect conduct that might otherwise be deemed in violation of the Anti-Kickback Statute. Failure to meet a safe harbor does not indicate that the arrangement violates the Anti-Kickback Statute. Failure to meet a safe harbor does not indicate that the arrangement violates the Anti-Kickback Statute.

We believe the ownership and operations of our surgery eenters and haspitals do not fit wholly within any of the safe harbars, hut we attempt to structure nur ASCs to fit as closely as possible within the safe harbor designed to protect distributions to physician-investors in ASCs who directly refer patients to the ASC and personally perform the procedures at the center as an extension of their practice (the "ASC Safe Harbor"). The ASC Safe Harbor protects four categories of investors, including ASCs owned by (1) general surgeons, (2) siagle-specialty physicians, (3) multi-specialty physicians and (4) hospital/physician jnint ventures, provided that certain requirements are satisfied. These requirements include the following:

- The ASC must be certified to participate in the Medicare program, and its operating and recovery room space must be dedicated exclusively to the center and not a
 part of a hospital (although such space may be leased from a hospital if such lease meets the requirements of the safe harbor far space rental).
- Each investor must be either (a) a physician who derived at least one-third of his or her medical practice income for the previous fiscal year or 12-month period from
 performing procedures on the list of Medicare-covered procedures for ASCs, (b) a hospital, or (c) a person or entity not in a position to make ar influence referrals
 to the center, nor to provide items or services to the center, nor employed by the center or any investor.
- Unless all physician-investors are members of a single specialty, each physician-investor must perform at least one-third of his or her procedures at the ASC each
 year. This requirement is in addition to the requirement that the physician-investor has derived at least one-third of his or her medical practice income far the past year
 fram performing procedures.
- · Physician-investors must have fully informed their referred patients of the physician's investment.
- The terms on which an investment interest is offered to an investor are not related to the previous or expected volume of referrals, services furnished or the amount
 p[busiaess otherwise generated from that investor to the entity.
- Neither the ASC nor any other investor nor any person acting on their behalf may loan funds to or guarantee a loan for an investor if the investor uses any part of such loan to obtain the investment interest.
- The amount of payment to an investor in return for the investment interest is directly proportional to the amount of the capital investment (including the fair market value of any pre-operational services rendered) of that investor.
- All physician-investors, any hospital-investor and the center agree to treat patients receiving benefits or assistance under a federal healthcare program in a nondiscriminatory manner.
- All ancillary services performed at the ASC far beneficiaries af federal healthcare programs must be directly and integrally related to primary procedures performed at the center and may not be billed separately.
- No hospital-investor may include on its cost report or any claim for payment from a federal healthcare program any costs associated with the ASC.
- The ASC may not use equipment owned by or services provided by a hospital-investor unless such equipment is leased in accordance with a lease that complies with
 the Anti-Kickhack Statute equipment rental sufe harbor and such services are provided in accordance with a contract that complies with the Anti-Kickhack Statute
 personal services and management contract safe harbor.
- . Na hospital-investar may be in a position to make or influence referrals directly or indirectly to any other investor or the center.

We helieve that the ownership and operations of our surgical centers will not satisfy this ASC Safe Harbor for investment interests in ASCs because, among other things, we or one of our subsidiaries will generally be an investor in and provide management services to each ASC. We cannot assure you that the OIG would view our activities favorably even though we strive to achieve eampliance with the remaining elements of this safe harbor.

In addition, although we expect each physician-investor to utilize our ASCs as an extension of his or her practice and ask each physician-investor to certify this practice, we cannot assure you that all physician-investors will derive at least one-third of their medical practice income from performing Medicare-covered ASC procedures, perform one-third of their procedures at the centers or inform their referred patients of their investment interests. Interests in our jnint venture ASCs are purchased at what we believe to be fair market value. Investors who purchase at a later time generally pay mmre for a given percentage interest than founding investors. The result is that while all investors are paid distributions in accordance with their ownership interests, for ASCs where there are later purchases, we cannot meet the safe harbor requirement that return on investment is directly proportional to the amount of capital investment. The OIG has on several occasions reviewed investments relating to ASCs, and in Advisory Opinion No. 07-05, raised concerns that (a) purchases of interests from physicians might yield gains on investment rather than capital infusion to the ASCs. (b) such purchases could be meant to reward or influence the selling physicians' referrals to the ASC or the hospital, and (c) such returns might not be directly proportional to the amount of capital invested. Nonetheless, we believe our fair market value purchase requirements and distribution policies comply with the Anti-Kickhack Statute.

In OIG Advisory Opinion No. 09-09 (July 29, 2009), the OIG concluded that an arrangement involving an ASC joint venture hetween a hospital and physicians involving the combination of their two ASCs into a single, larger center presented minimal risk of fraud or abuse, despite the fact that it did not fit within any applicable Anti-Kickback safe harbors. Additionally, the OIG stated that fair market value should

be determined based only on the tangible assets of each facility since the physician investors are referral sources for the ASC. The OIG stated that a eash flow-based valuation of the business contributed by the physician investors potentially would include the value of the physician investors' referrals over the time that their ASC was in existence prior to the merger with the hospital's ASC. The OIG went on to note that a valuation involving intangible assets would not necessarily result in a violation of the Anti-Kickback Statute, but would require a review of all the facts and circumstances. It is not clear whether the OIG is concerned about using a cash flow-hased valuation in most healthcare transactions involving referral sources, or just transactions, similar to this one, where the parties' contributions would be valued differently for contributing the same assets if only one party's contribution is valued as a going concern based on cash flow. Also, the OIG appears to be focused on historical cash flow rather than a projected, discounted cash flow, which is a commonly used valuation methodology. What is clear is that for the first time, the OIG addressed valuation methodologies, which could lead to increased scrutiny of all transactions involving physicians.

Our hospital investments do not fit wholly within the safe harbor for investments in small entities because more than 40.0% of the investment interests are held by investors who are either in a position to refer to the hospital or who provide services to the hospital and more than 40.0% of the hospital's gross revenue last year were derived from referrals generated by investors. However, we believe we comply with the remaining elements of the safe harbor.

In addition to the physician ownership in our surgical facilities, other financial relationships of ours with potential referral sources could potentially be scrutinized under the Anti-Kickback Statute. We have entered into management agreements to manage the majority of our surgical facilities. Most of these agreements call for our subsidiary to be paid a percentage-based management fee. Although there is a safe harbor for personal services and management contracts (the "Personal Services and Management Safe Harbor"), the Personal Services and Management Safe Harbor requires, among other things, that the amount of the aggregate compensation paid to the manager over the term of the agreements be set in advance. Because our management fees are generally based on a percentage of revenue, our management agreements do not typically meet this requirement. We do, however, believe that our management arrangements satisfy the other requirements of the Personal Services and Management for personal services and management contracts. The OIG has taken the position in several advisory opinions that percentage-based management agreements are not protected by a safe harbor, and consequently, may violate the Anti-Kickback Statute. We have implemented formal compliance programs designed to safeguard against overbilling and believe that our management agreements of the Anti-Kickback Statute. However, we cannot assure you that the OIG would find our compliance programs to be odequate or that oar management agreements would be found to comply with the Anti-Kickback Statute.

Certain of our ASCs have entered into arrangements for professional services, including arrangements for anesthesia services. In a Special Advisory Bulletin issued in April 2003, the OIG focused on "questionable" contractual arrangements where a health care provider in one line of business (the "Owner") expands into a related health care business by contracting with an existing provider of a related item or service (the "Manager/Supplier") to provide the new item or service to the Owner's existing patient population, including federal health care program patients (so called "suspect Contractual Joint Ventures"). The Manager/Supplier nnt nnly manages the new line of business, but may also supply it with inventory, employees, space, billing, and other services. In other words, the Owner contracts out substantially the entire operation of the related line of business to the Manager/Supplier-otherwise a pntential competitor-receiving in return the profits of the business as remuneration for its referrals. Through an Advisory Opinion, the OIG extended this suspect contractual joint ventures between anesthesia groups and physician-owned ASCs cruld result in prohibited renuneration under the federal Anti-Kickhack Statute. We believe our anrangements for anesthesia services are distinguishable from those described in Advisory Opinion 12-06 (May 25, 2012) and are in compliance with the requirements of the federal Anti-Kickback Statute. However, we cannot assure you that regulatory authorities would agree with that position.

We also may guarantee a surgical facility's third-party debt financing and certain lease obligations as part of our obligations under a management agreement. Physician investors are generally act required to enter into similar guarantees. The OIG might take the position that the failure of the physician investors to enter into similar guarantees represents a special benefit to the physicion investors given to induce patient referrals and that such failure constitutes a violation of the Anii-Kickback Statute. We believe that the management fees (and in some cases guarantee fees) are adequate compensation to us for the credit risk associated with the guarantees and that the failure of the physician investors to enter into similar guarantees to enter into similar guarantees and that the failure of the physician investors to enter into similar guarantees and that the failure of the physician investors to enter into similar guarantees and that the failure of the physician investors to enter into similar guarantees and that the failure of the physician investors to enter into similar guarantees and that the failure of the physician investors to enter into similar guarantees does not create a material risk of violating the Anti-Kickback Statute. However, the OIG has not issued any guidance in this regard.

The OIG is authorized to issue advisory opinions regarding the interpretation and applicability of the Anti-Kickback Statute, including whether an activity constitutes grounds for the imposition of civil or criminal sanctions. We have not, however, sought such an opinion regarding any of our arrangements. If it were determined that our activities, or those of our surgical facilities or hospitals, violate the Anti-Kickback Statute, we, our subsidiaries, our officers, our directors and each surgical facility and hospital investor could be subject, individually, to substantial monetary liability, prison sentences and/or exclusion from participation in any healthcare program funded in whole or in part by the U.S. government, including Medicare, Medicaid, TRICARE or state healthcare programs.

Evolving interpretations of current, or the adoption of new, federal or state laws or regulations enuld affect many of our arraagements. Law enforcement authinities, including the OIG, the currts and Congress, are increasing their scrutiny of arrangements between healthcare providers and potential referral sources to ensure that the arrangements are not designed as a mechanism to exchange remuneration for patient care referrals or opportunities. Investigators have also demonstrated a willingness to look behind the formatities of a business transaction to determine the underlying purposes of payments between healthcare providers and potential referral sources.

Federal Physician Self-Referral Law

Congress has enacted the federal physician self-referral law, or Stark Law, that prohibits certain self-referrals for healthcare services. As currently cnacted, the Stark Law prohibits a practitioner, including a physician, dentist or podiatrist, from referring patients to an entity with which the practitioner or a member of his or her immediate family has a "financial relationship" for the provision of certain "designated

health services" that are paid for in whole or in part hy Medicare or Medicaid unless an exception applies. The term "financial relationship" is broadly defined and includes most types of ownership and compensation relationships. The Stark Law also prohibits the entity from seeking payment from Medicare or Medicaid for services that are rendered through a prohibited referral. If an entity is paid for services provided through a prohibited referral, it may be required to refund the payments. Violations of the Stark Law may also result to the imposition of damages equal to three times the amount improperly claimed and civil monetary penalties of up to \$15,000 per prohibited claim and \$100,000 per prohibited encumventian seheme and exclusion from participation in the Medicare and Medicaid programs. For the purposes of the Stark Law, the term "designated health services" is defined to include:

- clinical laboratory services;
- physical therapy services;
- occupational therapy services;
- radinlogy services, including magnetic resonance imaging, computerized axial tomography scan and ultrasound services;
- radiation therapy services and supplies;
- durable medical equipment and supplies;
- · parenteral and enteral nutrients, equipment and supplies;
- prosthetics, orthotics and prosthetic devices and supplies;
- home health services;
- nutpatient prescription drugs; and
- inpatient and outpatient hospital services.

The list of designated health services does not, however, include surgical services that are provided in ASCs. Furthermore, in final Stark Law regulations published by HHS on January 4, 2001, the term "designated health services" was specifically defined to not include services that are reiobursed by Medicare as part of a composite rate, such as services that are provided in ASCs. However, if designated health services are provided by an ASC and separately hilled, referrals to the ASC by a physician-investor would be prohibited by the Stark Law. Because our facilities that are licensed as ASCs do not have independent laboratories and do not provide designated health services apart from surgical services, we do not believe referrals to these facilities by physician-investors are prohibited. If legislation ar regulations are implemented that prohibit physicians from referring patients to surgical facilities in which the physician has a beneficial interest, our business and financial results wauld be materially adversely affected.

Five of our facilities are licensed as hospitals as of December 31, 2016. The Stark Law currently includes the Whole Hospital Exceptioa, which applies to physician ownership of n hospital, provided such ownership is in the whole hospital and the physician is authorized to perform services at the hospital. We believe that physician investments in our facilities licensed as hospitals meet this requirement. However, changes to the Whole Hospital Exception have been the subject of recent regulatory action and legislation. Changes in the Affordable Care Act include:

- a prohibition on hospitals from having any physician ownership unless the hospital already had physician ownership and a Medicare provider agreement in effect as of December 31, 2010;
- a timitation on the percentage of total physician ownership or investment interests in the hospital or entity whose assets include the hospital to the percentage of
 physician owaership or investment as of March 23, 2010;
- a prohibition from expanding the number of beds, operating rooms, and procedure rooms for which it is licensed after March 23, 2010, unless the hospital abtains an
 exception from the Secretary;
- a requirement that return on investment be proportinnate to the investment by each investor;
- · restrictions on preferential treatment of physician versus non-physician investors;
- a requirement for written disclosures of physician ownership interests to the hospital's patients und on the hospital's website and in any advertising, along with annual reports to the government detailing such interests;
- a prohibiting rm the hospital or other investors from providing financing to physician investors;
- a requirement that any hospital that does not have 24/7 physician coverage inform patients of this fact and receive signed acknowledgments from the patients of the disclosure; and
- a prohibition on "grandfathered" status for any physician owned hospital that converted from an ASC to a hospital on or after March 23, 2010.

The Affordable Care Act also requires that each hospital with physician ownership submit an annual report of ownership and/or investment interest. Our hospitals have submitted their first reports. CMS has detayed the collection of the second report on publication of the first annual report. We cannot predict whether other proposed amendments to the Whole Hospital Exception will be included in any future legislation, including a repeal of the Affordable Care Act, or if Congress will adopt any similar provisions that would prohibit or otherwise restrict physicians from holding ownership interests in hospitals. Any such changes could have an adverse effect on our financial condition and results of operations.

In addition to the physician ownership in our surgical facilities, we have other financial relationships with potential referral sources that potentially could be scrutinized under the Stark Law. We have entered into personal service agreements, such as medical director agreements, with physicians at our hospitals. We believe that our agreements with referral sources satisfy the requirements of the personal service arrangements exception to the Stark Law and have implemented formal compliance programs designed to ensure continued compliance. However, we cannot assure you that the OIG or CMS would find our compliance programs to be adequate or that our agreements with referral sources would be found to comply with the Stark Law.

False and Other Improper Claims

The U.S. government is authorized to impose criminal, civil and administrative penalties on any person or entity that files a false claim for payment from the Medicare or Medicaid programs or other federal and state healthcare programs. Claims filed with private insurers can also lead to eriminal and civil penalties, including, but not limited to, penalties relating to violations of federal mail and wire fraud statutes, as well as penalties under the anti-fraud provisions of HIPAA. While the criminal statutes are generally reserved for instances of fraudulent intent, the U.S. government is applying its criminal, civil and administrative penalty statutes in an ever-expanding range of circumstances. For example, the U.S. government has taken the position that a pattern of elaiming reimbursement for unnecessary services violates these stutues if the claimant merely should have known the services were unnecessary, even if the government cannot demonstrate actual knowledge. The U.S. government has also taken the position that elaiming payment for low-quality services is a violation of these statutes if the elaimant should have known that the care being provided was substandard.

Over the past several years, the U.S. government has investigated an increasing number of healthcare providers for potential violations of the federal False Claims Act. The federal False Claims Act prnhibits a person from knowingly presenting, or causing to be presented, a false or fraudulent elaim to the U.S. government. The statute defines "knowingly" to include not only actual knowledge of a claim's falsity, but also reckless disregard for or intentional ignorance of the truth or falsity of a claim. The Fraud Enforcement and Recovery Act of 2009 further expanded the scope of the False Claims Act by, among other things, creating liability for knowingly and improperly avoiding or decreasing an obligation to pay money to the federal government. The Affordable Care Act also created federal False Claims Act liability for the knowing failure to report and return an overpayment within 60 days of the identification of the overpayment or the date by which a corresponding cost report is due, whichever is later. This requirement has led to an increasing use of the self-disclosure protocols that have been implemented by CMS, the OIG and other governmental agencies by the healthcare industry. The Affordable Care Act also provided that elaims submitted in connection with patient referrals that result from violations of the Anti-Kitekback Statute constitute false claims for the purposes of the federal False Claims Act liability are paid by Medicare and other government health care programs, and there is a relatively long statute of limitations, a billing error or cost report in error rundul result in significant civil or criminal penalties.

Under the qui tam, or whistlehlower, provisions of the False Claims Act, private parties may bring actions on behalf of the U.S. government. These private parties, often referred to as relators, are entitled to share in any amounts recovered by the government through trial or settlement. Both whistleblower lawsuits and direct enforcement activity by the government have increased significantly in recent years and bave increased the risk that a healthcare company, like us, will have to defend a false claims action, pay fines or be excluded from the Medicare and Medicaid programs and other federal and state healthcare programs as a result of an investigation resulting from a whistleblower case. Although we believe that our operations materially comply with both federal and state laws, they may nevertheless be the subject of a whistleblower lawsuit or may otherwise be ehaltenged or serutinized by governmental authorities. Providers found liable for False Claims Act violations are subject to damages of up to three times the actual damage sustained by the government plus mandatory civil monetary penalties between \$5,500 and \$11,000 for each separate false elaim. A determination that we have violated these laws could have a material adverse effect on us.

Other Fraud and Abuse Laws

The Medicare Patient and Program Protection Act of 1987, as amended by the Health Insurance Portability and Accountability Act of 1996, ("HIPAA"), and the Balanced Budget Act of 1997, impose civil monetary penalties and exclusion from state and federal healthcare programs on providers who commit violations of fraud and abuse laws. HIPAA outhorizes the Secretary of the Department of Health & Human Services ("Secretnry"), and in some cases requires the Secretary, to exclude individuals and entities that the Secretary determines have "committed an act" in violation of applicable fraud and abuse laws or improperly filed claims in violation of such laws from participating in any federal healthcare program. HIPAA also expanded the Secretary's authority to exclude a person involved in fraudulent octivity from participating in a program providing health benefits, whether directly or indirectly, in whole or in part, by the U.S. government. Additionally, under HIPAA, individuals who hold a direct or indirect ownership or controlling interest in an entity that is found to violate these laws may also be excluded from Medicare and Medicare and Medicare and on the federal most healthcare programs if the individual knew or should have known, or acted with deliberate ignorance or reckless disregard of, the truth or falsity of the information of the activity leading to the conviction or exclusion of the entity, or where the individual is an officer or managing employee of such entity. This standard does not require that specific intent to defraud be proven by OIG. Under HIPAA it is also a crime to defraud most period healthcare benefit program.

Federal and State Privacy and Security Requirements

On January 16, 2009, CMS published its 10th Edition of International Statistical Classification of Diseases and Related Health Problems ("ICD-10") and related changes to the formats used for certain electronic transactions. ICD-10 contains significantly more diagnostic and procedural codes than the existing ICD-9 coding system, and as a result, the coding for the services provided in our surgical facilities and hospitals require much greater specificity. ICD-10 has required a significant investment in technology and training. We met CMS's October 1, 2015 deadline for ICD-10 implementation.

We are subject to HIPAA, including The HITECH Act, which was enacted as part of The American Recovery and Reinvestment Act of 2009. The HITECH Act strengthened the requirements and significantly increased the penalties for violations of the HIPAA privacy and security regulations. On January 25, 2013, HHS issued the HIPAA Omnibus Rule, which became effective on March 26, 2013. Prior to the HIPAA Omnihus Rule, the HITECH Act required us to notify patients of any unauthorized access, acquisition, or disclosure of their unsecured protected health information that poses significant risk of financial, reputational or other harm to a patient. The HIPAA Omnibus Rule eliminated this harm threshold standard and instead we are now required to notify patients nf any unauthorized access, acquisition, or disclosure of their unsecured protected health information in all situations except those in which we can demonstrate that there is a low prohability that the protected health information has been compromised. We now have the burden of demonstrating through a risk assessment that a breach of protected health information has not occurred. This new more objective standard may lead to an increased number of occurrences that require breach notifications. In addition, the HIPAA Omnibus Rule also modified the following aspects of the HIPAA privacy and security regulations:

- makes our facilities' business associates directly liable for compliance with certain of HIPAA's requirements;
- makes our facilities liable for violations by their business associates if HHS determines an agency relationship exists between the facility and the business associate under federal agency law;
- adds limitations on the use and disclosure of health information for marketing and fund-raising purposes, and prohibits the sale of protected health information without individual authorization;
- expands our patients' rights to receive electronic copies of their health information and to restrict disclosures to a health plan concerning treatment for which our
 patient has paid out of pocket in full;
- · requires modifications to, and redistribution of, our facilities' notice of privacy practices;
- requires modifications to existing agreements with business associates;
- · adopts the additional HITECH Act provisions not previously adopted addressing enforcement of noncompliance with HIPAA due to willful neglect;
- incorporates the increased and tiered civil money penalty structure provided by the HITECH Act; and
- revises the HIPAA privacy rule to increase privacy protections for genetic information as required by the Genetic Information Nondiscrimination Act of 2008.

The HIPAA privacy standards apply to individually identifiable information held or disclosed by a covered eatity in any form, whether communicated electronically, on paper or orally. These standards impose extensive administrative requirements on us. These standards require our compliance with rules governing the use and disclosure of this health information. They create rights for patients in their health information, such as the right to amend their health information, and they require us to impose these rules, by contract, on any business associate to whom we disclose such information in order to perform functions nn our behalf.

The HIPAA security standards require us to establish and maintain reasonable and appropriate administrative, technical and physical safeguards to ensure the integrity, confidentiality and the availability of electronic protected health and related financial information. Although the security standards do not reference or advocate a specific technology, and covered healthcare providers, plans and elearinghouses have the flexibility to choose their own technical solutions, the security standards have required us to implement significant new systems, business procedures and training programs.

Violations of the HIPAA privacy and security regulations may result in civil and criminal penalties. The HITECH Act strengthened the requirements of the HIPAA privacy and security regulations and significantly increased the penalties for violations by introducing a tiered penalty system, with penalties of up to \$50,000 per violation with a maximum civil penalty of \$1.5 million in a calendar year for violations of the same requirement. However, a single breach incident can result in violations of multiple requirements, resulting in possible penalties well in excess of \$1.5 million. Under the HITECH Act, HHS is required to conduct periodic compliance audits of covered entities and their business associates. The HITECH Act and the HIPAA Omnibus Rule also extend the application of certain provisions of the security and privacy regulations to business associates and subjects business associates to civil and criminal penalties for violation of the regulations.

The HITECH Act authorizes State Attorneys General to bring civil actions seeking either an injunction or damages in response to violations of HIPAA privacy and security regulations or the new data breach law that affects the privacy of their state residents. We expect vigorous enforcement of the HITECH Act's requirements by HHS and State Attorneys General. Additionally, HHS conducted a pilot audit program that concluded December 2012 in the first phase of HHS' implementation of the HITECH Act's requirements of periodic audits of covered entities and business associates to ensure their compliance with the HIPAA privacy and security regulations. HHS has allneated increased funding towards HIPAA enforcement activity and such enforcement activity has seen a marked increase over recent years. We cannut predict whether our surgical facilities will be able to comply with the final rules and the financial impact to our surgical facilities in implementing the requirements under the final rules when they take effect, or whether our hospitals will be selected for an audit, nr the results of such an audit.

Our facilities also remain subject to any state laws that relate to privacy or the reporting of data breaches that are more restrictive than the regulations issued under HIPAA and the requirements of the HITECH Act. For example, various state laws and regulations may require us to notify affected individuals in the event of a data breach involving certain personal information, such as social security numbers, dates of birth and credit eard information.

Adoptian of Electronic Health Records

The HITECH Act includes provisions designed to increase the use of EHR by both physicians and hospitals. Beginning in 2011 and extending through 2016, eligible hospitals may receive incentive payments based upon successfully demonstrating meaningful use of its certified EHR technology. Beginning in 2015, those hospitals that do not successfully demonstrate meaningful use of EHR technology. Beginning in 2015, those hospitals that do not successfully demonstrate meaningful use of EHR technology. Beginning in 2015, those hospitals that do not successfully demanstrate meaningful use of EHR technology are subject to reduced payments from Medicare. EHR meaningful use objectives and measures that hospitals and physicians must meet in order to qualify for incentive payments will be implemented in three stages. Stuge 1 has been in effect since 2011 and Stage 2 tonk effect for

hospitals beginning in fiscal year 2014. On October 16, 2015, CMS published a final rule that consolidated Stage 1 and Stage 2 into a "Modified Stage 2" effective as of 2015 and set out requirements for Stage 3, which is set to take full effect in 2018. In connection with the acquisition of Symbion, we acquired six surgical facilities that are licensed as hospitals, five of which we own as of December 31, 2016. These hospitals began the implementation of EHR initiatives in 2012. We strive to comply with the EHR meaningful use requirements of the HITECH Act so as to qualify for incentive payments. Continued implementation of EHR and compliance with the HITECH Act will result in significant costs. We recorded income from electronic health record incentives of \$408,000, \$1.8 million and \$3.4 million which was recognized during the years ended December 31, 2016, 2015 and 2014, respectively. We incurred negligible costs for hardware, software and implementation expenses during the same periods.

HIPAA Administrative Simplification Requirements

The HIPAA transaction regulations were issued to encourage electronic commerce in the healthcare industry. These regulations include standards that healthcare providers must follow when electronically transmining certain healthcare transactions, such as healthcare elaims.

Emergency Medical Treatment and Active Labor Act

Our hospitals are subject to the Emergency Medical Treatment and Active Labor Act ("EMTALA"). This federal law requires any hospital that participates in the Medicare program to conduct as appropriate medical screening examination of every person who presents to the hospital's emergency department for treatment and, if the patient is suffering from an emergency medical condition, to either stabilize that condition or make an appropriate transfer of the patient to a facility that can handle the condition. The obligation ta screen and stabilize emergency medical conditions or transfer exists regardless of a patient's ability to pay for treatment. Off-campus facilities such as surgery centers that lack emergency departments or otherwise do not treat emergency medical conditions generally are not subject to EMTALA. They must, however, have policies in place that explain how the location should proceed in an emergency situation, such as transferring the patient to the closest hospital with an emergency department. There are severe penalties under EMTALA if a hospital fails to screen or appropriately stabilize or transfer a patient or if the hospital delays appropriate treatment in order to first inquire about the patient's ability to pay, including civil monetary penalties and exchasion from participation in the government health care programs. In addition, an injured patient, the patient's family or a medical facility that suffers a financial loss as a direct result of another hospital's violation of the law can bring a civil suit against that other hospital. CMS has actively enforced EMTALA and has indicated that it will continue to do so in the future. Although we believe that our hospitals comply with EMTALA, we cannot predict whether CMS will implement new requirements in the future and, if so, whether our hospitals will comply with any new requirements.

State Regulation

Many of the states in which our surgical facilities operate have adopted statutes and/or regulations that prohibit the payment of kiekbacks or any type of remuneration in exchange for patient referrals and that prohibit healthcare providers from, in certain circumstances, referring a patient to a healthcare facility in which the provider has an ownership or investment interest. While these statutes generally mirror the federal Anti-Kiekback Statute and Stark Law, they vary widely in their scope and application. Some are specifically limited to healthcare services that are paid for in whole or in part by the Medicaid program; others apply to all healthcare services regardless of payor, and others apply only to state-defined designated services, which may differ from the designated health services under the Stark Law. In addition, many states have adopted statutes that mirror the False Claims Act and that prohibit the filing of a false or fraudulent claim with a state governmental agency. We intend to comply with all applicable state healthcare laws, rules and regulations have typically been the subject of limited judicial and regulatory interpretation. As a result, we cannot assure you that our surgical facilities will not be investigated or scrutinized by the governmental authorities empowered to do so or, if challenged, that their activities would be found to he lawful. A determination of non-compliance with the applicable state healthcare laws, rules, and regulations could subject our surgical facilities ta eivil and criminal penalties and could have a material adverse effect on our operations.

We are also subject to various state insurance statutes and regulations that prohibit us from submitting inaccurate, incorrect or misleading claims. Many state insurance laws and regulations are broadly worded and could be implicated, for example, if nur surgical facilities were to adjust an out-of-network co-payment or other patient responsibility amounts without fully disclosing the adjustment on the claim submitted to the payor. While some of our surgical facilities adjust the out-of-network costs of patient co-payment and deductible amounts to reflect in-network co-payment costs when providing services to pnients where health insurance is covered by a payor with which the surgical facilities are not coatracted, our policy is th fully disclose adjustments in the claims submitted to the payors. We believe that our surgical facilities are in compliance with all applicable state insurance laws and regulations regarding the submission of claims. We cannot assure you, however, that none of our surgical facilities' insurance claims will ever be challenged. If we were found to be in violation of a state's insurance laws or regulations, we could be forced to discontinue the violative practice, which could have an adverse effect on our financial position and results of operations, and we could be subject to fines and criminal penalties.

Fee Splitting; Corporate Practice af Medicine

The laws of many states prohibit physicians from splitting fees with non-physicians (i.e., sharing in a percentage of professional fees), prohibit an a-physician entities (such as us) from practicing medicine and exercising control aver or employing physicians and prohibit referrals to facilities in which physicians have a financial interest. The existence, interpretation and enforcement of these laws vary significantly from state to state. In light of these restrictions, in certain states we facilitate the provision of physician services by maintaining long-term management services agreements through our subsidiaries with affiliated professional contractors, which employ or contract with physicians and other healthcare professionals to provide physician professional services. Under these arrangements, our subsidiaries perform only mn-medical administrative services, do not represent that they offer medical services and do not exercise influence or control over the practice of medicine by the physicians employed by the affiliated professional contractors. Although we believe that the fees we receive from affiliated professional contractors have been structured in a manner that is compliant with applicable fee-splitting laws, it is possible that a government regulator could interpret such fee arrangements to be in violation of certain fee-splitting laws. Future interpretations of, or changes in, these laws might require structural and organizational modifications of our existing relationships, and we cannot assure you that

we would be able to appropriately modify such relationships. In addition, statutes ia some states could restrict our expansioa intra those states.

Clinical Laboratory Regulation

Our elinical laboratories are subject to federal oversight under the Clinical Laboratory Improvement Amendmeats of 1988 ("CLIA") which extends federal oversight to virtually all elinical laboratories by requiring that they be certified by the federal government or by a federally-approved accreditation agency. CLIA requires that all eliaical laboratories meet quality assurance, quality coatrol and personnel standards. Laboratories also must undergo proficiency testing and are subject to iaspections. Standards for testing under CLIA are based on the complexity of the tests performed by the laboratory, with tests elassified as "high complexity." "maderate complexity." or "waived." Laboratories performing high complexity testing are required to meet more stringent requirements than moderate complexity laboratories. Laboratories cleant rest tests determined by the Food and Drug Administration to have a low potential for error and requiring little oversight, may apply for a certificate of waiver exempting them from most of the requirements of CLIA. Our operations also subject to state and local laboratory regulation. CLIA provides that a state may adopt laboratory regulations different from or more stringent than those uader federal law, and a number of states have implemented their own laboratory regulatory requirements. State laws may require that laboratory personnel incet certain qualifications, specify certain quality coatrols, or require maintenance of certain records. We believe that we are in material compliance with all applicable laboratory regulatory requirements.

Regulatory Compliance Program

It is our policy to coaduct our business with integrity and in compliance with the law. We have in place and continue to enhance a company-wide compliance program that focuses on all areas of regulatory compliance including billing, reimbursement, cost reporting practices and contractual arrangements with referral sources.

This regulatory compliance program is intended to help easure that high staadards of conduct are maintained in the operation of our business and that policies and procedures are implemented so that employees act in full compliance with all applicable laws, regulations and company policies. Under the regulatory compliance program, every employee and certain contractors involved in patient eare, and coding and billing, receive initial and periodic legal compliance and ethies training. In addition, we regularly monitor our ongning compliance efforts and develop and implement policies and procedures designed to foster compliance with the law. The program also iacludes a mechanism for employees tn report, without fear of retaliation, uny suspected legal or ethical violations to their supervisors, designated compliance officers in our facilities, our compliance hottine or directly to our carporate compliance office. We believe our compliance program is consistent with standard iodustry practices. However, we cannot provide any assurances that our compliance program will detect all violations of law or protect against qui tam suits or government enforcement actions.

Where You Can Find More information

As a result of the initial public offering of the shares of our common stock, we must now file reports and other information with the SEC, such as Aaaual Reports on Form 10-K, Quarterly Reports on Form 10-Q and Current Reports on Form 8-K. The Company makes available on or through the "Investors-SEC Filings" page of its website at www.surgerypartners.com, free of charge, copies of such reports and amendments to those reports (aloag with certain other Company filings with the SEC), as soon as reasonably practicable after electronically filing such material with, or furnishing it to, the SEC.

Such reports (and amendments to those reports), along with certain other Company filings and information, can also be inspected and copied at the Public Reference Room of the SEC located at 100 F Street, N.E., Washington, D.C. 20549. Copies of such materials can be obtained from the Public Reference Room of the SEC at prescribed rates. You can call the SEC at 1-800-SEC-0330 to obtain information on the operation of the Public Reference Room. Such materials may also be accessed electronically by means of the SEC's website at www.scc.gov.

Item 1A. Risk Factors

We are subject to risks and uncertainties that could cause our actual financial condition, results of operations, business and prospects to differ materially from those contemplated by the forward-looking statements contained in this report or our other filings with the SEC. Snme of these risks and uncertainties are discussed below. If any of the following risks, or other risks and uncertainties, actually occurred, our business, financial condition and operating results could suffer.

Risks Related to Our Business and Industry

We depend on payments from third-party paymes, including government healthcare programs and managed care organizations. If these payments are reduced ar eliminated, our revenue and profitability could be materially and adversely affected.

We depend upon private and gaveramental third-party sources of payment for the services provided by physicians in our physician network, to patients in our surgical facilities and by our laboratory and diagnostic services. The amount that we receive in payment far our services may be adversely affected by market and cost factors that we do not control, including Medicare, Medicaid and state regulation changes, cost containment decisions and changes in reinbursement schedules of payars, legislative changes, refinements to the Medicare Ambulatory Surgery Center payment system and refinements made by CMS to Medicare's reimbursement policies. For instance, cuts to the federal budget caused a 2.0% reduction in Medicare provider payment starting in 2013. Similarly, third-party payors may be successful in negotiating reduced reimbursement schedules with our facilities. Fixed fee schedules, capitation payment arrangements, exclusion from participation in or inability to reach agreements with managed care programs, reduction or elimination of payments or an increase in the payments at a rate that is less than the increase in our costs, or other factors affecting payments for healthcare services over which we have no control could have a material adverse effect on our business, prospects, results of aperations and financial conditian.

If we are unable to negotiate and enter inth favorable contracts or maintain satisfactory relationships and renew existing contracts on favorable terms with managed care organizations or other private third-party payors, our revenue and profitability may decrease.

Payments from private third-party payors, including state workers' compensation programs and managed care organizatians, represented approximately 51%. 55% and 52% of our patient service revenue for the years ended December 31, 2016, 2015 and 2014, respectively. Most of these payments came from third-party payors with which our facilities have contracts. Managed care companies such as HMOs and PPOs, which offer prepaid and discounted medical service packages, represent a growing segment of private third-party payors. If we fail to enter into favorable contracts or maintain satisfactory relationships with managed care organizations, nur revenue may decrease. Our competitive position has been, and will continue to be, affected by initiatives undertaken during the past several years by major purchasers of healthcare services, including insurance companies and employers, ta revise payment methods and manifor healthcare expenditures in an effort to contain healthcare costs. For instance, managed care payors may haver reimbursement rates in response to increased obligatins on payors imposed by the Affordable Care Act or future reductions in Medicare reimbursement rates. Further, managed care payors may narrow their pravider networks in response to the need to negotiate lower reimbursement measures, such as fixed fee schedules, capitatian payment arrangements, reductions in reimbursement schedules by third-party payors, we

Some of our payments from third-party payors come from third-party payors with which our surgical facilities, physicians or subsidiaries that provide diagnostic services do not have a contract. In those cases where we provide services to a patient that does not use a third-party payor with which we have contracted, commonly known as "out-of-network" services, we generally charge the patients the same co-payment or other patient responsibility amounts that we would have charged had our surgical facilities had a contract with the payor. In accordance with insurance laws and regulations, we submit a claim for the services to the payor along with full disclosure that our surgical facilities had a charged the patient an in-network patient respansibility amount. Historically, those third-party payors who do nat have contracts with our surgical facilities typically have paid aur claims at higher than comparable to our contracted rates. However, over the past five years we have observed an increase in third-party payors adopting out-of-aetwork face schedules that are more comparable to our contracted rates or to take other steps to discourage their enrollees from seeking treatment at out-of-network surgical facilities. In these cases, we seek to enter into contracts with the payors.

Payments from workers' compensation payors represented approximately 5% of our patient service revenue for the year ended December 31, 2016. A majority of states have implemented workers' compensation provider fee schedules. In some cases, the fee schedule rates contain lower rates than the rates our surgical facilities have historically been paid for the same services. If states reduce the amounts paid to providers under the workers' compensation fee schedules, it could have a material adverse effect on our financial coadition and results of operations.

Significant changes in our payor mix ar surgical case mix resulting from fluctuations in the types of cases performed at our facilities chuld have a material adverse effect on our business, prospects, results af operations and financial condition.

Our results may change from period to period due to fluctuations in payor mix or surgical case mix or other factors relating to the type of cases perfarmed by physicians at our facilities. Payor mix refers to the relative share of total cases provided to patients with no insurance, commercial insurance, Medicare coverage, Medicaid coverage and workers' compensation insurance, respectively. Since, generally speaking, we receive relatively higher payment rates from commercial and workers' compensation insurance, respectively. Since, generally speaking, we receive relatively higher payment rates from commercial and workers' compensation insurance, Medicaid coverage, Medicaid coverage, Medicaid coverage, Medicaid and other government-funded programs, a significant shift in our payor mix toward a higher percentage of Medicare and Medicaid coses, which could occur for reasons beyond our control, could have an adverse effect on our husiness, prospects, results of operations and financial condition.

Surgical case mix refers to the relative share of total cases performed by specialty, such as GI, general surgery, ophthalmology, orthopedie and pain management. Generally speaking, certain types of our cases, such as orthopedic cases, generate relatively higher

22

revenue than other types of cases, such as pain management and GI cases. Therefore, a significant shift in our surgical case mix toward a higher percentage of lower revenue cases, which could occur for reasons beyond our control, could result in a material adverse effect on our business, prospects, results of operations and financial condition.

As we operate in multiple markets, each with a different competitive landscape, shifts within our payor mix or surgical case mix may not be uniform across all of our affiliated facilities. Rather, these shifts may be concentrated within certain markets due to local competitive factors. Therefore, the results of our individual affiliated facilities, including facilities that are material to our results, may be volatile, which could result in a material adverse effect on our business, prospects, results of operations and financial condition.

We have a history of net losses and may not achieve or sustain profitability in the future.

Although we have net income in 2016 and 2015 of \$9.5 million and \$1.4 million, respectively, we have historically incurred periods of uet losses, including net losses of approximately \$65.9 million in 2014, which includes a \$21.7 million loss attributable to a one-time transaction cost associated with the ocquisition of Symbion and a loss on debt extinguishment of \$23.4 million. We cannot assure you that our revenue will grow or that we will achieve or maintain profitability in the future. Growth of our revenue may slow or revenue may decline and expenses may increase for a number of possible reasons, including reduced demand for our services, regulatory shifts, fuilure to successfully continue to integrate the operations of Surgery Partners and Symbion and other risks and uncertainties. Even if we have achieved profitability during 2016 and 2015, we may not sustain or increase profitability on a quarterly or annual basis in the future. Our ability to achieve profitability will be affected by the outer risks and uncertainties described in this section and in "Management's Discussion and Analysis of Financial Condition and Results of Operations." All of these factors could contribute to future net losses and, if we are unable to meet these risks and challenges as we encounter them, our business may suffer. If we are not able to achieve, sustain or increase profitability, our husiness will be adversely affected and our stock price may decline.

We depend on physician utilization of our surgical facilities, which could decrease if we fail to maintain good relationships with affiliated physicians. Our ability to provide medical services at our facilities would be impaired and our revenue reduced if we are not able to maintain these relationships.

Our busioess depends, among other things, upon the efforts and success of affiliated physicians who provide medical services at our surgical facilities and the strength of our relationships with these physicians. Most physicians are not employees of our surgical facilities and are not contractually required to use our facilities. We generally do not enter into contracts with physicians who use our surgical facilities, other than parmership and operating agreements with physicians who own interests in our surgical facilities, provider agreements with anesthesiology groups that provide anesthesiology services in our surgical facilities, medical director agreements, among nthers. Physicians who use our surgical facilities. In recent facilities also use other facilities or hospitals and may choose to perform procedures in an office-based setting that might otherwise be performed at our surgical facilities. In recent years, pain management and gastrointestinal procedures have been performed increasingly in an office-based setting because of potential cost savings or better access. Although physicians who own interests in our surgical facilities. Although physicians office or in other unrelated facilities. Alsn, these agreements restricting ownership of competing facilities are difficult to enforce, and we may be unsuccessful in preventing physicians who own interests in our surgical facilities from acquiring interests in competing facilities.

The financial success of our facilities is in part dependent upon the volume of procedures performed by the physicians who use our facilities, which is affected by the economy, healthcare reform, increases in patient co-payments and deductibles and other factors outside our or their control. The physicians who use our surgical facilities may ehoose not to accept patients who puy for services through certain third-party payors, which could reduce our revenue. From time to time, we may have disputes with physicians who use our surgical facilities or our Company. Our revenue and profitability could be significently reduced if we lost our relationship with one or more key physicians or groups of physicians, or if such physicians to provide quality medical care or adhere to professional guidelines at our surgical facilities could damage our revenue.

Physician treatment methodologies and governmental or commercial health insurance controls designed to reduce the number of surgical procedures may reduce our revenue and profitability.

Controls imposed by Medicare and Medicaid, employer-sponsored healthcare plans and commercial health insurance payors designed to reduce surgical volumes, in some instances referred to as "utilization review," could adversely affect our facilities. Although we are unable to predict the effect these changes will have on our operations, significant limits and the scope of services reimbursed and on reimbursement rates and fees may reduce our revenue and profitability. Additionally, trends in physician treatment protocols and commercial health insurance plan design, such as plans that shift increased casts and accountability for care to patients, could reduce our surgical volumes in favor of lower intensity and lower cost treatment methodologies, each of which could, in turn, have a material adverse effect on our business, prospects, results of operations and financial condition.

Our growth strategy depends in part on our ability to integrate operations of acquired surgical facilities, attract new physician partners, and to acquire and develap additional surgical facilities, on favorable terms. If we are unable to achieve any of these goals, our future growth could be limited and our operating results could be adversely affected.

We believe that an important component of our financial performance and growth is our ability to provide physicians who use our facilities with the opportunity to purchase ownership interests in our facilities. We may not be successful in attracting new physician investment in our surgical facilities, and that failure could result in a reduction in the quality, efficiency and profitability of our facilities. Based on competitive factors and market conditions, physicians may be able to negotinte relatively higher levels of equity ownership in our facilities, consequently limiting or reducing our share of the profits from these facilities. In addition, physician ownership in our facilities is subject to certain regulatory restrictions.



In addition, our growth strategy includes the acquisition and development of existing surgical facilities and the development of new surgical facilities jointly with local physicians and, in some cases, healthcare systems and other strategic partners. We have acquired interests in or developed all of our surgical facilities since our inception and we expect to continue to expand our operations in the future. We are currently evaluating potential acquisitions and development projects and expect to continue to evaluate acquisitions and development projects in the foreseeable future. If we are unable to successfully execute on this strategy in the future, our future growth could be limited. We may be unable to identify suitable acquisition and development opportunities, or to complete acquisitions and new projects in a timely manner and on favorable terms. Further, the companies or assets we acquire in the future may not ultimately produce returns that justify our related investment.

Our acquisition activities, and our limited development activities, require substantial capital resources, and we may need to obtain additional capital or financing, from time to time, to fund these activities. Historically, we have funded acquisitian and development activities through our credit facilities. As a result, we may take actions that could have n material adverse effect on our husiness, prospects, results of operations and financial condition, including incurring substantial debt with certain restrictive terms. Further, sufficient capital or financing may not be available to us on satisfactory terms, if at all. In addition, our ability to acquire and develop additional surgical facilities may be limited hy state certificate of need programs, licensure requirements, antitrust laws, and other regulatory restrictions on expansion. We also face significant competition from local, regional and national health systems and other owners of surgical facilities in pursuing attractive acquisition candidates. The limited number of surgical facilities we develop typically incur losses in their early months of operation (more so in the case of surgical hospitals) and, until their case loads grow, they generally experience lower total revenue and operating margins than established surgical facilities, and we expect this trend to continue.

If we are not successful in integrating newly acquired surgical facilities, we may not realize the potential benefits of such acquisitions. Likewise, if we are not able to integrate acquired facilities' operations and personnel with ours in a timely and efficient manner, then the potential benefits of the transaction may not be realized. Further, any delays or unexpected costs incurred in connection with integration could have a material adverse effect on our operations and earnings. In particular, if we experience the loss of key personnel or if the effort devoted to the integration of acquired facilities diverts significant management or other resources from other operational activities, our operations could be impaired.

If we acquire or develop additional facilities, we may experience difficulty in retaining or integrating their operations, key physicians, systems and personnel. In some acquisitions, we may have to renegotiate, or risk losing, one or more of the facility's commercial payor enstracts. We may also be unable to immediately collect the accounts receivable of an acquired facility while we align the payors' payment systems and accounts with our own systems. Certain transactions can require licensure changes which, in turn, result in disruptions in payment for services.

In addition, although we conduct extensive due diligence prior to the acquisition of surgical facilities and seek indemnificatian from prospective sellers covering unknown or contingent liabilities, we may acquire facilities with unknown or contingent liabilities, including liabilities for failure to comply with healthcare laws and regulations. Although we maintain professional liability insurance that provides coverage on a claims-made basis of \$1.0 million per occurrence with a retention of \$100,000 per occurrence and \$3.0 million in annual aggregate coverage per surgical facility, we do not maintain insurance specifically covering all unknown or contingent liabilities that may have accurred prior to the acquisition of facilities. In some cases, our right to indemnification for these liabilities from the seller may be subject to negotiated limits nr timits on our ability to enforce indemnification rights.

Our rapid growth has placed, and will continue to place, increased demands on our management, operational and financial information systems and other resources. Furthermore, expansions inth new geographic markets and services may require us to comply with new and unfamiliar legal and regulatory requirements, which enuld impose substantial nbligations on us and our management, cause us to expend additional time and resources, and increase our exposure to penalties or fines for non-compliance with such requirements. To necommodate our past and anticipated future growth, and to compete effectively, we will need to continue ta improve our management, operational and financial information systems and to expand, train, manage and motivate our workforce. Our personnel, systems, procedures or controls may not be adequate to support our operations in the future. Further, focusing our financial information systems, or to expand, train, manage or motivate our workforce, could reduce or prevent our growth.

Shartoges of surgery-related products, equipment and medical supplies and quality control issues with such products, equipment and medical supplies could disrupt our aperations and adversely affect aur case valume, surgical case mix and profitability.

Our operations depend significantly upon our ability ta obtain sufficient surgery-related praducts, drugs, equipment and medical supplies from suppliers on a timely basis. If we are unable to obtain such necessary products, or if we fail to properly manage existing inventory levels, the surgical facilities may be unable to perform certain surgeries, which could adversely affect case volume ar result in a negative shift in surgical case mix. In addition, as a result of shartages, we could suffer, among ather things, operational disruptions, disruptions in cash flows, increased costs and reductions in profitability. At times, supply shortages have occurred in our industry, and such shortages may be expected to recur from time to time.

Medical supplies and services can also be subject to supplier product quality control incidents and recalls. In addition to contributing to materials shortages, product quality can affect patient care and safety. Material quality coatrol incidents have occurred in the past and may occur again in the future, far reasons beyond our contral, and such incidents can negatively impact case volume, product costs and aur reputation. In addition, we may have to incur costs to resolve quality control incidents related to medical supplies and services regardless of whether they were caused by us. Our inability to obtain the necessary amount and quality of surgery-related praducts, equipment and medical supplies due to a quality control incident or recall could have a material adverse effect on nur business, prospects, results of operations and financial conlition.



We face competition for patients, physicians and commercial payor contracts.

The healthcare business is highly competitive and each of the individual geographic areas in which we operate has a different competitive landscape. In each of our markets we compete with other healthcare providers for patients and in contracting with commercial payors. In addition, because the number of physicians available to utilize and invest in our facilities is finite, we face intense competition from other surgery centers, hospitals, health systems and other healthcare providers in recruiting physicians to utilize and invest in our facilities. We are in competition with other surgery centers, hospitals and healthcare systems in the communities we serve to nitract patients and provide them with the care they need.

There are also unaffiliated hospitals in each market in which we operate. These hospitals have established relationships with physicians and payors. In addition, other companies either currently are in the same or similar business of developing, acquiring and operating surgical facilities or may decide to enter our business. Many of these companies have greater resources than we do, including financial, marketing, staff and capital resources. We also may compete with some of these companies for entry into strategic relationships with healthcare systems and healthcare professionals. In addition, many physician groups develop surgical facilities without a corporate partner. In recent years, more physicians are choosing to perform procedures, including pain management and gastrointestinal procedures, in an office-based setting rather than in a surgical facility. If we are unable to compete effectively with any of these entities or groups, we may be unable to implement our busicess strategies successfully and our financial position and results of operations could he adversely affected.

Campetition for physicians and nurses, shortages of qualified personnel or other factors could increase our lahor costs and adversely affect our revenue, profitability and cash flows.

Our operations are dependent on the efforts, abilities and experience of our physicians and clinical personnel. We compete with other healthcare providers, primarily hospitals and other surgical facilities, in attracting physicians to utilize our surgical facilities, nurses and medical staff to support our surgical facilities, recruiting and retaining qualified management and support personnel responsible for the daily operations of each of our facilities and in contracting with managed care payors in each of our markets. In some markets, the lack of availability of clicical personnel, such as nurses, has become a significant operating issue facing all healthcare providers. This shortage may require us to continue to enhance wages and benefits to recruit and retain qualified personnel or to contract for more expensive temporary personnel. For the year-ended December 31, 2016, our salary and benefit expenses represented approximately 31% of our revenue. We also depend on the available labor pool of semi-skilled and unskilled workers in each of the markets in which we operate.

If our labor costs increase, we may not be able to raise rates to offset these increased costs. Because a significant percentage of our revenue consist of fixed, prospective payments, our ability to pass along increased labor costs is limited. In particular, if labor costs rise at an annual rate greater than our net annual consumer price index hasket update from Medicare, our results of operations and cash flows will likely be adversely affected. Any union activity at our facilities that may occur in the future could contribute to increased labor costs. Certain proposed changes in federal labor laws and the National Labor Relations Board's modification of its election pracedures could increase the likelihood of employee unionization attempts. Although none of our employees are currently represented by a collective bargaining agreement, to the extent a significant portion in our employee base unionizes, it is possible our labor costs could increase materially. Our failure to recruit and retain qualified management and medical personnel, or to control our labor costs, could have a material adverse effect on our business, prospects, results of operations and financial condition.

Some jurisdictions preclude us from entering into non-compete agreements with our physicians, and other non-compete agreements and restrictive covenants applicable to certain physicians and other clinical employees may not be enforceable.

We have contracts with physicians and other health professionals in many states. Some of nur physician services contracts, as well as many of our physician services contracts with hospitals, include provisions preventing these physicians and other health professionals from competing with us both during and after the term of our contract with them. The law governing non-compete agreements and other forms of restrictive covenants varies from state to state. Some jurisdictions prohibit us from entering into non-compete agreements with our professional staff. Other states are reluctant to strictly enforce non-compete agreements and restrictive covenants against physicians and other health care professionals. Therefore, there can be no assurance that our non-compete agreements related to employed or otherwise contracted physicians and other health professionals will be enforceable if challenged in certain states. In such event, we would be unable to prevent former employed or otherwise contracted physicians and other health professionals from competing with us, potentially resulting in the loss of some of our bospital contracts and other business. Additionally, certain facilities have the right to employ or engage our providers after the termination or expiration of our contract with those facilities and cause us not to enforce our non-compete provisions related to those providers.

We may become involved in litigation which could negatively impact the value of our business.

From time-to-time we are involved in lawsuits, claims, audits and investigations, including those arising out of services provided, personal injury claims, professional liability claims, billing and marketing practices, employment disputes and contractual claims. We may become subject to future lawsuits, claims, audits and investigations that could result in substantial costs and divert our attention and resources and adversely affect our business condition. In addition, since our current growth strategy includes acquisitions, among other things, we may become exposed to legal claims for the activities of an acquired business prior to the acquisition. These lawsuits, claims, audits or investigations, regardless of their merit or outcome, may also adversely affect our reputation and ability to expand our business.

In addition, from time to time we have received, and expect to continue to receive, correspondence from former employees terminated by us who threaten to bring claims against us alleging that we have violated one or more labor and employment regulations. In certain instances former employees have brought claims against us and we expect that we will encounter similar actions against us in the future. An adverse outcome in any such litigation could require us to pay contractual damages, compensatory damages, punitive damages, attorneys' fees and costs.

If we become subject to large malpractice or other legal claims, we could be required to pay significant damages, which may not be covered by insurance.

In recent years, physicians, hnspitals and other healthcare providers have become subject in an increasing number of legal actions alleging malpractice, product liability or related legal theories. Many of these actions involve large monetary elaims and significant defense costs. We also owe certain defense and indemnity obligations to our officers and directors.

We maintain liability insurance in amounts that we believe are eustomary for the industry. Currently, we maintain professional liability insurance that provides coverage on a claims-made basis of \$1.0 million per occurrence with a retention of \$100,000 per occurrence and \$3.0 million in annual aggregate coverage per surgical facility, including the facility and employed staff. We maintain general liability insurance that provides coverage nn a occurrence basis of \$1.0 million per occurrence with a retention of \$25,000 per occurrence and \$3.0 million in annual aggregate coverage per surgical facility. We also maintain business interruption insurance and property damage insurance, as well as an additional umbrella liability insurance policy in the aggregate amount of \$33.0 million. Cnverage under certain of these policies is contingent upon the policy being in effect when a claim is made regardless of when the events which caused the claim occurred. In addition, physicians who provide professional services in nur surgical facilities are required to maintain separate malpraetice coverage with similar minimum coverage limits. We also maintain a directors' and officers' insurance policy, which insures our directors and officers against unindemulified losses arising from certain wrongful acts in their capacities as directors and officers and reimburses us for those losses for which we have lawfully indemulified the directors and officers.

This insurance coverage may not cover all elaims against us. Insurance coverage may not continue to be available at a cost allowing us to maintain adequate levels of insurance. If one or more successful claims against us were not covered by or exceeded the coverage of our insurance, our financial condition and results of nperatians could be adversely affected. Our business, profitability and growth prospects could suffer if we face negative publicity nr we pay damages or defense costs in connection with a elaim that is outside the scope nr limits of coverage of any applicable insurance coverage, including claims related to adverse patient events, contractual disputes, professional and general liability, and directors' and officers' duties.

In addition, if our costs of insurance and claims increase, then our earnings could decline. Market rates for insurance premiums and deductibles have been steadily increasing. Our earnings and cash flows could be materially and adversely affected by any of the following:

- the collapse or insolvency of our insurance carriers;
- further increases in premiums and deductibles;
- increases in the number of liability elaims against us or the cost of settling or trying cases related to those claims; or
- an inability to obtain one or more types of insurance on acceptable terms, if at all.

Financial pressures on patients, and current and future economic condition, may adversely affect our valume and surgical ense mix.

Even as the U.S. econumy shows signs of sustained, if modest, growth, many individuals throughout the country continue to experience difficult financial conditions. Our case volume and surgical ease mix may be adversely affected by patients' unwillingness to pay for procedures in our facilities. Higher numbers of unemployed individuals generally translates into mmrc individuals without healthcare insurance to help pay for procedures, thereby increasing the potential for persons to elect not in have procedures performed. Even procedures normally thought to be non-elective may be delayed or may nat be performed if the patient cannot afford the procedure due to a lack of insurance or money to pay their portion of our facilities' fee. Although we have taken steps to minimize the impact of these conditions, it is difficult to predict the degree in which nur business will continue to be impacted by such emotions or the course of the economy in the future.

In addition, the difficult conditions of the U.S. economy have adversely affected and could continue to adversely affect the budgets of individual states and the federal government, which has resulted in and could continue to result in attempts to reduce payments made to us by federal and state government healthcare programs, including Medicare, military services, Medicaid and workers' compensation programs, a reduction in the scope of services covered by those programs and an increase in taxes and assessments on our activities. Additionally, even though the Supreme Court upheld an IRS rule extending tax credits to individuals purchasing health insurance under the Affordable Care Act through federally established exchanges in its decision in King v. Burwell, there continues to be uncertainty regarding the future implementation of the Affordable Care Act, and any such result could adversely affect our business by excerbating the financial pressures on patients, leading them to further delay or cancel non-envergency surgical procedures.

Our surgical facilities are sensitive to regulatory, economic and other conditions in the states where they are located. In addition, three of aur surgical facilities account for a significant portion of our patient service revenue.

Our revenue are particularly sensitive to regulatory, economie and other conditinns in the states of Florida and Texas. As uf December 31, 2016, we owned and operated five consolidated surgicul facilities in Texas and 23 consolidated surgical facilities in Florida. The Texas facilities represented approximately 10%, 11% and 13% of our revenue during the years ended December 31, 2016, 2015 and 2014, respectively. The Florida facilities represented approximately 13%, 15% and 14% of our revenue during the years ended December 31, 2016, 2015 and 2014, respectively.

In addition, our surgical hospital in Idaho Falls, Idaho represented 20%, 19% and 17% of our revenue during the years ended December 31, 2016, 2015 and 2014, respectively. This surgical hospital also provides aneillary services, including physician practices, radiation oncology and anesthesia services. If there were an adverse regulatory, conomic or other development in any of the states in which we have a higher concentration of facilities, including Idaho, our case volumes could decline in such states or there could be other unanticipated adverse impacts on our business in those states, which could have a material adverse effect on our business, prospects, results of operations and financial condition.



If any of our existing healthcare focilities lose their accreditatian status or any of our new facilities foil to receive accreditation, such facilities could become ineligible to receive reimbursement under Medicare or Medicaid or other third-party payors.

The construction and operation of healthcare facilities are subject to extensive federal, state and local regulation relating to, among other things, the adequacy of medical care, equipment, personnel, operating policies and procedures, fire prevention, rate-setting and compliance with building codes and environmental protection. Additionally, such facilities are subject to periodic inspection by government authorities and accreditation organizations to assure their continued compliance with these various standards.

All of our facilities are deemed certified, meaning that they are accredited, properly licensed under the relevant state laws and regulations and certified under the Medicare program or are in the process of applying for such accreditation, licensing or certification. The effect of maintaining certified facilities is to allow such facilities to participate in the Medicare and Medicaid programs. We believe that all of our facilities are in material compliance with applicable federal, state, local and other relevant accreditation and certification regulations and standards. However, should only of our healthcare facilities lose their deemed certified status and thereby lose eertification under the Medicare or Medicaid programs, such facilities would be unable to receive reimbursement from either or both of those programs, and possibly from other third-party payors, and our business could be materially adversely affected.

Certain of our partnership and operating agreements contain provisions giving rights to our partners and other members that may be adverse to our interests.

Certain of the agreements governing the limited partnerships ("LPs"), general partnerships ("GP") and limited liability companies ("LLCs") through which we own and operate our facilities contain provisions that give our partners or other members rights that may, in certain circumstances, be adverse to our interests. These rights include, but are not limited to, rights to purchase our interest in the partnership or LLC, rights to require us to purchase the interests of our partners or other members, nr rights requiring the consent of our partners and other members prior to nur transferring our ownership interest in a facility or prior the change in control of us or certain of our subsidiaries. With respect to these purchase rights, the agreements generally include a specified formula or methodology to determine the applicable purchase price, which may or may not reflect fair market value.

Additionally, many of our partnership and operating agreements contain restrictions on actions that we can take, even though we may be the general partner or the managing member. Examples of these restrictions include the rights of our partners and other members to approve the sale of substantially oll of the assets of the partnership or LLC, to dissolve the partnership nr LLC, to appoint a new or additional general partner or managing member and to amend the partnership or operating agreements. Many of our agreements also restrict our ability in certain instances to compete with our existing facilities or with our partners. Where we hold only a limited partner or a non-managing member interest, the general partner or managing member may take certain actions without our consent, although we typically have certain protective rights to approve major decisions such as the sale of substantially all nf the assets of the entity, dissolution of the partnership or LLC and the amendment of the partnership or operating agreement. These management and governance rights held by our partners and nther members limit and restrict our ability to make unilateral decisions about the onanagement and operation of the facilities without the approval of our partners and nther members.

We may have a special legol responsibility to the bolders of ownership interests in the entities through which we own nur facilities, which may conflict with, and prevent us from acting solely in, and own best interests or the interests of our stockholders.

We generally hold our ownership interests in facilities through limited or general partnerships, LLCs or limited liability partnerships ("LLPs") in which we maintain an ownership interest along with physicians and, in some cases, physicians and health systems. As general partner and manager of most of these entities, we may have a special responsibility, knnwn as a fiduciary duty, to manage these entities in the best interests of the other owners. We also have a duty to operate our business for the benefit of nur stockholders. As a result, we may encounter conflicts between our responsibility to the other owners and nur responsibility to our stockholders. For example, we have entered into management agreements to provide management services to our surgical facilities in exchange for a fee. Disputes may arise as to the nature of the services to be provided or the amount of the fee to be paid. In these cases, we may be obligated to exercise reasonable, good faith judgment to resolve the disputes and may not be free to at solely in our own best interests in the stockholders best interest, Disputes may also arise between us and our physician investors with respect to a particular business decision or regarding the interpretation of the provisions of the applicable partnership or limited liability company agreement. We seek to avoid these disputes but have not implemented any measures to resolve these conflicts if they arise. If we are unable to resolve a dispute on terms favorable or satisfaetory to us, it enuld have a nuterial adverse effect on our business, prospects, results of operations and financial condition.

Growth of patient receivables or deterioration in the ability to collect an these accounts, due to changes in economic cooditions or otherwise, could have a material adverse effect an our husiness, prospects, results of operations and financial condition.

The current practice of providing medical services in advance of payment or, in many cases, prior to assessment of nbility to pay for such services, may have significant negative impact on our revenue, bad debt expense and cash flow. We bill numerous and varied payors, such as self-pay patients, managed care payors and Medicare and Medicaid. These different payors typically have different billing requirements that must be satisfied prior to receiving payment for services rendered. Reimbursement is typically conditioned on our documenting medical necessity and correctly applying diagnosis codes. Incorrect or incomplete documentation and billing information could result in non-payment for services rendered. The primary collection risks with respect to our patient receivables relate to patient accounts for which the primary third-party payor has paid the amounts covered by the applicable agreement, but patient responsibility amounts (deductibles and co-payments) remain outstanding.

Additional factors that could complicate our billing include:

- disputes between payors as to which party is responsible for payment;
- failure of information systems and processes to submit and collect claims in a timely manner;

27

- variatian in coverage far similar services among various payors;
- the difficulty of adherence to specific compliance requirements, diagnosis codiog and other procedures mandated by various payors; and
- failure to obtain proper physician credentialing and documentatian in order to bill various payors.

We provide for bad dehts principally based upon the type of payor and the age of the receivables. Our allowance for doubtful accounts at December 31, 2016 and 2015, represented 12% and 9% of our accounts receivable balance, respectively. Due to the difficulty in assessing future trends, including the effects of changes in conomic conditions, we could be required to increase our provision for doubtful accounts. An increase in the amount of patient receivables or a deterioration in the collectability of these accounts could have a material adverse effect on our business, prospects, results of operations and financial condition.

We depend on our senior management, and we may be adversely affected if we lose any member of our senior management.

Because our senior management has been key to our growth and success, we are highly dependent on our senior management, including Michael Doyle, our Chief Executive Officer, and Teresa Sparks, our Executive Vice President and Chief Financial Officer. We do not maintain "key man" life insurance policies oo any of our officers. Competition for senior management generally, and within the healthcare industry specifically, is intense and we may not be able to recruit and retain the personnel we need if we were to lose an existing member of senior management. Because our senior management has contributed greatly to our growth since inceptiun, the loss of key management personnel, without adequate replacements, or our inability to attract, retain and motivate sufficient numbers of qualified management personnel could have a material adverse effect on our financial condition and results of operations.

The loss of certain physicians can have a disproportionate impact on certain of our facilities.

Generally, the top referring physicians within each of our facilities represent a large share of our revenue and admissions. The loss of one or more of these physicians, even if temporary, could cause a material reduction in our revenue, which could take significant time to replace given the difficulty and cost associated with recruiting and retaining physicians.

We may write-off intangible assets, such as goadwill.

As a result of purchase accaunting for our various acquisition transactions, our balance sheet at December 31, 2016 contained intangible assets designated as either goodwill or intangibles totaling approximately \$1.6 billion in goodwill and approximately \$48.0 million in intangibles. Additional acquisitians that result in the recognition of additional intangible assets would cause an increase in these intangible assets. On an ongoing basis, we evaluate whether facts and circumstances indicate any impairment of the value of intangible assets. As circumstances change, we cannot assure you that the value of these intangible assets will be required to write-off the impaired portion of intangible assets, which could have a material adverse effect on our results of operations in the period in which the write-off occurs.

Our substantial leverage could adversely affect our ability ta raise additional capital to fund our aperations, limit nur ability to react to changes in the economy or our industry, expose us to interest rate risk to the extent of our variable rate debt and prevent us from meeting our obligations under aur outstanding indebtedness.

As of December 31, 2016, we had total indebtedness of approximately \$1.0 billion under our \$950.0 million senior secured first lien term loan (the "First Lien Term Loan"), which includes \$150.0 million under a revalving credit facility (the "Revolver") of which approximately \$61.9 million was available, and \$400.0 million senior unsecured notes (the "Senior Unsecured Nates" and, logether with the First Lien Term Loan and the Revolver, the "Term Loans and Revolving Facility"), where our subsidiary, Surgery Center Holdings, Inc., is the borrower. In addition, subject to the restrictions in our Term Loans and Revolving Facility, we may incur significant additional indebtedness, which may be secured, from time to time, which could have important consequences, including:

- making it more difficult for us to satisfy our obligations with respect to our indebtedness, and any failure to comply with the obligations under any of our debt
 instruments, including restrictive covenants, could result in an event of default under such instruments;
- making us more vulnerable to adverse changes in general economic, industry and competitive conditions and adverse changes in government regulation;
- limiting cash flow available for general corporate purpases, including capital expenditures and acquisitions, because a substantial portion of our cash flow from operations
 must be dedicated to servicing our debt;
- · limiting our ability to obtain additional debt financing in the future for working capital, capital expenditures or acquisitions;
- · limiting our flexibility in reacting to competitive and other changes to our industry and economie conditions generally; and
- exposing us to risks inherent in interest rate fluctuations because some of our borrowings will be at variable rates af interest, which could result in higher interest expense in the event af increases in interest rates.

Our ability to pay or ta refinance our indebtedness will depend upon our future operating performance, which will be affected by general economic, financial, competitive, legislative, regulatory, business and other factors beyond our control.

Restrictive covenants in our debt instruments may adversely affect us.

Our Term Loans and Revolving Facility contain various covenants that limit, among other things, our ability and the ability of our restricted subsidiaries to:

incur additional indebtedness;

- make certain distributions, investments and other restricted payments;
- dispose of our assets;
- grant liens on our assets;
- engage in transactions with affiliates;
- merge, consolidate or transfer substantially all of our assets; and
- make payments to us (in the case of our restricted subsidiaries).

In addition, our Term Loans and Revolving Facility contain other and more restrictive covenants, including covenants requiring us to maintain specified financial ratios triggered in certain situations and to satisfy other financial condition tests. Our ability ta meet those financial ratios and tests can be affected by events beyond our control, and we cannot assure you that we will continue to meet those tests. A breach of any of these covenants could result in a default under our Term Loans and Revolving Facility. Upon the occurrence of an event of default under our Term Loans and Revolving Facility, the lenders could elect to declare all amounts outstanding under our Term Loans and Revolving Facility, the lenders could elect to declare all amounts outstanding under our Term Loans and Revolving Facility. If our there collateral granted to them to secure that indebtedness. We have pledged substantially all of our assets, other than assets of our non-guarantor subsidiaries, as security under our Term Loans and Revolving Facility and er our assets of our non-guarantor subsidiaries, as security under our Term Loans and Revolving Facility and our other indebtedness.

We cannot assure you that our business will generate sufficient cash flow from operations, that currently anticipated revenue growth and operating improvements will be realized or that future borrowings will be available to us under our Term Loans and Revolving Facility in amounts sufficient to enable us to pay our indebtedness, or to fund our other liquidity needs. If we are unable to meet our debt service obligations or fund our other liquidity needs, we could attempt to restructure or refinance our indebtedness or seek additional equity capital. We cannot assure you that we will be able to accomplish those actions on satisfactory terms, if at all.

Despite our current indebtedness levels, we and our subsidiaries may still be able to incur substantially mare debt, which could further exacerbate the risks associated with our substantial leverage.

We and our subsidiaries may be able to incur substantial additional indebtedness in the future, including secured indebtedness. Although the credit agreements governing our Term Loans and Revolving Facility contain restrictions on the incurrence of additional indebtedness, these restrictions are subject to a number of significant qualifications and exceptions, and the indebtedness incurred in compliance with these restrictions could be substantial. In addition, as of December 31, 2016 we had approximately \$61.9 million available for additional borrowings under our Revolver, all of which is permitted to be incurred under the credit ogreement governing our Term Loans and Revolving Facility. If new debt is added to aur or our subsidiaries' current debt levels, the related risks that we face would be increased.

To service nur indebtedness, we will require a significant amount af cash. Our ability to generate cash depends on many factors beyond our control, and any failure ta meet our debt service obligations could have a material adverse effect on aur business, prospects, results of operations and financial conditian.

Our ability to pay interest on and principal of our debt obligations principally depends upon our operating performance. As a result, prevailing economic conditions and financial, business and other factors, many of which are beyond our control, will affect our ability to make these payments.

In addition, we conduct our operations through our subsidiaries. Accordingly, repayment of our indebtedness is dependent on the generation of cash flow by our subsidiaries rnd their ability to make such eash available ta us by dividend, debt repayment or otherwise. Our subsidiaries may not be able to, or may not be permitted to, make distributions to enable us to make payments in respect of our indebtedness. Each of our subsidiaries is a distinct legal entity and, uader certain circumstances, legal and contractual restrictions may limit our ability to obtain cash from our subsidiaries. In particular, the constituent documents governing many of our non-wholly owned subsidiaries limit, under certain eircumstances, our ability to access the cash generated by those subsidiaries in a timely manner.

If we do not generate sufficient cash flow from operations to satisfy our debt service obligatians, we may have to undertake alternative financing plans, such as refinancing or restructuring our indebtedness, selling assets, reducing or delaying capital investments or capital expenditures or seeking to raise additional capital. Our ability to restructure or refinance our debt, if at all, will depend on the condition of the capital markets and our financial condition at such time. Any refinancing of our debt could be at higher interest rates and may require us to comply with more oncrous covenants, which could further restrict our business operations. In addition, the terms n f existing or future debt instruments may restrict us from adopting some of these alternatives. Our inability to generate sufficient cash flow to satisfy our debt service obligations, or to refinance our obligations at all or on commercially reasonable terms, could affect our ability to satisfy our debt obligations and have a material adverse effect on our business, prospects, results of operations and financial condition.

We are a halding company with no operations of our own.

We are a holding company, and our ability to service our debt is dependent upon the earnings from the business conducted by our subsidiaries that operate the surgical facilities. The effect of this structure is that we depend on the earnings of our subsidiaries, and the distribution or payment to us of a portion of these earnings to meet our obligations, including those under our Term Loans and Revolving Facility and any of our other debt obligations. The distributions of those earnings or advances or other distributions of funds by these entities to us, all of which are contingent upon our subsidiaries' earnings, are subject to various business considerations. In addition, distributions by our subsidiaries to statutnry restrictions, iacluding state laws requiring that such subsidiaries be solveat, or contractual restrictions. Some of our subsidiaries may become subject to agreements that restrict the sale of assets and significantly restrict or prohibit the payment of dividends or the making of distributions, loans or other payments to stockhulders, partners or members.

We make significant loans to, and are generally liable for debts and other obligations of, the partnerships and limited liability companies that own and operate some of our surgical facilities.

We own and operate our surgical facilities through limited partnerships and limited liability companies. Local physicians, physician groups and healthcare systems also own an interest in all but three of these partnerships and limited liability companies. In the partnerships in which we are the general partner, we are liable for 100% of the debts and other obligations of the partnership, even if we do not own all of the partnership interests. For some of our surgical facilities, indebtedness at the partnership level is funded through intercompany loans that we provide. At December 31, 2016, our intercompany loans totaled \$20.7 million. Through these loans we have a security interest in the partnership's or limited liability company's assets. However, our financial condition and results nf operations would be materially adversely affected if our surgical facilities are unable to repay these intercompany loans, or such loans are challenged under certain health care laws. Additionally, at December 31, 2016, our global intercompany note, which we use to transfer debt balances between our subsidiaries, had a zero balance.

Our Term Loans and Revolving Facility allow us to borraw funds that we can lend ta the partnerships and limited liability companies in which we own an interest. A lthough most of our intercompany loans are secured by the assets of the partnership or limited liability company, the physicians and physician groups that own an interest in these partnerships and limited liability companies generally do not guarantee a pro rata amount of this debt or the obligations of these partnerships and limited liability companies.

From time to time, we may guarantee our pro-rata share of the third-party debts and other obligations of many of the non-consolidated partnerships and limited liability companies in which we own an interest, subject to a limit provided in our credit agreements. In most instances of these guarantees, the physicians and/or physician groups have also guaranteed their pro-rata share of the indebtedness to secure the financing.

Our variable rate indebtedness subjects us to interest rate risk, which could cause our indebtedness service obligations to increase significantly.

Borrowings under our First Lien Term Loan and Revolving Facility are at variable rates of interest and expose us to interest rate risk. If interest rates increase, our debt service obligations on variable rate indebtedness would increase even though the amount borrowed remained the same, and our net income and cash flows, including eash available for servicing our indebtedness, would correspondingly decrease.

Any refinancing of our debt could be at higher interest rates and may require us to comply with more onerous covenants, which could further restrict our business operations.

Our First Lien Term Loan is a senior secured first lien obligation of Surgery Center Holdings, Inc. and is guaranteed on a senior secured first priority basis and secured by substantially all of the assets, including pledges of equity interests, of Surgery Center Holdings, Inc., SP Holdco I, Inc. and the subsidiary guarantors described in the documentation, which are comprised of material wholly-owned non-excluded subsidiaries of Surgery Center Holdings, Inc.

The Company has the option of classifying the First Lien Term Loans and borrowings under the Revolver as either ABR loans or ED loans. The interest base rate on an ABR loan is equal to the greatest of (a) the Prime Rate in effect on such day, (b) the Federal Funds Effective Rate in effect on such day plus 0.50%, and (c) the Adjusted LIBO Rate for an ED Borrowing with a one-month interest period plus 1.00%; provided that, solely with respect to the First Lien Term Loans, the base rate shall not be less than 2.00% per annum. The interest base rate on an ED laan is equal to (x) the LIBO Rate for such Euradollar borrowing in effect for such Interest Period divided by (y) One minus the Statutory Reserves (if any) for such Eurodollar Borrowing for such interest period; provided that, solely with respect to the First Lien Term Loans, the rate shall not be less than 1.00% per annum. Accrued interest is payable in arrears on a quarterly basis.

We may be limited in our ability to utilize, or may not be able to utilize, net operating loss carryforwards to reduce our future tax liability.

As of December 31, 2016, we had U.S. federal net operating loss ("NDL") carryforwards of approximately \$390.6 million and state NOL carryforwards of approximately \$542.7 million, which may be limited annually due to certain change in ownership provisions of Section 382 of the Internal Revenue Code of 1986, as amended (the "Code"). In addition, as a result of the Symbion acquisition, approximately \$179 million in NOL carryforwards are subject to an annual Section 382 base limitation of \$4.9 million, and, as a result of the Novamed acquisition, approximately \$17 million in NOL carryforwards are subject to an annual Section 382 base limitation of \$4.9 million. These limitations, when combined with amounts allowable due to net unrecognized built in gains, are not expected to impact the realization of the deferred tax assets associated with these NOLs. Our federal NOL carryforwards will begin to expire in 2025 and will completely expire in 2036, and uur state NOL carryforwards will begin to expire in 2017 and will completely expire in 2036. Future ownership changes may subject uur NOL carryforwards to further annual limitations, which could restrict our ability to use them to offset our taxable income in periods following the ownership changes.

We cotered into a tax receivable agreement that will require us to pay to the pre-IPO owners of Surgery Center Holdings, LLC (the "Pre-IPO Owners") for certain tax benefits, including for tax benefits attributable to pre-IPO NOLs, which amounts are expected to be material.

On September 30, 2015, Surgery Partners, Inc. became the direct parent and sole member of Surgery Center Holdings, LLC (the "Reorganization"). We indirectly acquired favorable tox attributes in connection with the Reorganization. These tax attributes would not be available to us in the absence of the consummation of the Reorganization. As part of the Reorganization, we entered into a tax receivable agreement (the "TRA") under which generally we will be required to pay to the Pre-IPO Owners 85% of the eash savings, if any, in U.S. federal, state or local tax that we actually realize (or are doemed to realize in certain circumstances) as a result of (i) certain tax attributes, including NOLs, capital losses, churinable deductions, alternative minimum tax credit carryforwards and federal and state tax credits af Surgery Center Holdings, Inc. and its affiliates relating to taxable years ending m or before the date of the Reorganization (calculated by assuming the taxable year of the relevant entity closes on the date of the Reorganization) that are or become

owned subsidiaries as a result of the Reorganization, and (ii) tax benefits attributable to payments made under the TRA. Under the TRA, generally we will retain the benefit of the remaining 15% of the applicable tax savings. See "Management's Discussion and Analysis of Financial Condition and Results of Operations-Income Taxes and Tax Receivable Agreement."

The actual utilization of the tax attributes that are the subject of the TRA, as well as the timing nf any payments under the TRA, will vary depending upon a number of factors, including the amount, character and tining nf our and our subsidiaries' taxable income in the future, our use of NOL curryforwards and the portion of our payments under the TRA constituting imputed interest. Limitations on the use of the NOLs may apply, including limitations under Section 382 of the Code.

Payments under the TRA are not conditioned on the Pre-IPO Owners continuing th own shares of our common stock. Payments under the TRA are expected to give rise to certain additional tax benefits attributable to deductions for imputed interest. Any such benefits are the subject of the TRA and will increase the amounts due thereunder. In addition, the TRA provides for interest, at a rate equal to LIBOR plus 300 basis points, accrued from the due date (without extensions) of the corresponding federal, state or local tax return to the date of payment specified by the TRA. Payments under the TRA will be based on the tax reporting positions that we determine, consistent with the terms of the TRA. We will not be reimbursed for any payments previously made uader the TRA if the utilization of any tax attributes that are the subject of the TRA are subsequently disallowed; if it is determined that excess payments have been made under the TRA, certain future payments, if any, ntherwise to be made will be reduced. As a result, in certain circumstances, payments could be made under the TRA in excess of the benefits that we catually realize in respect of the attributes to which the TRA relates.

We expect the payments we will be required to make under the TRA will be substantial. It is also pnssible we will be required to make withtuilding tax payments in respect nf one nr more Pre-IPO Owners. Because we are a holding company with no operations nf our own, our ability to make payments under the TRA is dependent on the ability of our subsidiaries to make distributines to us. The TRA restricts our and our subsidiaries' ability in enter into any agreement or indenture that would restrict nr encumber our ability to make payments under the TRA. The the extent that we are unable to make payments under the TRA, and such inahility is a result of the terms of credit agreements and other debt documents that are materially more restrictive than those existing as of the date of the TRA, such payments will be deferred and will accrue interest at a rate of LIBOR plus 500 basis points until paid. If the terms of such credit agreements and other debt documents cause us to be unable to make payments under the TRA and such terms are not materially more restrictive than those existing as of the TRA, such payments will be deferred and will accrue interest at a rate of LIBOR plus 300 basis points until paid. If the terms are not materially more restrictive than those existing as nf the date of the TRA, such payments will be deferred and will accrue interest at a rate of LIBOR plus 300 basis points until paid. There can be no assurance that we will be able to finance our obligations under the TRA in a manner that does nnt adversely affect nur working capital and growth requirements.

The TRA contains provisions that require, in certain cases, the acceleration of payments under the TRA to the Pre-JPO Owners, or payments which may significantly exceed the actual henefits we realize in respect of the tax attributes that are the subject of the TRA.

The terms of the TRA will, in certain circumstances, including certain changes of control, divestitures, ar breaches of any material obligations under it (such as a failure to make any payment when due, subject to a specified cure period), provide for our (or our successor's) obligations under the TRA to accelerate and become payable in a lump sum amount equal to the present value of the anticipated future tax benefits calculated based on certain assumptions, including that we would have at such time sufficient taxable income to fully utilize the tax attributes that are the subject of the TRA. Additionally, if we or any of our subsidiaries transfers any asset to a corporation with which we do not file a consolidated tax return, we will be treated as having sold that asset in a taxable transaction for purposes of determining certain amounts payable pursuant to the TRA. As a result of the foregoing, (i) we could be required to make payments under the TRA that are greater than or less than the specified percentage of the anticipated future tax savings, which payment may be made years in advance of the calculation of such future benefits, if any such benefits are ever realized. In these situations, our obligations under the TRA could have a substanial oegative impact no our liquidity and could have the effect of adversely affecting our working capital and growth, and of delaying, deferring or preventing certain mergers, asset sales, other forms of business combinations or other changes of control.

Unanticipated changes in effective tax rates or adverse outcames resulting from examination of our incame ar other tax returns cauld adversely affect our financial candition and results of operations.

We are subject in income taxes in the United States, and our domestic tax liabilities are subject in the ullocation of expenses in differing jurisdictions. Our future effective tax rates could be subject in volatility or adversely affected by a number of factors, including:

- changes in the valuation of our deferred tax assets and liabilities;
- expected timing and amount of the release of any tax valuation allowances;
- tax effects nf equity-based compensation;
- ensts related to intercompany restructurings;
- changes in tax laws, regulations or interpretations thereof; or
- lower than anticipated future earnings in jurisdictions where we have lower statutory tax rates and higher than anticipated future earnings in jurisdictions where we have higher statutory tax rates.

In addition, we may be subject in audits of our income, sales and other transaction taxes by U.S. federal, state and incal authorities. Outcomes from these audits could have an adverse effect on our financial condition and results of operations.

Our facilities may be adversely imported by weather and other factors beyond our control, and disruptions in our disaster recovery systems or management continuity planning could limit our obility to operate our business effectively.



The financial results of our facilities may be negatively impacted by adverse weather conditions, such as tornadoes, earthquakes and hurricanes, or other factors beyond our control, such as wildfires. These weather conditions or other factors could disrupt patient scheduling, displace our patients, employees and physician partners and force certain of our facilities to class temporarily or for an extended period of time. In certain markets, we have a large concentration of surgery centers that may be simultaneously affected by adverse weather condition or events beyond our control.

While we have disaster recovery systems and business continuity plans in place, any disruptions in our disaster recovery systems or the failure of these systems to operate as expected could, depending on the magnitude of the problem, adversely affect our operating results by limiting our capacity to effectively monitor and control our operatinns. Despite our implementation of a variety of security measures, our technology systems could be subject to physical or electronic break-ins, and similar disruptions from unauthorized tampering or weather related disruptions where our headquarters is located. In addition, in the event that a significant number of our management personnel were unavailable in the event of a disoster, our ability to effectively conduct business could be adversely affected.

Risks Related to Government Regulation

We cannot predict the effect that healthcare reform and other changes in government programs may have an aur business, financial condition or results of operations.

The Patient Protection and Affordable Care Act, as amended by the Health Care and Education Reconciliation Act of 2010, or collectively, the Affardable Care Act, dramatically alter the United States healthcare system and are intended to decrease the number of uninsured Americans and reduce overall healthcare costs. The Affordable Care Act attempts to achieve these goals by, among other things, requiring most Americans to obtain health insurance, expanding Medicare and Medicaid eligibility, reducing Medicare and Medicaid payments, expanding the Medicare program's use of value-based purchasing programs, tying hospital payments to the satisfaction of certain quality criteria, and bundling payments to hospitols and other providers. The Affordable Care Act also contains a number of measures that are intended to reduce fraud and abuse in the Medicare and Medicaid programs, such as requiring the use of Recovery Audit Contractors ("RACs") in the Medicaid program expanding the scope of the federal False Claims Act and generally prohibiting physician-owned hospitals from adding new physician owners or increasing the aumber of beds and nperating rooms for which they are licensed. The Affordable Care Act and funding for enforcement. Since their enactment, the Affordable Care Act has been subject to a number of challenges to its constitutionality. On June 28, 2012, the United States Supreme Court upheld challenges to the constitutionality of the "individual mandate" provision, which generally requires all individuals to purchase healthcare insurance or pay a penalty, but struck down as uncanstitutinnal the provision that would have allowed the federal government to revoke all federal Medicaid funding to any state that did not expand its Medicaid program. As a result, many states have refused to extend Medicaid eligibility to more individuals as envisioned by the law. Other legal challenges are pending.

Initiatives in repeat the A ffordable Care Act, in whole or in part, to delay elements of implementation or funding, and to offer amendments or supplements to multify its provisions have been persistent and may increase as a result of the 2016 election. The ultimate outcomes of legislative attempts to repeal or amend the Alfordable Care Act and legal challenges to the Affordable Care Act are unknown. Results of recent Congressional elections and the change of Presidential administrations beginning in 2017 could create a political environment in which substantial portions of the Affordable Care Act are repealed or revised. Specifically, President Donald Trump's 100 Day Action Plan ealls for full repeal of the Affordable Care Act and its replacement with health savings accounts, cross-states sales of health insurance, and modifications to staue-managed Medicaid programs. Nevertheless, prospects for rapid enactment of radical change in the health care regulatory landscape are not clear, and President Trump has indicated that certain provisions of the Affordable Care Act, such as provisions restraining the ability of insurers to deny or limit coverage based on pre-existing conditions or mandating that parents have the ability to extend insurance coverage to their children until they turn 26, should be preserved. On March 6, 2017, Republican leadership in the House of Representatives introduced legislation that would repeal substantial portions of the Affordable Care Act, including the individual mandate. The legislation would eliminate health care exchanges and would replace meanstested insurance premium subsidies with age-adjusted tax credits. The legislation would also timit federal funding available Care Act and my replacement or alternative programs may he created by any future legislation. Any such future repeal or replacement may have significant impact on the reinhursement for services competing with the services offered by the Company. Accordingly, there can be nn assurance that the adoption of any future f

Moreover, other legislative changes have also been proposed and adopted since the Affordahle Care Act was enacted. On August 2, 2011, the Budget Control Act of 2011, among other things, created measures for spending reductions by Congress. A Joiat Select Committee on Deficit Reduction, tasked with recommending a targeted deficit reduction of at least \$1.2 trillion for the years 2013 through 2021, was unable to reach required goals, thereby triggering the legislation's automatic reduction to several government programs. This included aggregate reductions to Medicare payments to providers of 2% per fiscal year, which went into effect on April 1, 2013 and, due to subsequent legislative amendments, will remain in effect through 2025 unless additional Congressional action is taken. On January 2, 2013, President Obama signed into law the American Taxpayer Relicf Act of 2012, which, among other things, further reduced Medicare payments to several praviders, including hnspitals, imaging centers and cancer treatment centers, and increased the statute of limitations period for the government to recover overpayments to providers from three tn five years. These new laws may result in additional reductions in Medicare and other health care funding, which could have a material adverse effect on our financial operations.

If we fail to comply with or otherwise incur liabilities under the numerous federal and state laws and regulations relating to the operation of our facilities, we could incur significant penalties or other costs or be required to make significant changes to our operations.

The healthcare industry is heavily regulated and we are subject to many laws and regulations at the federal, state and local government levels in the markets in which we operate. These laws and regulations require that our facilities meet various licensing, accreditation, certification and other requirements, including, but nat limited ta, those relating to:

- · ownership and control of our facilities;
- operating policies and procedures;
- qualification, training and supervision of medical and support persons;
- · pricing nf, hilling for and coding of services and properly handling overpayments, debt collection practices and the submission of false statements or claims;
- the necessity, apprupriateness and adequacy of medical care, equipment, personnel, aperating policies and procedures; maintenance and preservation of medical records;
- financial arrangements between referral sources and our facilities;
- the protection of privacy, including patient and credit card information;
- screening, stabilization and transfer of individuals who have emergency medical conditions and provision of emergency services;
- antitrust;
- building codes;
- workplace health and safety;
- licensure, certification and accreditation;
- fee-splitting and the corporate practice of medicine;
- handling of medication;
- confidentiality, data breach, identity theft and maintenance and protection of health-related and other personal information and medical records; and
- · environmental protection, health and safety.

If we fail or have failed to comply with applicable laws and regulations, we could subject ourselves to administrative, civil or criminal penalties, cease and desist orders, forfeiture of amounts owed and recoupment of amounts paid to us by governmental or commercial payors, loss of licenses necessary to operate and disqualification from Medicare, Medicaid and ather government-sponsored healthcare programs.

Many of these laws and regulations have not been fully interpreted by regulatory authorities or the courts, and their provisions are sometimes open to a variety of interpretations. Different interpretations or enforcement af existing or new laws and regulations could subject our current practices to allegatians of impropriety or illegality, or require us to make changes in our operations, facilities, equipment, personnel, services, capital expenditure programs or operating expenses to comply with the evolving rules. Any enforcement action against us, even if we successfully defend against it, could cause us to incur significant legal expenses and divert our management's attention from the operation of our business.

In pursuing our growth strategy, we may seek to expand our presence into states in which we do not currently operate. In new geographic areas, we may encounter laws and regulations that differ from those applicable to our current operations. If we are unwilling or unable to camply with these legal requirements in a cost-effective manner, we may be unable to expand into new geographic markets.

A number of initiatives have been propased during the past several years to reform various aspects of the healthcare system in the United States. In the future, different interpretations or enforcement of existing or new laws and regulations could subject our current practices to allegations of impropriety or illegality, or could require us to make changes in our facilities, equipment, personnel, services, capital expenditure programs and operating expenses. Io addition, some of the governmental and regulatory bodies that regulate us are considering or may in the future consider enhanced or new regulatory requirements. These authorities may also seek to exercise their supervisory or enforcement nuthority in new or more robust ways. All of these possibilities, if they occurred, could detrimentally affect the way we conduct our husiness and manage our capital, either of which, in turn, could have a material adverse effect on our business, prospects, results of operations and financial condition.

If laws governing the corporate practice of medicine ar fee-splitting change, we may be required to restructure some of our relationships, which may result in a significant loss of revenue and divert ather resources.

The laws of various states in which we operate or may operate in the future do not permit business corporations to practice medicine, to exercise control over or employ physicians who practice medicine or to engage in various business practices, such as fee-splitting with physicians (i.e., sharing in a percentage of professional fees). The interpretation and enforcement of these laws vary significantly from state to state. We provide management services to a physician network. If our arrangements with this network were deemed to violate state corporate practice of medicine, fee-splitting or similar laws, or if new laws are enacted rendering our arrangements illegal, we may be subject to eivil and/or criminal penaltics and could be required to restructure or terminate these arrangements, any of which may result in a significant loss of revenue and divert other resources.

If regulations change, we may be obligated to purchase some or all of the ownership of our physician partners or renegotiate some of our partnership and operating agreements with our physician partners and management agreements with surgical facilities.

Upon the occurrence of various fundamental regulatory changes or changes in the interpretation of existing regulations, we may be obligated to purchase all of the ownership of the physician investors in most of the partnerships or limited liability companies that own and operate oor surgical facilities. The purchase price that we would be required to pay for the ownership is typically based on either a moltiple of the surgical facility's EBITDA, as defined in our partnership and operating agreements with these surgical facilities, or the fair market value of the ownership as determined by a third-party appraisal. The physician investors in some of our surgical facilities can require os to porchase their interests in exchange for eash or shares of our common stock if these regulatory changes occur. In addition, some of our partnership agreements with our physician partners and management agreements with sorgical facilities require os to attempt to renegotiate the agreements upon the occurrence of various fundamental regulatory changes or changes in the interpretation of existing regulations and provide for termination of the agreements if renegntiations are not successful.

Regulatory changes that could create purchase or renegotiation obligations include changes that:

- make illegal the referral of Medicare or other patients to our surgical facilities by physician investors;
- create a substantial likelihood that cash distributions to physician investors from the partnerships or limited liability emphanics through which we operate our surgical facilities would be illegal;
- make illegal the ownership by the physician investors of interests in the partnerships or limited liability companies through which we own and operate our sorgical facilities; or
- require us to reduce the aggregate percentage of physician investor ownership in our hospitals.

We do not control whether or when any of these regulatory events might occur. In the event we are required to purchase all of the physiciaas' ownership, our existing capital resources would not be sufficient for us to meet this obligation. These obligations and the possible termination of nur partnership and management agreements would have a material adverse effect on our financial condition and resolts of operations.

Our revenue will decline if federal or state programs reduce our Medicare or Medicaid payments or if managed care companies reduce reimbursement amounts. In addition, the financial condition of payors and healtheare cost containment initiatives may limit nur revenue and profitability.

For the years ended December 31, 2016, 2015 and 2014, we derived approximately 40%, 38% and 35% of our revenue, respectively, from government payors, including Medicare and Medicaid programs. The Medicare and Medicaid programs are subject to statutory and regulatory changes, administrative rulings, interpretations and determinations concerning patient eligibility requirements, funding levels and the method of calculating payments or reimbursements, among other things; requirements for utilization review; and federal and state funding restrictions, any of which could materially increase or decrease payments from these government programs in the future, as well as affect the timing of payments to our facilities.

Additionally, the Budget Control Act of 2011 requires that Medicare reimbursement rates be reduced by 2%, which went into effect in April 2013 and, due to subsequent legislative mmendments to the statute, will remain in effect through 2025 unless additional Congressional action is taken.

We cannot predict whether these automatic spending reductions will be resended, extended or increased by future legislative action. If these automatic spending reductions are increased or extended, such action could adversely affect our business, results of operations and/or financial condition.

We are unable to predict the effect of future government healthcare funding policy changes on our operations. If the rates paid by governmental payors are reduced, if the scope of services covered by governmental payors is limited or if we, or one or more of our sorgical facilities, are excluded from participation in the Medicare, Medicaid m other government-sponsored healthcare programs, there could be a material adverse effect on our business, financial condition, results of operations or cash flows.

During the past several years, healthcare payors, such as federal and state governments, insurance companies and employers, have undertaken initiatives to revise payment methodologies and monitor healthcare costs. As part of their efforts to contain healthcare costs, payors increasingly are demanding discounted fee structures or the assumption by healthcare providers of all or a portion of the financial risk relating to paying for care provided, often in exchange fir exclusive or preferred participation in their benefit plans. We expect efforts to impose greater discounts and more stringent cost controls by government and other payors to continue, thereby reducing the payments we receive for our services.

By way of example, under the Medicare program, physician payments are updated on an annual basis according to a statutory formula. Because application of the statutory formula formula for the update factor would have resulted in a decrease in total physician payments for the past several years. Congress has intervened with interim legislation to prevent the reductions. In April 2015, however, the Medicare Access and CHIP Reauthorization Act of 2015, or MACRA, was signed into hw, which repealed and replaced the statutory formula for Medicare payment adjustments to physicians. MACRA provides a permanent end to the anoual interim legislative updates that had previously been necessary to delay or prevent significant reductions to payments under the Medicare Physician Fee Schedule. MACRA extended previous payment rates through June 30, 2015, with no 0.5% update for July 1, 2015 through December 31, 2015, and for each calendar year through 2019, after which there will be a 0% annual update cach year through 2025. In addition, MACRA requires the establishment of the Merit-Based Intentive Payment System ("MIPS"), beginning in 2019, under which physicians may receive performance-based payment incentives or payment reductions based on their performance with respect to elinical quality, resource use, clinical improvement activities and meaningful use of electronic health records. MACRA also requires for Medicare for Medicare Strvices ("CMS"), beginning in 2019, to provide incentive payments for physicians and other eligible professionals that participate in alternative payment medica. such as

accountable care organizatians, that emphasize quality and value over the traditional volume-based fee-for-service model. It is unclear what impact, if any, MACRA will have on our business and operating results, but any resulting decrease in payment may result in reduced demand for our services.

The amount of our provision for doubtful accounts is based on our assessments of historical collection trends, business and economic conditians, trends in federal and state governmental and private employer health coverage and other collection indicators. A continuation in trends that results in increasing the proportion of accounts receivable being comprised of uninsured accounts and deteriaration in the collectability of these accounts could adversely affect uur collections of accounts receivable, results of operations and eash flows. As enacted, the Affordable Care Act seeks to decrease, over time, the number of uninsured individuals. Specifically, the Affordable Care Act expands Medicaid eligibility and provides incentives to employers to offer and individuals to purchase health insurance. It is difficult to predict the full impact of the Affordable Care Act due to pending court challenges, legislative threats, implementation uncertainty, and its complexity.

Our surgical facilities do not satisfy the requirements for any of the safe harbors under the federal Anti-Kickback Statute. If n federal ar state agency asserts a different position or enacts new laws in this regard, we could he subject to criminal and civil penalties, lass of licenses and exclusion from governmental programs, which may result in a substantial lass af revenue.

The statute commonly known as the federal Anti-Kickback statute (the "Anti-Kickback Statute") prohibits the offer, payment, solicitation or receipt of any form of remuneration in return for referrals for items or services payable by Medicare, Medicaid, or any other federally funded healtheare program. Additionally, the Anti-Kickback Statute prohibits any form of remuneration in return for purchasing, leasing or ordering, or arranging for or recommending the purchasing, leasing or ordering of items or services payable by Medicare, Medicaid or any other federally funded healtheare program. The Anti-Kickback Statute is very broad in scope and many of its provisions have not been uniformly or definitively interpreted by existing case law or regulations. Moreover, several federal courts have held that the Anti-Kickback Statute can be violated if only one purpose (not necessarily the primary purpose) of a transaction is to induce or reward a referral of business, notwithstanding other legitimate purposes. In addition, a person or cnity does not need to have actual knowledge of the statute or specific intent to violate it in order to bave committed a violation. Moreover, the government may assert that a claim including items or services resulting from a violation of the federal Anti-Kickback Statute constitutes a false or fraudulent claim far purposes of the False Claims Act (discussed below). Vinlations of the Anti-Kickback Statute may result in substantial eivil or criminal penalties, including up to five years imprisonment and criminal fines of up to \$25,000 and civil penaltics of up to \$25,000 for each violation in such programs would have a material adverse effect on our business, prospects, results of operations and financial condition. In addition, many of the states in which we operate have also adopted laws, similar to the Anti-Kickback Statute, the prohibit payments to physicians in exchange for referrals, some of which apply regardless of the source of payment for care. These statutes typically impose crimi

In July 1991, the U.S. Department of Health and Human Services ("HHS"), issued final regulations defining various "safe harbors" under the Anti-Kickback Statute. Business arrangements that meet the requirements of the safe harbors are not treated as criminal violations under the Anti-Kickback Statute. Business arrangements that do not neet the safe harbor requirements do not necessarily violate the Anti-Kickback Statute, but may be subject to scrutiny by the federal government to determine compliance. Two of the original safe harbors issued in 1991 apply to business arrangements similar to those used in connection with our surgical facilities: the "investment interest" safe harbor and the "personal services and management contracts" safe harbor. However, the structure of the partnerships and limited liability companies operating our surgery centers and surgical hospitals, as well as our various business arrangements involving physician group practices, do not satisfy all of the requirements of either safe harbor.

On November 19, 1999, HHS promulgated final regulations creating additional safe harbor provisions, including a safe harbor that applies to physician ownership nf nr investment interests in surgery centers. The surgery center safe harbor protects four types of investment arrangements: (1) surgeon owned surgery centers; (2) single specialty surgery centers; (3) multi-specialty surgery centers; and (4) hospital/physician surgery centers. Each category has its own requirements with regard to what type of physician may be an investor in the surgery center. In addition to the physician investor, the categories permit an "unrelated" investor, who is a persnn or entity that is not in a position to provide items or services related to the surgery center or its investors. Our business arrangements with our surgical facilities typically consist of nue of our subsidiaries being an investor in each partnership or limited liability empany that owns the facility, io addition ta providing management and other services to the facility. Therefore, our business arrangements with our surgery centers, surgical hospitals and physician groups do not qualify far "safe harbor" protection from government review or prosecution under the Anti-Kickback Statute, however, we attempt to otherwise structure our surgery centers to fit as elosely as possible within the safe harbor. When a transaction or relationship does not fit within a safe harbor, it does not mean that an Anti-Kickback Statute violation has occurred; rather, it means that the facts and circumstances as well as the intent of the parties related to a specific

We employ dedicated marketing personnel whose job functions include the recruitment of physicians to perform surgery at our facilities. These employees are paid a base salary plus a productivity bonus. We believe our employment arrangements with these employees are consistent with a safe harbor provision designed to protect payments made to employees. However, a government agency or private party may assert a contrary position.

We also enter into lease agreements with physicians from time to time for the rental of space for our surgical facilities. We seek to structure these lease agreements so that they are in compliance with the Anti-Kiekback Statute safe harbor provision regarding real estate leases. However, a government agency or private party may assert a contrary position.



If any of our business arrangements with physicians or sales and marketing personnel were alleged or deemed to violate the Anti-Kickback Statute or similor laws, or if new federal or state laws were enacted rendering these arrangements illegal, it could have a material adverse effect on our business, prospects, results of operations and financial condition.

If we fail to comply with physician self-referral laws as they are currently interpreted or may be interpreted in the future, or if other legislative restrictions are issued, we could incur substantial monetary penalties and a significant inss of revenue.

The federal physician self-referral law, commonly referred to as the Stark Law, prohibits a physician from making a Medicare or Medicaid reimbursed referral for a "designated health service" to an entity if the physician or a member of the physician's immediate family has a "financial relationship" with the entity unless an exception applies. The list of "designated health services" under the Stark Law does not generally include ambulatory surgery services, but it does include services such as clinical laboratory services, and certain imaging services that may be provided and separately billed by an ASC. Under the current Stark Law and related regulations, services provided at on ASC nre not covered by the statute, even if those services include imaging, laboratory services or other Stark designated health services, provided that (i) the ASC does not bill for these services separately, or (ii) if the center is permitted to bill separately for these services, they are specifically exempted from Stark Law prohibitions. These are generally radiology and nther imaging services integral to performance of surgical procedures that meet certain requirements and certain outpatient prescription drugs. We believe that services provided at our facilities licensed as hnspitals are covered by the Stark Law, but referrals for such services provided by our managed physician network are covered by the Stark Law, but referrals for those services provided by our managed physician network are covered by the Stark Law, but referrals for those services services are exempt from the Stark Law, but referrals for such services execution." anong others. Our diagnostic lahoratory is also subject to the Stark Law, but we believe that certain services section." anong others. Our diagnostic lahoratory is also subject to the Stark Law, but we believe that we have structured our agreements with physicians so as to not violate the Stark Law and related regulations.

The Stark Law and similar state statutes are subject to different interpretations with respect to many important provisions. Violations of these self-referral laws may result in substantial civil or criminal penalties, including treble damages for amounts improperly claimed, civil monetary penalties of up to \$15,000 per prohibited service billed, up to \$100,000 per prohibited circumvention scheme and exclusion from participation in the Medicare and Medicaid and other federal and state healthcare programs. Violations of the Stark Law will also create liability under the federal False Claims Act. Exclusion of our ASCs or hospitals from these programs through judicial or agency interpretation of existing laws or additional legislative restrictions on physician ownership or investments in healthcare entities could result in a significant loss of reimbursement revenue. We cannot provide assurances that CMS will not undertake other rulemaking to address additional revisions to or interpretations of the Stark Law regulations. If future rules modify the provisions of the Stark Law regulations that are applicable to our business, nur revenue and profitability could be materially adversely affected and could require us to modify our relationships with nur physician and healthcare system partners.

Federal law restricts the ability of our surgical hospitals to expand surgical capacity.

The Stark Law includes an exception that permits physicians to refer Medicare and Medicaid patients to hospitals in which they have an ownership interest if certain requirements are net. However, the Affordable Care Act dramatically curtailed this exception and prohibits physician ownership in hospitals that did not have a Medicare provider ogreement by December 31, 2010. This prohibition does not apply to any uf our five surgical hospitals, each of which had a Medicare provider agreement in place prior to December 31, 2010 and are therefore able to continue operating with their pre-IPO Ownership structure. Hnwever, the Affordable Care Act prohibits to a certain extent their ability to grow, because it prohibits such hospitals from increasing the aggregate number of inpatient beds, operating rooms and procedure rooms.

Companies within the healthcare industry continue to be the subject of federal and state audits and investigations, and we may be subject to such audits and investigations, including actions for false and other improper claims.

Federal ond state government agencies, as well as commercial payors, have increased their auditing and administrative, eivil and criminal enforcement efforts as part of numerous ongoing investigations of healthcare organizations. These audits and investigations relate to a wide variety of topics, including the following: cost reporting and billing practices; quality of care; funancial reporting; financial relationships with referral sources; and medical necessity of services provided. In addition, the Office of the Inspector General of the U.S. Department of Health and Human Services (the "OIG") and the U.S. Department of Justice ("DOJ") have, from time to time, undertaken national enforcement initiatives that focus on specific billiog practices or other suspected areas of abuse. In its 2013 Work Plan, the OIG stated its intention to review the safety and quality of care for Medicare beneficiaries having surgeries and procedures in ASCs and bospital outpatient departments. We have not received any material related audit letters to date.

The federal government is authorized to impose criminal, civil and administrative penalties on any person or entity that files a false claim for payment from the Medicare or Medicaid programs and other federal and state healthcare programs. Claims filed with private insurers can also lead to criminal and civil penalties, including, but not limited to, penalties relating to violations of federal mail and wire fraud statutes, as well as penalties under the aati-fraud provisions of the HIPAA (as defined below). While the criminal statutes are generally reserved fur instances of fraudulent intent, the federal government is applying its criminal, civil and administrative penalty statutes in an ever-expanding range of circumstances, including claiming payment for unaccessary services if the claimant merely should have known the services were unnecessary and claiming payment for low-quality services if the claimant should have known that the care was substandard. In addition, a violation of the Stark Law or the Amti-Kickback Statute can result in liability under the False Claims Act ("FCA").

Over the past several years, the federal government has investigated an increasing number of healthcare providers for potential FCA violations, which, among other things, prohibits a person from knowingly presenting, or causing to be presented, a false or fraudulent claim to the federal government. The statute defines "knowingly" to include not only actual knowledge of a claim's falsity, but also reckless disregard for or intentional ignorance of the truth or falsity of a claim. Violators of the FCA are subject to severe financial penalties, including treble damages and per claim penalties in excess of \$10,000. Because our facilities perform hundreds or thousands nf similar procedures each year for which they are paid by Medicare, and since the statute of limitations for such claims exteads for six years uader

normal eircumstances (and possibly as long as ten years in the event of failure to discover material facts), a repetitive billing error or cost reporting error could result in significant, material repayments and eivil or criminal penalties.

Moreover, another trend impacting healthcare providers is the increased use of the FCA, particularly by individuals who bring actinns under that law. Under the "qui tam," or whistleblower, provisions of the FCA, private parties may bring actions on behalf of the federal government. If the government intervenes and prevails in the action, the defendant may be required to pay three times the actual damages sustaiaed by the government, plus mandatory civil monetary penalties of between \$5,500 and \$11,000 for each false claim submitted to the government. These private parties, often referred to as relators, are entitled to share in any amounts recovered by the government through trial nr setlement. These qui tam cases are sealed by the court at the time of filing. The only parties privy to the information contained in the complaint are the relator, the federal government and the presiding court. It is possible that qui tam lawsuits have been filed against us and that we are unaware af such filings. Both direct enfarcement activity by the government and whistleblower lawsuits under the FCA have increased significantly in recent years; thus, the risk that we will have to defend a false claims action, pay significant fines ar be excluded from the Medicare and Medicaid programs has increased.

In addition, the Fraud Enforcement and Recovery Act of 2009 ("FERA") further expanded the scope of the FCA to ereate liability for knowingly and improperly avoiding or decreasing an obligation to pay money to the federal government and FERA, along with statutory provisinns found in the Acts, created federal False Claims Act liability for the knowing failure ta report and return an overpayment within 60 days of the identification of the overpayment ar, in certain cases, the date by which a corresponding cost report is due, whichever is later. Governmental authorities may challenge or serutinize our operations nr we may be the subject of a whistleblower lawsuit at any time. A determination that we have violated these laws could have a material adverse effect on our business, praspects, results of operations and financial conditian.

The Health Insurance Portability and Accountability Act of 1996, as amended by the Health Information Technalogy for Economic and Clinical Health Act of 2009 (the "HITECH Act"), and their implementing regulations (collectively referred to as "HIPAA") also created acw federal criminal statutes that prnhibit among other actions, knowingly and willfully executing, or attempting to execute, a scheme to defraud any healthcare benefit program, including private third-party payors, knowingly and willfully embezzling or stealing from a healthcare benefit program, willfully obstructing a criminal investigatian of a healthcare offense, and knawingly and willfully falsifying, concealing or covering up a material fact or making any materially false, fictitious or fraudulent statement in connection with the delivery of or payment far healthcare benefits, items or services. Similar to the federal Anti-Kickback Statute, a person or entity does not need to have actual knowledge of the statute or specific intent to violate it in order to have committed a violation.

In addition, a person who offers or transfers to a Medicare or Medicaid beneficiary aay remuneration, includiag waivers of co-payments and deductible amounts (or any part thereof), that the person knows or should know is likely to influence the beneficiary's selection of a particular provider, practitioner or supplier of Medicare or Medicaid payable items or services may be liable for eivil monetary penaltics of up to \$10,000 for each wrongful act. Moreover, in certain cases, providers who routinely waive copayments and deductibles for Medicare and Medicaid beneficiaries can also be held liable under the Anti-Kiekback Statute and eivil False Clains Act, which can impose additional penalties associated with the wrongful act. Although this prohibition applies only to federal healthcare program beneficiaries, the routine waivers of copayments and deductibles offered to patients covered by commercial payors may implicate applicable state laws related to, among other things, unlawful schemes to defraud, excessive fees for services, torious interference with patient contracts and statutory or common law fraud. To the extent our patient assistance programs or other discount policies are found to be inconsistent with applicable laws, we may be required to restructure or discontinue such programs, or be subject to other significant penalties.

To enforce compliance with the federal laws, the DOJ has recently increased its serutiny of interactions between health care companies and health care providers, which has led to a number af investigations, prosecutions, convictions and settlements in the health care industry. Dealing with investigations can be time and resource consuming and can divert management's attention from the business. In addition, settlements with the DOJ ar other law enforcement agencies have forced healthcare providers to agree to additional compliance and reporting requirements as part of a consent decree or corporate integrity agreement. Any such investigation or settlement cauld increase our costs or otherwise have an adverse effect on our business.

We are also subject to various state laws and regulations, as well as contractual provisians with commercial payors that prohibit us fram submitting inaccurate, incorrect or misleading claims. We cannot be sure that none of aur surgical facilities' claims will ever be challenged. If we were found to be in violation of a state's laws or regulations, or of a commercial payor contract, we could be forced to discontinue the violative practice and be subject to recoupment actions, fines and eriminal penalties, which could have a material adverse effect on nur business, prospects, results of operations and financial condition.

All payors are increasingly conducting post-payment audits. For example, CMS has implemented the RAC program, involving Medicare claims audits nationwide. Under the program, CMS contracts with RACs on a contingency fee basis to conduct post-payment reviews to detect and correct improper payments in the fee-for-service Medicare program. The Affordable Cure Act expanded the RAC program's scope to include managed Medicare plans and to include Medicaid claims. In addition, CMS employs Medicaid Integrity Cantractors ("MICs") to perform post-payment audits of Medicaid claims and identify overpayments. The Affordable Care Act increases federal funding for the MIC program. In addition to RACs and MICs, the state Medicaid agencies ond other contractors have increased their review activities. We are regularly subject to these external audits and we also perform hoth interaal and third-party audits and monitoring.

For instance, recently HMS Federal Solutions, a MIC, completed an audit of one of our surgical hospitals for the periad July 1, 2009 through May 31, 2012 and determined an overpayment obligation in the amouat of approximately \$4.6 million based on its extrapolation of a statistical sampling of claims, as well as a civil monetary penalty in the amount of \$162,000, for a total amount owed to Idaho's Department of Health and Welfare, Medicaid Program Integrity Unit of approximately \$4.7 million for failure to comply with Medicaid rules by billing for (i) nnn-covered services, (ii) services provided by non-eligible providers, (iii) services not provided and (iv) unauthorized services. We have appealed the audit and are currently awaiting the result.



Although all other repayments requested to date as a result of RAC, MIC and ZPIC audits have not been material to our Company, we are unable to quantify the aggregate financial impact of these audits on our facilities given the pending appeals and uccertainty about the extent of future audits and whether the underlying conduct could be considered systemic. As such, the resolution of these audits could have a material adverse effect on our business, prospects, results of operations and financial condition.

Failure to comply with Medicare's conditions for coverage and conditions of participation may result in loss of program payment or other governmental sanctions.

To participate in and receive payment from the Medicare program, our facilities must comply with regulations promulgated by CMS. These regulatians, known as "conditions for coverage" for ASCs and "conditions of participation" for hospitals, set forth specific requirements with respect to, among other things, the facility's physical plant, equipment, personnel and standards of medical care. All of our surgery centers and surgical haspitals are certified to participate in the Medicare program. As such, these facilities are subject to on-site, unannounced surveys by state survey agencies working on behalf of CMS. Under the ASC survey process, the surveyors are becoming more familiar with expanded interpretive guidance and the updated ASC conditions for coverage, which may lead to an increased number of deficiency citations requiring remedy with appropriate action plans. Failure ta comply with Medicare's conditions far coverage or conditions of participation may result in loss of payment or other governmental sanctions, including termination from participation in the Medicare program. We have established ongoing quality assurance activities to monitor our facilities' campliance with these conditions and respond to surveys, but we cannot be sure that our facilities are or will always remain in full compliance with the requirements.

Our use and disclosure of personally identifiable information, including health information, is subject to federal and state privacy and security regulations, and our falince to comply with those regulations or to adequately secure the information we hald cauld result in significant liability ar reputational harm.

HIPAA as well as numerous other federal and state laws and regulations, govern the collection, disseminotion, use, privacy, security, confidentiality, integrity and availability of personally identifiable information ("PII"), including protected health information ("PII"). HIPAA applies national privacy and security standards for PHI to covered entities such as us. HIPAA requires covered entities to maintain policies and procedures governing PHI that is used or diselased, and to implement administrative, physical and technical safeguards to protect PHI, including PHI maintained, used and diselased in electronic form. These safeguards include teammate training, identifying "business associates" with whom we need to enter into HIPAA-compliant contractual arrangements and various other measures. Ongoing implementation and oversight of these measures involves significant time, effort and expense. While we undertake substantial efforts to secure the PHI we maintain, use and disclose in electronic form, a cyber-attack or other intrusion that bypasses our information security systems causing an information security breach, loss of protected health information ar other data subject to privacy laws or a material disruption of our operational systems could result in a material adverse impact on our business, alang with potentially substantial fines and penaltics. Ongoing implementation and oversight of these security measures involves significant time, effort and expense.

HIPAA also requires our surgical facilities to use standard transaction code sets and identifiers for certain standardized healthcare transactions, including billing and other claim transactions. We have undertaken significant efforts involving substantial time and expense to implement these requirements, and we anticipate that continual time and expense will be required to submit standardized transactions and to ensure that any newly acquired facilities can submit HIPAA-compliant transactions.

HIPAA requires covered entities to report breaches of unsecured protected health information to affected individuals without unreasonable delay and in no case later than 60 days after the discovery of the breach by the covered entity or its agents. Notification must also be made to HHS and, in certain situations involving large breaches, to the media. The HIPAA rules created a presumption that all non-permitted uses or disclosures of unsecured protected health information are breaches unless the covered entity establishes that there is a low probability the information has been compromised. HIPAA imposes mandatory eivil and criminal penalties for violations of its requirements ranging up to \$50,000 per violation, with a maximum eivil penalty of \$1.5 million in a calendar year for violations of the same requirement. However, a single breach incident can result in violations of multiple requirements, resulting in possible penalties well in excess of \$1.5 million. In addition, the HITECH Act authorized state attorneys general to bring eivil actions seeking either an injunction or durages in respanse to violations of HIPAA privacy and security regulations that threaten the privacy of state residents.

HIPAA also authorizes state attorneys general to briog civil actions seeking either an injunctian or damages in response to violations of HIPAA privacy and security regulations that threaten the privacy of state residents. While HIPAA daes nat create a private right of action allowing individuals to sue us in civil court for violatians of HIPAA's requirements, its standards have been used as a basis for the duty of care in state civil suits, such as those for negligence or recklessness in the handling of PHI. In addition, HIPAA mandates that the Secretary of HHS conduct periodic compliance audits of HIPAA covered entities such as us.

In addition, many states in which we operate may impose laws that are more protective of the privacy and security of PII than HIPAA. Where these state laws are more protective than HIPAA, we have in comply with their stricter provisions. Only some of these state laws impose fines and penalties upon violators, but some may afford private rights of action to individuals who believe their PII has been misused. California's patient privacy laws, for example, provide for penalties of up to \$250,000 and permit injured parties to sue for damages. Both state and federal laws are subject to modification or enhancement of privacy protection at any time. Our facilities will continue to rentain subject to modification or enhancement of privacy protection at any time. Our facilities will continue to rentain subject to modification, New health information is stude HIPAA. These statutes vary and could impose additional requirements on us and more severe penalties for diselosures of confidential health information. New health information standards could have a significant effect on the manner in which we do business, and the cost of complying with new standards could be significant. We may not remain in coorpliance with the diverse privacy requirements in all of the jurisdictions in which we do husiness. If we fail to comply with HIPAA or similar state laws, we could incur substantial eivil monetary or criminal penalties.



If we are unable to integrate and operate our information systems effectively nr implement new systems and processes, our operations could be disrupted.

Our operations depend significantly on effective information systems, which require continual maintenance, upgrading and enhancement to meet our operational needs. Any system failure that causes an interruption in service or availability of our systems could adversely affect operations or delay the collection of revenue. Moreover, we use the development and implementation of sophisticated and specialized technology to improve our profitability, our growth and acquisition strategy will require frequent transitions and integration of various information systems. If we are unable to properly integrate other information systems or expand our current information systems it may have an adverse effect on our ability to obtain new business, retain existing business and maintain or increase our profit margins and we could suffer, among other things, operational disruptions, disruptions in cash flows and increases in administrative expenses.

Information security risks have generally increased in recent years because of threats from malicious persons and groups, new vulnerabilities, the proliferation of new technologies and the increased sophistication and activities of perpetrators of cyber-attacks. A failure in or breach of our operational or information security systems as a result of cyber-attacks or information security breaches could disrupt our business, result in the loss, disclasure ar misuse of confidential or proprietary information, damage our reputation, increase our costs or lead to fines and financial losses. As a result, cyber security and the continued development and enhancement of the controls and processes designed to protect our systems, computers, software, data and networks from attack, damage or unauthorized access remain a priority for us. Although we believe that we have rnbust information security measures or to investigate and remediate any information security underabilities.

Efforts to regulate the construction, acquisitian or expansion of healthcare facilities could prevent us from acquiring additional surgical facilities, renovating our existing facilities or expanding the breadth of services we affer.

Some states require prior approval for the construction, acquisition or expansion of healthcare facilities or expansion of the services the theilities offer. In giving approval, these states consider the need for additional or expanded healthcare facilities or services, as well as the financial resources and operational experience of the potential new owners of existing healthcare facilities. In many of the states in which we currently operate, certificates of need must be obtained for capital expenditures exceeding a prescribed amount, changes in capacity or services offered and various other matters. The remaining states in which we now or may in the future operate may adopt similar legislation. Our costs of obtaining a certificate of need could be significant, and we cannot assure you that we will be able to obtain the certificates of need or other required approvals for additional or expanded surgical facilities or services in the future. In addition, at the time we acquire a surgical facility, we may agree to replace or expand the acquired facility. If we are unable to obtain required approvals, we may not be able to acquire additional surgical facilities, expand healthcare services we provide at these facilities or replace or expand acquired facilities.

If antitrust enforcement autharities enclude that our market share in any particular market is tno concentrated, that our ar our health system partaers' commercial payor contract negotiating practices are illegal, or that we other violate antitrust laws, we could be subject to enforcement actions that could have a material adverse effect on our business, prospects, results of aperations and financial condition.

The federal government and most states have enacted antitrust laws that prohibit certain types of conduct deemed to be anti-competitive. These laws prohibit price fixing, concerted refusal to deal, market monopolization, price discrimination, tying arrangements, acquisitions of competitors and other practices that have, or may have, an adverse effect on competition. Violations of federal or state antitrust laws caa result in various sanctions, including criminal and eivil penalties. A ntitrust enforcement in the healtheare industry is eurcently a priority of the Federal Trade Commission (the "FTC"). We believe we are in compliance with federal and state antitrust laws, but enurts or regulatory authorities may reach a determination in the future that could have a material adverse effect on our business, prospects, results of operations and financial condition.

The healthcare laws and regulation to which we are subject is constantly evalving and may change significantly in the future.

The regulation applicable to our business and to the healthcare industry generally to which we are subject is constantly in a state of flux. While we believe that we have structured our agreements and operations in material compliance with applicable healthcare laws and regulatians, there can be no assurance that we will be able to successfully address chaages in the current regulatory environment. We believe that our business operations materially comply with applicable healthcare laws and regulations. However, some of the healthcare laws and regulations applicable to us are subject to limited or evolving interpretations, and a review of our business or operations by a court, law enforcement or a regulatory authority might result in a determination that could have a material adverse effect on us. Furthermore, the healthcare laws and regulations applicable to us may be amended or interpreted in a manner that could have a material adverse effect on our business, prospects, results of operations and financial condition.

Risks Related to Our Common Stock

We are a "controlled company" within the meaning of NASDAQ rules and, therefore, we qualify for, and currently rely on, exemptions from certain corporate governance requirements. Our stockholders do not have the same protections afforded to stockholders of companies that are subject to such requirements.

As of December 31, 2016, H.I.G. Surgery Centers, LLC, an affiliate of H.I.G. Capital, LLC (collectively, our "H.I.G.") controlled a majority of the voting power of our outstanding common stock. As a result, we are a "controlled company" within the meaning of the corporate governance standards of NASDAQ. Under these rules, a company of which more than a majority of the voting power is held by an individual, group or another company is a "controlled company" and may elect not to comply with certain corporate governance requirements including:

· the requirement that a majority of the board of directors coasist of independent directors;

- the requirement that we have a mminating/corporate governance committee that is composed entirely of independent directors with a written charter addressing the committee's purpose and responsibilities; and
- the requirement that we have a compensation committee that is composed entirely of independent directors with n written charter addressing the committee's purpose and responsibilities.

As of December 31, 2016, we have availed ourselves of certain of these exemptions. As a result, we do not have a majority of independent directors and we do not have a nominating and corporate governance committee. Accordingly, our stockholders will not have the same protections afforded to stockholders of companies that are subject to all of the corporate governance requirements of NASDAQ.

There can be no assurance as to the period of time during which H.I.G. will maintain its ownership of our common stock.

H.I.G. has significant influence over us, including control over decisions that require the approval of stockholders, which could limit our stockholders' abdity to influence the auteome of key transactions, including a change of control.

As of December 31, 2016, we were controlled by H.I.G.. As of that time, H.I.G. beneticially owned 55% of our outstanding common stock. For as long as H.I.G. continues to beneficially own shares of common stock representing more than a majority of the voting power of our common stock, it will be able to direct the election of all of the members of our board of directors and could exercise a controlling influence over our business and affairs, including any determinations with respect to mergers or other business combinations, the acquisition or disposition of assets, the incurrence of indebtedness, the issuance of any additional common stock or other equity securities, the repurchase or redemption of common stock and the payment of dividends. Similarly, H.I.G. will have the power to determine matters submitted to a vote of our stockholders without the consent of our other stockholders, will have the power to prevent a change in our control and could take other actions that might be favorable to it. Even if H.I.G. ceases to beneficially own a majority of the voting power of our common stock, it will coatinue to be able to strongly influence or effectively control our decisions.

Additionality, H.I.G. is in the business of making investments in companies and may acquire and hold interests in businesses that compete directly or indirectly with us. H.I.G. may also pursue acquisition opportunities that may be complementary to our business, and, as a result, those acquisition opportunities may not be available to us.

Our stock price could be extremely volotile, and, as n result, our stockholders may not be able to resell their shares at or above the price paid for them.

The stock market in general has been bighly volatile. As a result, the market price of our common stock is likely to be similarly volatile, and investors in our common stock may experience a decrease, which could be substantial, in the value of their stock, including decreases unrelated to our operating performance or prospects, and could lose part or all of their investment. The price of our comman stock enuld be subject to wide fluctuations in response to a number of factors, including those described elsewhere in this report and others such as:

- variations in our operating performance and the performance of our coaspetitors;
- · actual or anticipated fluctuations in our quarterly or annual operating results;
- publication of research reports by securities analysts about us or our competitors or our industry;
- · announcements by us, our competitors or our vendors of significant contracts, acquisitions, joint marketing relationships, joint ventures ur capital communents;
- · our failure nr the failure of our competitors to meet analysts' projections or guidance that we or our competitors may give to the marker;
- additions and departures of key personnel;
- · strategic decisions by us or our competitors, such as acquisitions, divestitures, spin-offs, joint ventures, strategic investments or changes in business strategy;
- · the passage of legislation or other regulatory developments offecting us or our industry;
- speculation in the press nr investment community;
- changes in accounting principles;
- terrorist acts, acts of war or periods of widespread civil unrest;
- natural disasters and other calamities; and
- changes in general market and economic conditions.

In the past, securities class action litigation has often been initiated against companies fullowing periods of volatility in their stock price. This type of litigation could result in substantial costs and divert our management's attention and resources, and could also require us to make substantial payments to satisfy judgments or to settle litigation.

Future issuances of capital stack may dilute our stockholders' percentage ownership in us, which could reduce their influence over matters on which stockholders vote.

Our board of directors has the authority, without action or vote of our stockholders, to issue all or any part of our authorized but unissued shares of common stock, including shares issuable upon the exercise of options, or shares of our authorized but unissued preferred stock. Issuances of common stock or voting preferred stock would reduce our eurrent stockholders' influence over matters on which our stockholders vote and, in the case of issuances of preferred stock, would likely result in common stockholders' interest in us being subject to the prior rights of holders of that preferred stock.

Provisions in aur charter documents and Delaware law may deter takeover efforts that could be beneficial to stockholder value.

Oar certificate of incorporation and by-laws and Delaware law contain provisions that could toake it harder for a third party to acquire us, even if doing so might be beneficial to our stockhulders. These provisions include a classified buard of directors and limitations on actions by aur stockholders. In addition, our board of directors has the right to issue preferred stock without stockholder approval that could be used to diluce a potential hastile acquiror. Our certificate of incorporation also imposes some restrictions on mergers and other business combinations between us and any bolder of 15.0% or more of our outstanding common stock other than affiliates of H.I.G.. As a result, our stockholders may lose their ability to sell their stock for a price to excess of the prevailing market price due to these protective measures, and efforts by stockholders to chaoge the direction or management of the Company may be unsuccessful.

Our amended and restated certificate of incorporntian designates courts in the State of Delawarc as the sale and exclusive forum far certain types af actions and proceedings that may be initiated by our stockholders, which could limit our stockholders' ability to obtain a favorable judicial forum for disputes with us or our directors, officers or employees.

Our amended and restated certificate of incorparation provides that, subject to limited exceptions, the Court of Chancery of the State of Delaware will be the sole and exclusive forum for (i) any derivative action m proceeding brought on our hehalf, (ii) any action asserting a claim of breach of a fiduciary duty owed by any of our directors, officers or other employees to us or our statcholders, (iii) any action asserting a claim against us arising pursuant to any provision of the DGCL, our amended and restated certificate of incorporation or our amended and restated bylaws nr (iv) any other action asserting a claim against us that is governed by the internal affairs doctrine (each, a "Covered Proceediog"). In addition, our amended and restated certificate of incorporation provides that if any action the subject matter of which is a Cuvered Proceediog is filed in a court other than the specified Delaware courts without the approval of our board of directors (each, a "Foreign Action"), the claining party will be deemed to have consented to (i) the personal jurisdiction of the specified Delaware courts in connection with any action brought in any such eourts to enforce the exclusive forum provision described above and (ii) having service of process made upon such claining party in any such enforcement action hy service upon such claining party's coussel in the Foreign Action as agent for such claining party. Any person or entity purchasing or otherwise acquiring any interest in shares of our stock shall be deemed to have consented to these provisions. These provisions may limit a stockholder's ability to bing a claim in a judicial forum that if finds favorable for disputes with us or our directars, officers or other employees, which may discourage such lawsuits against us and our directors, officers and employees. Alternatively, if n court were to find these provisioos of our annended and restated entificates of our stoces of the specified to they purchasing on unenforceable in respect of, one or more of the spec

Because we have no current plans to pay cash dividends on our common stock for the foreseeable future, our stockholders may not receive any return oo investment uoless they sell their common stock far a price greater than that which they paid for it.

We may retain future earnings, if any, for future operations, expansion and debt repayment and have on current plans to pay any cash dividends for the foreseeable future. Any decision to declare and pay dividends in the future will be made at the discretion of our board of directors and will depend on, among other things, our results of operations, financial condition, eash requirements, contractual restrictions and other factors that our board of directors may deem relevant. In addition, our ability to pay dividends may be limited by covenants af any existing and future outstanding indebtedness we or our subsidiaries incur, including our senior credit facility. As a result, our stockholders to ay not receive any return on an investment in our common stock unless they sell their common stock for a price greater than that which they paid for it.

We have ceased to be an "emerging growth company" under the Jumpstart Our Business Startups Act of 2012 (the "JOBS Act"), and therefare, the reduced disclosure requirements applicable to emerging growth companies no longer apply to us.

We have ceased to be an "emerging growth company" under the JOBS Act. Accordingly, we are now subject to certain disclosure requirements that are applicable to other public companies that were not applicable to us as an "emerging growth company" and, as a result, we expect to incur significant additional expenses and devote substantial management effort toward ensuring compliance with these requirements, including the auditor attestation requirements of Section 404 of the Sarbanes-Oxley Act of 2002, as amended (the "Sarbanes-Oxley Act"), full disclosure obligations regarding executive compensation in our proxy statements and the requirements of holding a nonbinding advisory vote on certain executive compensation matters, such as "say on prey" and "say on frequency."

At the tiree of our initial public offering in 2015, we irrevocably elected act to take advantage of Sectian 107 of the JOBS Act which provides an "emerging growth company" with an extended transitian period for complying with new or revised financial accounting standards. Accordingly, we have complied with new or revised financial accounting standards on the relevant dates on which adoption of such standards was required for non-emerging growth companies.

We are abligated to report on the effectiveness of our internal controls over financial reparting. These internal controls may not be effective and our independent registered public accounting firm may not be able to certify as to their effectiveness, which cauld have a significant and adverse effect on our business and reputation. Additionally, we have identified a material weakness in our internal cootrol over financial reporting which could, if not remediated, result is material misstatements in our financial statements.

As a public empany, we are required to evaluate our internal controls over financial reporting and to comply with Section 404 of the Sarbanes-Oxicy Act. At such time, we may identify material weaknesses that we may not be able to remediate in time to oneet the applicable deadline imposed upon us for compliance with the requirements of Section 404 of the Sarbanes-Oxicy Act. In addition, if we fail to achieve and maintain the adequacy of our internal controls, as such standards are modified, supplemented or amended from time to time, we may not he able to ensure that we can conclude on an ongoing basis that we have effective internal controls over financial reporting in accordance with Section 404 of the Sarbanes-Oxicy Act.



As disclosed in Item 9A. "Controls and Procedures", in connection with management's assessment of our internal control over financial reporting as of December 31, 2016, management recognized certain control deficiencies in our internal control over financial reporting pertaining to tack of documentation evidenciag certain controls involving revenue, accounts receivable and related allowances, which aggregates to a material weakness as of December 31, 2016. We have developed a plan to remediate this material weakness, but there can be no assurance as to when the remediation plan will be fully implemented, or that the plan, as currently designed, will adequately remediate the material weakness. If these measures prove to be insufficient to remediate the material weakness, or if additional material weaknesses or significant deficiencies in internal control are discovered or occur in the future, our consolidated financial statements may contain material misstatements and we could be required to restate our financial results, or the accuracy of our financial reporting could be adversely affected resulting in reputational harm, distractions to management and our board of directors, and disruptions to our business.

The requirements of being a public company may strain our resources and distract our management, which could make it difficult to manage our business.

As a public company, we are subject to the reporting requirements of the Exchange Act, and requirements of the Sarbanes-Oxley Act. These requirements may place a strain on our systems and resources. The Exchange Act requires that we file annual, quarterly and current reports with respect to our business and financial condition. The Sarbanes-Oxley Act requires that we maintain effective disclosure controls and procedures and internal controls over financial reporting. To maintain and improve the effectiveness of our disclosure controls and procedures, we will need to commit significant resources, hire additional staff and provide additional management oversight. We have, and will continue to be, implementing additional procedures and processes for the purpose of nddressing the standards and requirements applicable to public companies. Sustaining our ginwth also will require us to cummit additional management, operational and financial resources to identify new professionals to juin our firm and to maintain appropriate operational and financial systems to adequately sopport expansion. These activities may divert management's attention from other business concerns, which could have a material adverse effect on our business, financial condition, results of operations and cash flows.

As a public company, it is more expensive for us to obtain director and officer liability insurance, and we may be required to accept reduced coverage or incur substantially higher costs to obtain coverage. This could also make it more difficult for us to attract and retain qualified people to serve on our hoard of directors, our board committees, or as executive officers.

Furthermore, if we are unable to satisfy our obligations as a public company, we could be subject to delisting of our common stock, fines, satetions, and other regulatory action and potentially civil litigation, which could have a material adverse effect on our financial condition and results of operations.

If securities or industry analysts do not continue to publish research or publish inaccurate or unfavorable research about our husiness, our stock price and trading volume could decline.

The trading market for our common stock will depend in part on the research and reports that securities or industry analysts publish about us or our business. If securities or industry analysts ceases coverage of us nr fails to publish reports on us regularly, demand for nur ennumon stock could decrease, which could cause our stock price and trading volume to decline. If one or more of the analysts who covers us downgrades our common stock or publishes inaccurate or unfavorable research about our business, our stock price would likely decline.

Item 1B. Unresolved Staff Comments

None.

Item 2. Properties

Our corporate headquarters is located in Nashville, Tennessee at 40 Burton Hills Boulevard, Suite 500, where we currently lease approximately 44,000 square feet of office space under a lease that extends through December 31, 2017. We have entered into a lease agreement to transfer our corporate headquarters to a location in Brentwood, Tennessee upon expiration of our current lease on December 31, 2017. The new space will be approximately 68,000 square feet. In addition, certain of nur corporate operational functions are lineated in Tampa, Florida at 5426 Bay Center Drive, Suite 300, where we currently lease approximately 31,000 square feet of office space. This lease expires in April 2018. We believe these spaces are sufficient ond adequate for our needs at this time.

Our surgical facilities typically are located on real estate leased by the partnership or limited liability company that operates the facility. These leases generally have initial terms of ten years, but range from two to 15 years. Most of the leases contain options to extend the lease period for up to ten additional years. The surgical facilities are generally responsible for property taxes, property and casualty insurance and routine maintenance expenses. One of our surgical facilities is located on real estate nwned by the limited partnership or limited liability company that owns the surgical facility. We generally guarantee the lease obligations of the partnerships and limited liability companies that own our surgical facilities.

Additional information about our surgical facilities and our other properties can be found in Item 1 of this report under the caption, "Business-Surgical Facility Operations."

Item 3. Legal Proceedings

We are, from time to time, subject to claims and suits arising in the ordinary course of business, including claims for damages for personal injuries, breach of management contracts and employment related claims. In certain of these actions, plaintiffs request payment for damages, including punitive damages, that may not be covered by insurance. In the opinion of management, we are not currently a party to any proceedings that would have a material adverse effect on our business, financial condition or results of operations.

Item 4. Mine Safety Disclosures

Not applicable.

PART II

Item 5. Market for Registrant's Common Equity, Related Stockholder Matters and Issuer Purchases of Equity Securities

Our common stock trades under the symbol "SGRY" on the NASDAQ Global Select Market. The IPO of our common stock occurred on October 1, 2015. The following table shows the high and low sales prices per share for our common stock by quarter from the date of the IPO through December 31, 2016 on the NASDAQ Global Select Market;

	Fisca	12016		Fiscal 2015 (1)			
Stock Price	 High		Low	High	Low		
First guarter	\$ 20.40	\$	11.97	N/A	N/A		
Second guarter	18.45		11.76	N/A	N/A		
Third guarter	20.78		15.94	N/A	N/A		
Fourth quarter	20.93		13.60	22.32	16.2 6		

(1) For Fiscal 2015, reflects the period starting at the date of the IPO.

Holders

As of March 9, 2017, there were 51 holders of record of our common stock. The actual number of common stockholders is greater than the number of record holders, and includes stockholders who are beneficial owners, but whose shares are held in street name by brokers and other nominees. This number of holders of record also does not include stockholders whose shares may be held in trust by other entities.

Dividends

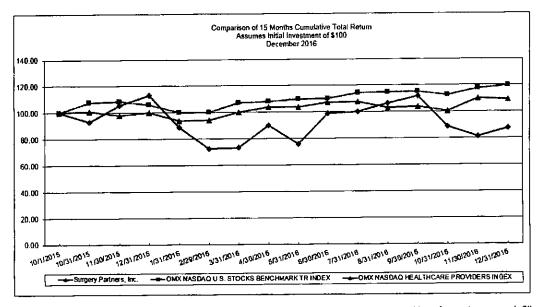
We have never declared or paid a cash dividend on our common stock, and have no current plans to declare nr pay any cash dividends for the foreseeable future. Any decision to declare and pay dividends in the future will be made at the discretion nf our board of directors and will depend on, among niher things, our results of operations, financial condition, cash requirements, contractual restrictions and other factors that our board of directors may deem relevant. In addition, our ability to pay dividends may be limited by covenants of any existing and future outstanding indebtedness we or our subsidiaries incur, including our credit facility. Additionally, because we are a holding company, we would depend on distributions from our subsidiaries to fund any potential dividends.

Equity Compensation Plans

See Item 12 for information with respect to the Company's equity compensation plans.

Stock Performance Graph

The following graph compares the cumulative total shareholder return on our common stock from October 1, 2015 (using the closing price of our shares of common stock on October 1, 2015, the day they were initially sold to the public) to December 31, 2016 to that of the total return of the indices below, using the same date range. The comparison assumes \$100 was invested in our common stock and in each of the indices on October 1, 2015 and assumes the reinvestment of dividends, if any.



This graph is furnished and not filed with the SEC or soliciting material under the Exchange Act and shall not be incorporated by reference into any such filings, irrespective of any general incorporation contained in such filing. The stock performance shown on the graph represents historical stock performance and is not necessarily indicative of future stock price performance.

Item 6. Selected Financial Data

•

•

The following selected consolidated financial and other data should be read in conjunction with "Management's Discussion and Analysis of Financial Condition and Results of Operatinns" in Item 7 and our audited consolidated financial statements and the related notes included elsewhere in this report. The selected consolidated statements of operatinns data and cash flow data set forth below for the years ended December 31, 2016, 2015, 2014, 2013 and 2012, and the selected consolidated balance sheets data set forth below as of December 31, 2016, 2015, 2014, 2013 and 2012 are derived from aur audited consolidated financial statements.

.

The historical results presented below are not necessarily indicative of the results to be expected for any future period (dnllars in thousands, except per share amounts):

	Year Ended December 31,									
	_	2016		2015		2014		2013		2012
Consolidated Statements of Operations Data:			_							
Revenues	\$	1,145,438	\$	959,891	\$	403,289	\$	284,599	\$	260,215
Operating expenses:										
Cost of revenues		821,196		669,326		254,178		169,844		159,346
General and administrative expenses (includes contingent	÷ .									
acquisition compensation expense of \$5,092 for the year ended December 31, 2016)	• .	60,246		55,992		31,452		26,339		25,263
Deprecimion and amortization		39,551		34,545		15,061		11,663		11,208
Provision for doubtful accounts		24,212		23,578		9,509		5,885		3,073
Incame from equity investments		(4,764)		(3,777)		(1,264)				_
Loss (gain) on disposal or impairment of lang-lived		(1,177)		(241117		, , , ,				
nsscts, net	·	2,355		(2,097)		1,804		2,482		832
Loss an debt extinguishment		11,876		16,102		23,414		9,863		—
Merger transaction and integration easts	۴.	8,738		17,920		21,690				—
Gnin on litigation settlement		(14,10i)		_		-		—		—
Terminotion of management agreement and IPO costs		_		5,834				—		—
Electronic health records incentive income		(408)		(1,761)		(3,356)				
Other expenses (income)		55		(525)		(6)		297		40
Total operating expenses		948,956		815,137	_	352,482		226,373		199,762
Operatiog income		196,482		144,754		50,807		58,226		60,453
Tax receivable agreement expense		(3,733)		(119,911)		_		_		—
Interest expense, net		(100,571)	_	(100,980)		(62,101)		(32,929)		(28,482)
Income (loss) befare income taxes		92,178		(76,137)		(11,294)		25,297		31,971
Income tax expense (benefit)		7,095		(148,982)		15,758		7,570		6,110
Net income (loss)		85,083		72,845		(27,052)		17,727		25,861
Less: Net income attributable to non-controlling interests		(75,630)		(71,416)		(38,845)		(26,789)		(23,945)
Net iocome (loss) attributable to Surgery Pariners, Inc.	\$	9,453	\$	1,429	5	(65,897)	s	(9,062)	5	1,916
Net income (loss) per share attributable to common stockh	older	\$								
Basic		0.20		0.04		(2.04)		(0.28)		0.06
Diluted (1)		0.20		0.04		(2.04)		(0.28)		0.06
Convolidated Statements of Cash Flow Data;										
Net eash provided by operating activities	\$	125,239	S	84,481	S	21,949	\$	49,078	\$	46,377
Net cush used in investing activities		(184,749)		(134,842)		(271,016)		(3,622)		(3,468)
Net cash provided by (used in) financing activities		71,276		33,374		310,961		(37,662)		(43,061)
Other Data:		•								
Adjusted EBITDA (2)	\$	179,263	\$	158,053	\$	77,034	\$	57,900	\$	50,959
Adjusted EBITDA ns a % of revenues		15.7%		16.5%		19.1%		20.3%		19.6%
Number of surgical facilities as of the end of periad (3)		104		101		103		47		49
Number of consolidated surgical facilities included as of the end of period		94		90		91		47		49

	Year Ended December 31,									
		2016		2015		2014		2013		2012
Consolidated Balance Sheets Data:						105.050	đ	40.056	đ	31,691
Working capital	\$	175,230	\$	129,668	\$		\$	40,056 470,929	S	465,096
Total assets		2,304,958		2,104,443		1,855,771		414,787		285,783
Long-term debt, less current maturities		1,414,421		1,228,112		1,336,243				124,106
Total stockholders' equity (deficit)	-	324,674		297,927		29,536		(14,375)		124,100

(1) The impact of princially dilutive securities for the years ended December 31, 2014 and 2013 was not considered because the effect would be anti-dilutive in each nf those periods.

When we use the term "Adjusted EBITDA," it is referring to net income minus (a) net income attributable to nan-controlling interests plus (b) income tax (benefit) expense, (c) interest and other expense, net, (d) depreciation and amortization, (e) termination of management agreement and IPO costs, (f) management fee, (g) merger transaction, integratinn and practice acquisition costs, (h) non-cash stock compensation expense, (i) loss on debt refinancing. (j) contingent acquisition controlling interests represent the interests of third partice, such as physicians, and in some cases, henthcare systems to our interest in surgical facilities that we consolidate for financial reporting purposes. Our operating strategy is to apply a market-based approach in structure. We believe that it is helpful to investors to present Adjusted EBITDA as defined above beenuse it excludes the portion of net income attributable to these third-party interests and clarifies for investors our portion of Adjusted EBITDA generated by its surgical facilities and nther operations.

We use Adjusted EBITDA as a measure of liquidity. It is included because we believe that it provides investors with additional information obaut its ability to incur and service debt and make capitol expenditures.

Adjusted EBITDA is not a measurement of financial performance or liquidity under Generally Accepted Accounting Principles ("GAAP"). It should not be considered in isolation or as a substitute for net income, operating income, cash flows from operating, investing or financing activities, or any nther measure calculated in accordance with generally accepted accounting principles. The items excluded from Adjusted EBITDA are significant components in understanding and evaluating financial performance and liquidity. The Company's calculation of Adjusted EBITDA may not be comparable to similarly titled measures reported by other companies. See Item 7. "Mnnagement's Discussion ond Analysis of Financial Condition and Results of Directions - EBITDA, Adjusted EBITDA and Credit Agreement EBITDA" for a table showing the reconciliation of Adjusted EBITDA to net income.

() Includes surgical facilities that we manage but in which we have no ownership interest.

Item 7. Mnnngement's Discussion and Analysis of Financial Condition and Results of Operations

The following discussion and analysis of our financial condition and results of operations should be read in conjunction with Item 6. "Selected Financial Data" and our audited consolidated financial statements and related notes included elsewhere in this report. This discussion contains forward-looking statements that involve risks and uncertainties. For additional information regarding some of the risks and uncertainties that affect our business und the industry in which we operate, please see Item 1 A. "Risk Factors" and Item 9A. "Controls and Procedures" found elsewhere in this report. Our actual results may differ materially from those estimated or projected in any of these forward-looking statements. Unless otherwise indicated or the context otherwise requires, references herein to the "Company", "Surgery Partners", "we", "us" and "our" refer to, (i) Surgery Center Holdings, LLC and its consolidated subsidiaries, including Surgery Center Holdings, Inc., immediately prior to the Reorganization and (ii) Surgery Partners, Ine. and its consolidated subsidiaries of Surgery Center Holdings, LLC and Surgery Partners, Ine., as applicable, and partnerships and joint ventures in which such subsidiaries of Surgery Partners. The terms "facilities" or "hospitals" refer to entities owned and operated by affiliates of Surgery Partners, and the term "employees" refers to employees of affiliates of Surgery Partners.

Cautionary Nate Regarding Farward-Looking Statements

This report contains forward-looking statements, which are based on our current expectations, estimates and assumptions about future events. All statements other than statements of current or historical fact contained in this report, including statements regarding our future financial position, business strategy, budgets, effective tax rate, projected costs and plans and nbjectives of management for future operations, are forward-looking statements. The words "anticipate," "believe," "continue," "estimate," "expect," "intend," "may,""plan," "will," and similar expressions are generally intended ta identify forward-looking statements. These statements involve risks, uncertainties and other factors that may cause actual results to differ from the expectations expressed in the statements. Many of these factors are beyond our ability to control or predict. These factors include, without limitation: (i) reductions in payments from government healthcare programs and managed care organizations; (ii) inability to control or predict. These factors include, without limitation: (i) reductions of surgical case mix; (iv) failure to maintain relationships with our physicians; (v) payar controls designed the reduce the number of surgical procedure; (vi) inability to integrate operations of acquired surgical facilities, attract new physician partners, or acquire additional surgical facilities; (vii) shortages or quality eontor lissues with surgery-related products, equipment and medical supplies; (viii) competition for physicians, nurses, strategie relationships, acquisitinns and managed to managed in the regulatory, economic and other conditions of the states where our surgical facilities are located; (xiii) substantial payments we expect to be required to make under the tax receivable agreement; and other conditions of the states where our surgical facilities are located; (xiii) substantial payments we expect to be required to make under the tax receivable agreement; and (xiv) other risks and uncertainties described in this

In light of these risks, uncertainties and assumptions, the forward-looking events and circumstances discussed in this report may not accur, and uctual results could differ materially fram those anticipated or implied in the forward-looking statements. When you consider these forward-looking statements, you should keep in mind these risk factors and other cautionary statements in this report.

These forward-looking statements speak only as of the date made. Other than as required by law, we undertake no obligation to publicly update or revise any forward-looking statements, whether as a result of new information, future events or otherwise.

Executive Overview

As of March 10, 2017, we owned and operated a national network of surgical facilities, physician practices and a suite of aneillary services in 29 states. Our surgical facilities, which inetude ASCs and surgical haspitals, primarily provide non-emergency surgical procedures across many specialties, ineluding, among others, gastroenterolagy ("GI"), general surgery, ophthalmology, orthopedics and pain management. Our surgical hospitals provide services, such as diagnostic imaging, laboratory, obstetrics, oncology, pharmacy, physical therapy and wound care. Our portfolio of outpatient surgical facilities is complemented by our suite of aneillary services, which support our physicians in providing high quality and cost-efficient patient care. These aneillary services are ecomprised of a diagnastic laboratory, multi-specially physician practices, urgent care facilities, anesthesia services, optical services and specialty pharmacy services. As a result, we believe we are well positioned to benefit from rising consumerism and payors' and patients' focus on the delivery of high quality care and superior elinical outcomes in the lowest eost and eare setting.

As af March 10, 2017, we owned or operated, primarily in partnership with physicians, a portfolio of 104 surgical facilities comprised of 99 ASCs and five surgical hospitals across 29 states. We owned a majority interest in 74 of the surgical facilities and consolidated 94 facilities for financial reporting purposes. In addition to surgical facilities, we owned or operated a network of 56 physician practices.

We continue to focus on improving our same-facility performance, selectively acquiring established facilities and developing new facilities. During the year ended December 31, 2016, the Company acquired a controlling interest in two surgical facilities and two anesthesia practices in new markets and a surgical facility in an existing market which was merged into an existing facility and an anesthesia practices in an existing market for \$36.5 million. The Company additionally completed acquisitions in existing markets of an urgent care facility, nine physician practices and two integrated physician practices which includes three ASCs, a lab and a pharmacy for a combined purchase price of \$114.7 million, net of \$16.6 million of contingent acquisition consideration, adding a total of 19 physicians to our physician network. In addition, the Company purchased an additional 7.04% interest in its hospital in Idaho Falls, Idaho for \$20.3 million.

On October 1, 2015, we completed our initial public offering ("IPO") of 14,285,000 shares of common stoek at an offering price of \$19.00 per share. On October 6, 2015, we received net proceeds from the sale of common stoek in this offering of \$255.8 million, after deducting underwriting discounts and other fees of \$15.6 million. These net proceeds were used to repay a portion of the borrowings outstanding under the 2014 Second Lien and to pay fees associated with this offering. The Company also incurred an additional \$4.8 million in costs directly related to the IPO.

On November 3, 2014, we completed the acquisition of Symbion Holdings Corporation ("Symbion") ("the Merger"), which added 55 surgical facilities, ineluding 49 ASCs and six surgical hospitals, to our network of existing facilities. We acquired Symbion for a purchase price of \$792.0 million pursuant to the terms of an Agreement and Plan of Merger dated as of June 13, 2014. The Symbion acquisition was financed through the issuance of approximately \$1.4 billion.

Revenues

Our revenues consist af patient service revenues and other service revenues. Patient service revenues consist of revenue from our surgical facility services and ancillary services segments. Specifically, patient service revenues include fees for surgical or diagnostic procedures performed at surgical facilities that we eonsolidate for financial reporting purposes, as well as for patient visits to our physician practices, anesthesia services, pharmaey services and diagnostic screens ordered by our physicians. Other service revenues consist of product sales from our optical laboratories, as well as the discounts and handling charges billed to the members of our optical products purchasing organization. Other service revenues also include management and administrative service fees derived from our non-consolidated facilities that we account for under the equip method, management of surgical facilities and physician practices in which we do not own an interest and management services we provide to physician practices for which we are out required to provide capital or additional assets.

The following table summarizes nur revenues by service type as a percentage of total revenues for the periods indicated:

Year Ended December 31,						
2016	2015	2014				
		· .				
90.3%	91.6%	83.9% .				
7.9%	6.4%	12.3%				
98.2%	98.0%	96.2%				
1.1%	1.5%	3.5%				
0.7%	0.5%	0.3%				
1.8%	2.0%	3.8%				
100.0%	100.0%	100.0%				
	90.3% 7.9% 98.2% 1.1% 0.7%	90.3% 91.6% 7.9% 6.4% 98.2% 98.0% 1.1% 1.5% 0.7% 0.5% 1.8% 2.0%				

Payor Mix

The following table sets forth by type of payor the percentage of our patient service revenues generated at the surgical facilities which we consolidate for financial reporting purposes in the periods indicated:

		Year Ended December 31,						
		2016	2015	2014				
		· · · · · · · · · · · · · · · · · · ·						
Private insurance payors	·• · · ·	51.5%	55.0%	52.1%				
Government payors		39.9%	38.2%	34.5%				
Self-pay phyors	·	1.8%	1.7%	3.5%				
Other payors(1)		6.8%	5.1%	9.9%				
Total		100.0%	100.0%	100.0%				

(1) Other is comprised of outo liability, letters of protection and other payor types.

Surgical Case Mix

We primarily operate multi-specialty surgical facilities where physicians perform a variety of procedures in various specialties, including GI, general surgery, ophthalmology, orthopedies and pain management, among others. We believe this diversification belps to protect us from adverse pricing and utilization trends in any individual procedure type and results in greater consistency in our case volume.



The following table sets forth the percentage of cases in each specialty performed at the surgical facilities which we consolidate for financial reporting purposes for the periods indicated:

	Year	Ended December 31,	
-	2016	2015	2014
Gäštrointestinal	. 22.7%	22.2%	15.0%
General surgery	2.4%	2.9%	2.9%
Ophthalmology	29.4%	30.0%	40.7%
Orthopedies and pain management	32.4%	30.5%	33.1%
Other	13.1%	14.4%	8.3%
Total	100.0%	100.0%	100.0%

The changes in our surgical case mix are primarily attributable to the Symbion acquisition. On a pro forma basis, when effecting the 2014 period for Symbion, the surgical case mix is consistent with the 2015 and 2016 periods.

Same-facility Information

Same-facility revenues include revenues from our consolidated and non-consolidated surgical facilities (excluding facilities acquired in new markets or divested during the current and prior periods) along with the revenues from our ancillary services comprised of a diagnostic laboratory, multi-specialty physician practices, urgent care facilities, anesthesia services, optical services and specialty pharmacy services that complement our surgical facilities in our existing markets.

		Year Ende	d Decemi	oer 31,
		2016		2015
		427,537		401,134
Case growth		6.6%		N/A
Revenues per case	S	2,611	\$	2,481
Revenues per case growth		5.2%		N/A
Number of facilities		95		N/A

Operating Income Margin

Our operating income margin for the year ended December 31, 2016 increased to 17.2% from 15.1% during the year ended December 31, 2015. During the year ended December 31, 2016, we recorded \$8.7 million of merger transaction and integration costs related to the Merger and other acquisitions, a loss on debt extinguishment of \$11.9 million, a gain on litigation settlement of \$14.1 million, contingent acquisition compensation expense of \$5.1 million and a loss on disposal of long-lived assets of \$2.4 million. Excluding the impact of these items, our operating income margin was 18.4% for the year ended December 31, 2016.

During the year ended December 31, 2015, we recorded \$17.9 million of merger transaction and integration costs related to the Merger, a loss on debt extinguishment of \$16.1 million, IPO equity-based compensation expense of \$6.2 million, termination of management agreement and IPO costs of \$5.8 million and a gain on disposal of long-lived assets of \$2.1 million. Excluding the impact of these items, our operating income margin was 19.7% for the year ended December 31, 2015. The decrease in the adjusted operating income margin year over year is primarily related to the effects of the laboratory rate reductions from CMS, which accounted for approximately 0.9% of the decrease.

Segment Information

A public company is required to report annual and interim financial and descriptive information about its reportable operating segments. Operating segments, as defined, are components of an enterprise about which separate financial information is available that is evaluated regularly by the chief operating decisian maker, or "CODM," in deciding how to allocate resources and in ussessing performance. Aggregation of similar operating segments into a single reportable operating segment is permitted if the businesses have similar economic characteristics and meet the criteria established by GAAP.

Our business is comprised of the following three reportable segments:

Surgical Facility Services Segment: Our surgical facility services segment consists of the operation of ASCs and surgical hospitals, and includes our anesthesia services. Our surgical facilities primarily provide non-emergency surgical procedures across many specialties, including, among others, GI, general surgery, ophthalmology, orthopedies and pain management.

Ancillary Services Segment: Our ancillary services segment consists of a diagonstic laboratory, a specialty pharmacy and multi-specialty physician practices. These physician practices include our owned and operated physician practices pursuant to long-term management service agreements.

Optical Services Segment: Our optical services segment consists of an optical laboratory and an optical products group purchasing organization. Our optical laboratory manufactures eyewear, while our optical products purchasing organization negotiates volume buying discounts with optical product manufacturers.

Our financial information by reporting segment is prepared on an internal management reporting basis that the chief operating decision maker uses to allocate resources and assess the performance of the operating segments. Our operating segments have been defined based on the separate financial information that is regularly produced and reviewed by our CODM, which is our Chief Executive Officer.

During the second quarter of 2016, we reassessed our segment reporting and realigned the disclusures the reflect the review and decision making made by the CODM. The purpose of these changes was to replace operating income with adjusted EBITDA as the primary profit/loss metric reviewed by the CODM in making key business decisions and on allocation of resources. We have revised the segment disclosures below the replace operating income with adjusted EBITDA back to net income in the reported condensed consolidated financial information. These changes had no effect on nur reportable segments, which are presented consistent with prior periods.

The following tables present financial information for each reportable segment (in thousands):

Year Ended December 31,										
	2016		2015		2014					
\$	1,042,097	S	884,144	\$	339,309					
	90,836		61,175		49,787					
	12,505		14,572		14,193					
\$	1,145,438	S	959,891	\$	403,289					
	\$ \$	2016 \$ 1,042,097 90,836 12,505	2016 \$ 1,042,097 \$ 90,836 12,505	2016 2015 \$ 1,042,097 \$ 884,144 90,836 61,175 12,505 14,572	\$ 1,042,097 \$ 884,144 \$ 90,836 61,175 12,505 14,572					

		Y	ear En	ded December	31,	
		2016		2015		2014
Segment Adjusted EBITDA:			1			
Surgical facility services	\$	214,218	\$	180,113	\$	83,149
Ancillary services		12,685		18,715		18,354
Optical services		3,308		3,905		3,880
Total segment adjusted EB1TDA (1)	S	230,211	\$ ·	202,733	\$	105,383
General and administrative expenses	\$	(60,246)	\$	(55,992)	\$	(31,452)
Non-cash stock compensation expense		2,021		7,502		942
Contingent acquisition compensation expense		5,092				
Management fee ⁽²⁾		_		2,250		2,161
Acquisition related costs		2,185		1,560		
Total adjusted EBITDA (1)		179,263		158,053		77,034
Net income attributable to non-controlling interests		75,630		71,416		38,845
Depreciation and amortization		(39,551)		(34,545)		(15,061)
Interest and other expense, net		(100,571)		(100,980)		(62,101)
Income tax (expense) benefit		(7,095)		148,982		(15,758)
Non-cash stock compensation expense		(2,021)		(7,502)		(942)
Contingent acquisition compensation expense		(5,092)				_
Termination of management agreement and IPO costs				(5,834)		-
Management fee (2)		· -		(2,250)		(2,161)
Merger transaction, integration and practice acquisition costs (3)		(11,617)		(20,579)		(21,690)
Gain on litigation settlement		14,101				—
(Loss) gain on disposal or impairment of long-lived assets, net		(2,355)		2,097		(1,804)
Tax receivable agreement expense	·	(3,733)		(119,911)		-
Loss on debt refinancing		(11,876)		(16,102)		(23,414)
Total net income (loss)	S	85.083	\$	72,845	\$	(27,052)

(1) The above table reconciles adjusted ERITDA by segment to net income as reflected in the unaudited crindensed crinsolidated statements all operatinos.

When we use the term "Adjusted EBITDA," it is referring to net income minus (a) net income attributable to non-controlling interests plus (b) income tax (benefit) expense, (c) interest and other expense, (i) (d) depreciation and amortization, (c) termination of management agreement and IPO costs, (f) management fee, (g) menger transaction, integration and practice acquisition costs, (h) non-cash stock compensation expense, (i) loss an defit referming. (j) coolingent medujistian compensation expense, (k) tax receivable agreement expense, (l) gain on litigation settlement and (m) (loss) gain on disposal or impniment af long-lived assets. Non-controlling interests represent the interests in flitid parties, such as physicians, and in some casts, lealthcare systems that own an interest in surgical facilities that we consolidate for finnedal reparting purposes. Our operating strategy is the apply a market-based approach in a tructuring its pannerships with individual market dynamics divising that structure. We believe that it is helpful to investors to present adjusted EBITDA as deficed above because it excludes the portion of oet income ntributable to these third-pany interests and clarifies for investors our paning of Adjusted EBITDA generated by its surgical facilities and other upentitums.

We use Adjusted ERITDA as a measure of liquidity. It is included because we believe that it provides investors with additional information about its ability to incur and service debt and make capital expenditures.

Adjusted EHTDA is not a measurement of financial performance or liquidity under GAAP. It should not be ensidered in isolation or as a substitute far net income, operating income, cash flows from operating, locesting or financing activities, ar any other measure calculated in accordance with generally accepted accounting principles. The items excluded from Adjusted EBITDA are significant compression of Adjusted EBITDA are significant compression of Adjusted EBITDA may not be emparable to similarly titled measures reported by other companies.

C) Fee prysile pursuant the bianagement and Investment Advisory Services Agreement between the Company and Bayside, which was terotinated in connection with the Company's IPO.

(3) This amount includes merger transaction and integration costs of \$8.7 million and \$17.9 million for the years ended December 31, 2016 and 2015, respectively, and practice acquisition ends of \$2.9 million and \$2.7 million for the years ended December 31, 2016 and 2015, respectively.

.

0 1 1 1010

.

	Dec	ember 31, 2016	December 31, 2015				
Assets: Surgical facility services Ancillary services Optical services Total	5	1,914,842 184.002 22,478 2,121,322			762,396 118,198 25,537 906,131		
General and administrative	s	183,636	\$		198,312		
Total assets	S	2,304,958	<u>\$</u> .	2,	104,443		
· · ·		Yca 2016	Ended De			2014	
Supplemental Information:							
Cash purchases of property and equipment, net: Surgical facility services Ancillary services Optical services	S	29,157 \$ 5,388 351		26,723 1,051 128		5,158 1,034 335	
Total	\$	34,896 S		27,902	S	6,527	
General and administrative	<u>s</u>	4,213 S		·	<u>s</u>	1,209	
Total cash purchases of property and equipment, net	\$	39,109 \$	1	33,439		7,736	

Critical Accounting Policies

Our significant accounting policies and practices are described in Note 2 of our consolidated financial statements included elsewhere in this report. In preparing our consolidated financial statements in conformity with Generally Accepted Accounting Principles ("GAAP"), our management must make estimates and assumptions that affect the reported amounts of assets and liabilities and related disclosures at the date of the financial statements and the reported amounts of revenue and expenses during the reporting period. Certain accounting estimates are particularly sensitive because of their complexity and the possibility that future events affecting them may differ materially from our current judgments and estimates. Our actual results could differ from those estimates. We believe that the following critical accounting policies are important to the portrayal of our financial condition and results of operations and require our management's subjective or complex judgment because of the sensitivity of the methods, assumptions and estimates used. This listing of critical accounting policies is at intended to be a comprehensive list of all of our accounting policies. In many cases, the accounting treatment of a particular transactina is specifically dictated by GAAP, with no need for management's judgment regarding accounting policy.

Consolidation and Control

Our consolidated financial statements include the accounts of our Company, wholly-owned or controlled subsidiaries and variable interest entities in which we are the primary beneficiary. Our controlled subsidiaries consist of wholly-owned subsidiaries and other subsidiaries that we control through our ownership of a majority voting interest or other rights gruated to us by contract to function as the sole general partner or managing member of the surgical facility. The rights of limited partners or minority members at our controlled subsidiaries are generally limited to those that protect their nwnership interests, including the right to approve the issuance of new ownership interests, and those that protect their financial interests, including the right to approve the acquisition or divestiture of significant assets or the incurrence of debt that either physician limited partners or minority members are required in guarantee on a pro-rate basis based upon their respective ownership, or that exceeds 20,0% of the fair market value of the related surgical facility's assets. All significant intercompany balances and transactions, including management fees from consolidated surgical facilities, are climinated in consolidation.

We hold non-controlling interests in five surgical facilities, three anesthesia practices and two physician practices over which we exercise significant influence. Significant influence includes financial interests, duties, rights and responsibilities for the day-to-day management of the entity. We also consider the relevant sections of the Accounting Standard Codification ("ASC") 810, Consolidation, to determine if we have the power to direct the activities and are the primary beneficiary of (and therefore should consulidate) any entity whose operations we do not control with voting rights. As we were the primary beneficiary, we consolidated ten entities at December 31, 2016.

Revenue Recognition

Our patient service reveaues are derived from surgical procedures performed at our ASCs, patient visits to physician practices, anesthesia services provided to patients, pharmacy services and diagnostic screens ordered by aur physicians. The fees for such services are

billed either to the patient or a third-party payor, including Medicare and Medicaid. We recognize patient service revenues, net of contractual allowances, which we estimate based on the historical trend of our cash collections and contractual write-offs.

Our optical products purchasing organization negotiates volume buying discounts with optical product manufacturers. The buying discounts and any handling charges billed to the members of the purchasing organization represent the revenues recognized for financial reporting purposes. Revenue is recognized as orders are shipped to members. Product sale revenues from our optical laboratories and marketing products and services businesses, net of an allowance for returns and discounts, is recognized when the product is shipped to the customer. We base our estimates for sales returns and discounts on historical experience and have nat experienced significant fluctuations between estimated and actual return activity and discounts given.

Other service revenues consist of management and administrative service fees derived from non-consolidated surgical facilities that we account for under the equity method, management of surgical facilities in which we do not own an interest and management services we provide to physician networks for which we are not required to provide capital or additional assets. The fees we derive from these management arrangements are based on a predetermined percentage of the revenues of each surgical facility and physician network. We recagnize other service revenues in the period in which services are rendered.

Allowance for Contractual Adjustments and Doubtful Accounts

Our patient service revenues and other receivables from third-party payars are recarded net of estimated contractual adjustments and allowances from third-party payors, which we estimate based on the historical trend of our surgical facilities' cash collections and contractual write-offs, accounts receivable agings, established fee schedules, relationships with payors and procedure statisties. While changes in estimated reimbursement from third-party payors remain a possibility, we expect that any such changes would be minimal and, therefore, would not have a material effect an our financial condition or results of operations.

We estimate our allowances for bad debts using similar information and analysis. While we believe that our allowances for contractual adjustments and bad debts are adequate, if the actual write-offs are significantly different from our estimates, it could have a material adverse effect on nur financial condition and results of operatians. Because in mast cases we have the ability to verify a patient's insurance coverage before services are rendered, and because we have entered into contracts with third-party payors which account for a majority of our total revenues, the out-af-period contractual adjustments have been minimal. Our net accounts receivable reflected allowances far doubtful accounts of \$29.9 million and \$18.3 million at December 31, 2016 and December 31, 2015, respectively.

Our collection policies and procedures are based on the type of payor, size of claim and estimated collection percentage for each patient account. The operating systems used to manage aur patient accounts provide for an aging schedule in 30-day increments, by payor, physician and patient. We analyze accounts receivable at each of our surgical facilities to ensure the proper collection and aged category. The operating systems generate reports that assist in the collection efforts by prioritizing patient accounts. Collection efforts include direct contact with insurance carriers or patients, written correspondence and the use of legal or collection agency assistance, as required. Our days sales outstanding were 70 days for the year ended December 31, 2016 and 60 days for the year ended December 31, 2015.

At a consolidated level, we review the standard aging schedule, by facility, to determine the appropriate provision for doubtful accounts by monitoring changes in our consolidated accounts receivable by aged schedule, days sales outstanding and bad debt expense as a percentage of revenues. At a consolidated level, we do not review a consolidated aging by payor. Regional and local employees review each surgical facility's aged accounts receivable by payor schedule. These employees have a closer relationship with the payors and have a more thorough understanding of the collection process for that particular surgical facility. Furthermore, this review is supported by an analysis of the calculated revenues, contractual adjustments and cash collections received. If our internal collection efforts are unsuccessful, we further review patient accounts with balances of \$25 or more. We then elassify the accounts based on any external collection efforts we deem appropriate. An account is written-off only after we have pursued collection with legal or collection agency assistance or otherwise deemed an account to be uncollectible. Typically, accounts will be outstanding a minimum of 120 days before being written-off.

We recognize that final reimbursement of outstanding accounts receivable is subject to final approval by each third-party payor. However, because we have contracts with our third-party payors and we verify the insurance coverage of the patient before services are rendered, the amounts that are pending approval from third-party payors are minimal. Amounts are classified outside of self-pay if we have an agreement with the third-party payor or we have verified a patient's eoverage prior to services rendered. It is our policy to collect eo-payments and deductibles prior to providing services. It is also our policy to verify a patient's insurance 72 haurs prior to the patient's procedure. Because our services are primarily non-emergency, our surgical facilities have the ability to control these procedures. Our patient service revenues from self-pay payors as a percentage of total revenues were approximately 2%, 2% and 4% for the years ended December 31, 2016, 2015 and 2014, respectively.

Income Taxes and Tax Receivable Agreement

We use the asset and liability method to account for income taxes. Under this method, deferred income tax assets and liabilities are recognized for the future tax consequences attributable to differences between the financial statement carrying amounts of existing assets and liabilities and their respective tax hases. Deferred tax assets and liabilities are measured using enacted tax rates expected to apply to taxable income in the years in which those temporary differences are expected to be recovered or settled. If a net operating loss carryforward exists, we make a determination as to whether that net aperating loss carryforward will be utilized in the future. A valuatinn allowance will be established for certain net operating lnss carryforwards and other deferred tax assets where their recoverability is deemed to be uncertain. The carrying value of the net deferred tax assets is based upon estimates and assumptions related to our ability to generate

sufficient future taxable income in certain tax jurisdictions. If these estimates and related assumptions change in the future, we will be required to adjust our deferred tax valuation allowapces.

As of December 31, 2016, we had unused federal net operating loss carryforwards ("NOLs") of approximately \$390.6 million. Such losses expire in various amounts at varying times beginning in 2025. Unless they expire, these NOLs may be used to offset future taxable income and thereby reduce our income taxes otherwise payable.

We recorded a valuation allowance against our deferred tax assets at December 31, 2016 and 2015 totaling \$7.4 million and \$6.9 million, respectively, which represents an increase af \$500,000. The valuation allowance continues to be provided for certain deferred tax assets for which we believe it is more likely than not that the tax benefits will out be realized, which are primarily certain state net operating losses and capital loss carryforwards.

As a result of the reversal of the valuation allawance, we will need to continue to manitor results. If our expectations for future operating results on a consolidated hasis or at the state jurisdiction level vary from actual results due to changes in healthcare regulations, general economic conditions, or other factars, we may need ta adjust the valuation allowance, for all or n portion of our deferred tax assets. Our income tax expense in future periods will be reduced or increased to the extent of offsetting decreases or increases, respectively, in our valuation allowance in the period when the change in circumstances occurs. These changes could have a significant impact on our future earnings.

Section 382 ("Section 382") of the Internal Revenue Code of 1986, as amended (the "Code") imposes an annual limit on the ability of a corporation that undergoes an "ownership change" to use its NOLs to reduce its tax liability. An "ownership change" is generally defined as any change in awnership of more than 50.0% of a corporation's "stoek" by its "5-percent shareholders" (as defined in Section 382) over a rolling three-year period based upon each of those shareholder's lowest percentage of stoek owned during such period. As a result of the Symbion acquisitian, approximately \$179 million in NOL carryforwards are subject to an annual Section 382 base limitation of \$4.9 million, and, as a result of the Novamed acquisition, approximately \$17 million in NOL carryforwards are subject to an annual Section 382 base limitation of \$4.9 million. It is possible that future transactions, not all of which would be within our control (including a possible sale by the investment funds affiliated with H.I.G. of some or all of their shares of our common stock), could cause us to undergo an ownership change as defined in Section 382. In that event, we would not be able to use our pre-ownership-change NOLs in excess of the limitation imposed by Section 382. At this time, we do not believe these limitations, when combined with amounts allowable due to net unrecognized huilt in gains, will affect our ability to use any NOLs before they expire. However, no such assurances can be provided. If our ability to utilize our NOLs to offset taxable income generated in the future is subject ta this limitation, it coald have an adverse effect on our business, prospects, results of operations and financial condition. We expect the payments we will be required to make under the TRA will be substantial.

As part of the Reorganization that was effective September 30, 2015, we entered into a Tax Receivable Agreement ("TRA") under which generally we will be required to pay to our stockholders as of immediately prior to the IPO 85% of the cash savings, if any, in U.S. federal, state or local tax that we actually realize (or are deemed to realize in certain circumstances) as a result of (i) certain tax attributes, including NOLs, capital lasses, charitable deductions, alternative minimum tax credit carryforwards and federal and state tax credits of Surgery Partners, Inc. and its affiliates relating to taxable years ending on or before the date of the Reorganization (calculated by assuming the taxable year of the relevant entity closes on the date of the Reorganization) that are or become available to us and our whally-owned subsidiaries as a result of the Reorganization, and (ii) tax benefits attributels to payments made under the TRA, together with interest accrued at a rate of LIBOR plus 300 basis points from the date the applicable tax return is due (without extension) until paid. We expect the payments we will be required to make under the TRA will be substantial.

The amounts payable under the TRA will vary depending upon a number af factors, including the amount, character and timing of the taxable income of Surgery Partners, Inc. in the future. We estimate the total amounts payable to be approximately \$123.3 million, if the tax benefits of related deferred tax assets are ultimately realized. Of the total amount payable, we expect to pay approximately \$1.0 million of the liability during the year ending December 31, 2017.

Long-Lived Assets, Goodwill and Intangible Assets

We test our goodwill and indefinite-lived intangible assets for impairment annually, as of October 1, or more frequently if certain indicators nrise. We review goodwill at the reporting unit level, which is defined as one level below an operating segment. We have determined that we has five reporting units, which include the following: 1) Surgical Facilities 2) Ancillary Services, 3) Midwest Labs, 4) The Alliance, including Optical Synergies and 5) Family Vision Care. When reviewing goodwill, we compare the carrying value of the net assets of the reporting unit to the net present value of the estimated discounted future each flows of the reporting unit. If the carrying value exceeds the net present value of the estimated discounted future cash flows, an impainment indicator exists and an estimate of the impairment loss is calculated. The fair value calculation includes multiple assumptions and estimates, including the projected cash flows and discount rates applied.

We performed nur annual goodwill impairment assessment by developing a fair value estimate af the business enterprise as of October 1, 2016 using a discounted cash flows approach. The results of our fair value estimate were corroborated using a market-based approach. The result of our annual goodwill impairment test at October 1, 2016 indicated no impairment.

Off-Balance Sheet Arrangements

From time to time, we guarantee our pro-rata share of the third-party debts and other obligations of many of the non-consolidated partnerships and limited liability companies in which we own an interest. In most instances of these guarantees, the physicians and/or



physician groups have also guaranteed their pro-rata share of the indebtedness to secure the financing. At December 31, 2016, we did not guarantee any debt of our nonconsolidated surgical facilities.

Equity-Based Compensatian

We recognize in the financial statements the cost of employee services received in exchange for awards of equity instruments based on the fair value of those awards. Prior to the Reorganization, on the grant date, we employed a market approach to estimate the fair value of equity-based awards based on various considerations and assumptions, including implied earnings multiples and other metrics of relevant market participants, our operating results and forecasted cash flows and our capital structure. Such estimates require the input of highly subjective, complex assumptions. However, such assumptions are not required to determine fair value of shares of our common stock as our underlying shares are now publicly traded. The fair value of future stock options awarded will be based on the quoted market price of our common stock upon grant, as well as assumptions including expected stock price volatility, risk-free interest rate, expected dividends, and expected term.

Our policy is to recognize compensation expense using the straight line method over the relevant vesuiog period for units that vest based on time. Our equity-based compensation expense can vary in the future depending on many factors, including levels of forfeitures and whether performance targets are met and whether a liquidity event occurs. Prior to the Reorganization, employees held membership units in Surgery Center Holdings, LLC, and the associated expense was referred to as unit-based compensation. In connection with the Reorganization, our board of directors and stockholders adopted the Surgery Partners, Inc. 2015 Omnibus Incentive Plan fritty which our future equity-based awards will be granted. Following, the Reorganization, such expense is referred to as equity-based compensation.

Results of Operations

The following tables summarize certain results from the statements of operations for the years ended December 31, 2016, 2015 and 2014. The tables also show the percentage relationship to revenues for the periods indicated (dollars in thousands):

	20 Amount \$ 1,145,438	16 % of <u>Revenues</u> 100.0 %	Amount	915 % of Revenues	Amount	2014 % of Revenues
<u></u>		Revenues			Amount	% of Revenues
	\$ 1 ,145,438	100.0 %	• • • • • • • • •			
evenues			\$ 959,891	100.0 %	\$ 403,289	100.0 %
perating expenses:						
Cost of revenues	821,196	71.7 %	669,326	69.7 %	254,178	63.0 %
General and administrative expenses (includes contingent				•		
acquisition compensation expense of \$5,092 for the year ended December 31, 2016)	60,246	5.3 %	55,992	5.8 %	31,452	7.8 %
Depreciation and amortization	39,551	3.5 %	34,545	3.6 %	15,061	3.7 %
Provision for doubtful accounts	24,212	2.1 %	23,578	2.5 %	9,509	2.4 %
Income from equity investments	(4,764)	(0.4)%	(3,777)	(0.4)%	(1,264)	(0.3)%
Loss (gain) on disposal or impairment of long-lived assets, net	2,355	0.2 %	(2,097)	(0.2)%	1,804	0.4 %
Loss on debt refinancing	11,876	1.0 %	16,102	1.7%	23,414	5.8 %
Merger transaction and integration costs	B,738	0.8 %	17,920	1.9 %	21,690	5.4 %
Gain on litigation settlement	(14,101)	(1.2)%	—	%		%
Termination of management ogreement and IPO costs	_	%	5,834	0.6 %	_	<u> </u>
Electronic health records incentive income	(408)	%	(1,761)	(0.2)%	(3,356)	(0.8)%
Other expenses (income)	55	-%	(525)	(0.1)%	(6)	- %
Total operating expenses	948,956	82.8 %	815,137	84.9 %	352,482	87.4 %
Operating income	196,482	17.2 %	144,754	15.1 %	50,807	12.6 %
ax receivable agreement expense	(3,733)	(0.3)%	(119,911)	(12,5)%		%
terest expense, net	(100,571)	(8.8)%	(100,980)	(10.5)%	(62,101)	(15.4)%
Income (loss) before income taxes	92,178	8.0 %	(76,137)	(7.9)%	(11,294)	(2.8)%
come tax expense (benefit)	7,095	0.6 %	(148,982)	(15.5)%	15,758	3.9 %
Net income (loss)	85,083	7.4 %	72,845	7.6 %	(27,052)	(6.7)%
ess: Net income attributable to non-controlling interests	(75,630)	(6.6)%	(71,416)	(7.4)%	(38,845)	(9.6)%
Net income (loss) attributable to Surgery Partners, Inc.	\$ 9,453	0.8 %	\$ 1,429	0.1 %	\$ (65,897)	(16.3)%

Year Ended December 31, 2016 Compared to Year Ended December 31, 2015

Overview. During the year ended December 31, 2016, our revenues increased 19.3% to \$1.1 billion from \$959.9 million for the year ended December 31, 2015. We incurred net income attributable to Surgery Partners, Inc. for the 2016 period of \$9.5 million, compared to \$1.4 million for the 2015 period.

Revenues. Revenues for the year ended December 31, 2016 compared to the year ended December 31, 2015 were as follows (dollars in thousands):

	Ye	ar Ended Dece					
	20	2016 2015		Dallar Variance		Percent Variance	
Patient service revenues	\$i,	124,604 \$	940,711	\$	183,893	19.5 %	
Optical service revenues		12,505	14,572		(2,067)	(14.2)%	
Other service revenues		8,329	4,608		3,721	⁶ 80.8 %	
Total revenues	S 1,	145,438 \$	959,891	\$	185,547	19.3 %	

Patient service revenues increased 19.5% to \$1.1 billion for the year ended December 31, 2016 compared to \$940.7 million for the year ended December 31, 2015. This increase in patient service revenues was primarily attributable to the integration of our 2016 and 2015 acquisitings.

Cost of Revenues. Cost of revenues increased to \$821.2 million for the year ended December 31, 2016 compared to \$669.3 million for the year ended December 31, 2015 primarily attributable to our 2016 and 2015 acquisitions. As a percentage of revenues, cost of revenues were 71.7% for the 2016 period and 69.7% for the 2015 period.

General and Administrative Expenses. General and administrative expenses increased to \$60.2 million for the year ended December 31, 2016 compared to \$56.0 million for the year ended December 31, 2015. The 2016 period includes contingent acquisition compensation expenses of \$5.1 million. As a percentage of revenues, general and administrative expenses were 5.3% for the 2016 period compared to 5.8% for the 2015 period. General and administrative expenses as a percentage of revenues adjusted for contingent acquisition compensation expense and stock compensation expense would be 4.6% for the 2016 period and 5.1% for the 2015 period.

Depreciation and Amortization. Depreciation and amortization increased to \$39.6 million for the year ended December 31, 2016 compared to \$34.5 million for the year ended December 31, 2015. As a percentage of revenues, depreciation and amortization expenses were 3.5% for the 2016 period and 3.6% for the 2015 period.

Provision for Daubtful Accounts. The provision for doubtful accounts increased to \$24.2 million for the year ended December 31, 2016 compared to \$23.6 million for the year ended December 31, 2015. As a percentage of revenues, the provision for doubtful accounts was 2.1% for the 2016 period and 2.5% for the 2015 period.

Income from Equity Invertments. Income from equity investments was \$4.8 million for the year ended December 31, 2016 compared to \$3.8 million for the year ended December 31, 2015.

Loss (Gain) an Disposal or Impairment of Long-Lived Assets, Net. The net loss on disposal of long-lived assets was \$2.4 million for the year ended December 31, 2016 compared to a net gain of \$2.1 million for the year ended December 31, 2015. This difference is primarily attributable to a gain on the sale of interests in a surgical facility in 2015 compared to a loss related to the disposition of equipment and leasehold improvements for 2016.

Loss an Debt Refinancing. We incurred \$11.9 million as a loss on deht refinancing for the year ended December 31, 2016 compared to \$16.1 million for the year ended December 31, 2015, related to the amendment of the 2014 First Lien, the paydown of the 2014 Second Lien, defined herein, and the write-off of the related debt issuance costs and discount in addition to a prepayment penalty in 2016 and the paydown of the Second Lien during 2015.

Merger Transaction and Integration Costs. We incurred \$8.7 million of merger transaction and integration costs for the year ended December 31, 2016 compared tn \$17.9 million for the year ended December 31, 2015, related to the Merger and other acquisitions.

Gain on Lidgation Settlement. We recorded a gain of \$14.1 million related to a legal settlement for the year ended December 31, 2016, the year in which the settlement was reached.

Electranic Itcuith Records Incentives Income, Income from electronic health records incentives was \$408,000 for the year ended December 31, 2016 compared to \$1.8 million for the year ended December 31, 2015.

Operating Income. Our operating income margin for the year ended December 31, 2016 increased to 17,2% from 15.1% during the year ended December 31, 2015. During the year ended December 31, 2016, we recorded \$8.7 million of merger transaction and integration costs related to the Merger and other acquisitions, a loss on debt extinguishment of \$11.9 million, a gain on litigation settlement of \$14.1 million, contingent acquisition compensation expense of \$5.1 million and a lnss on disposal of long-lived assets nf \$2.4 million. Excluding the impact of these items, our operating income margin was 18.4% for the year ended December 31, 2016.

During the year ended December 31, 2015, we recorded \$17.9 million of merger transaction and integration costs related to the Merger, a loss on debt extinguishment of \$16.1 million, IPO equity-based compensation expense of \$6.2 million, termination of management agreement and IPO costs of \$5.8 million and a gain on disposal of long-lived assets of \$2.1 million. Excluding the impact of these items, our operating income margin was 19.7% for the year ended December 31, 2015. The decrease in the operating income margin period over period is primarily related to the effects of the laboratory rate reductions from CMS, which accounted for approximately 0.9% of the decrease.

Tax Receivable Agreement Expense. We incurred tax receivable agreement expense of \$3.7 million for the year ended December 31, 2016 compared to \$119.9 million for the year ended December 31, 2015. The 2016 expense was recorded to update the initial estimated liability for the filed tax returns and final 2015 tax losses that are included in the amounts payable under the TRA.

Interest Expense, Net. Interest expense, net, decreased to \$100.6 million for the year ended December 31, 2016 compared to \$101.0 million for the year ended December 31, 2015.

Income Tax Expense (Benefit). The income tax expense was \$7.1 million for the year ended December 31, 2016 compared to a benefit of \$149.0 million for the year ended December 31, 2015. The effective tax rate was 7.7% for the year ended December 31, 2016 compared to 195.7% for the year ended December 31, 2015. The change in effective tax rate was primarily attributable to the tax-effect of the release of the valuation allowance during the year ended December 31, 2015. After considering the income attributable to noncontrolling interests, our tax rate was approximately 42.9% for the year ended December 31, 2016 compared to 101.0% for the year ended December 31, 2015.

Net Income Attributable to Non-Controlling Interests. Net income attributable to non-controlling interests increased to \$75.6 million for the year ended December 31, 2016 compared to \$71.4 million for the year ended December 31, 2015. As a percentage of revenues, net income attributable to non-controlling interests was 6.6% in the 2016 period and 7.4% for the 2015 period.

Year Ended December 31, 2015 Compared to Year Ended December 31, 2014

Overview. During the year ended December 31, 2015, our revenues increased 138.0% to \$959.9 million from \$403.3 million for the year ended December 31, 2014. We incurred a net income attributable to Surgery Partners, Inc. for the year ended December 31, 2015 of \$1.4 million, compared to a net loss attributable to Surgery Partners, Inc. of \$65.9 million for the year ended December 31, 2014.

Our financial results for the year ended December 31, 2015 compared to the year ended December 31, 2014 reflect the addition of 55 surgical facilities, including 49 ASCs and six hospitals, that were acquired in connection with our acquisition of Symbion on November 3, 2014.

Revenues. Revenues for the year ended December 31, 2015 compared to the year ended December 31, 2014 were as follows (dollars in thousands):

			Year Ended December 31,					
		2015		2014		Dollar Variance		Percent Variance
Patient service revenues		\$	940,711	\$	388,073	\$	552,638	142.4%
Optical service revenues	······································		14,572		14,193		379	2.7%
Other service revenues	· ···· ··· ··· ··· ··· ··· ··· ··· ···	•	4,608		1,023		3,585	350.4%
Total revenues	W .	\$	959,891	\$	403,289	\$	556,602	138.0%

Patient service revenues increased 142.4% to \$940.7 million for the year ended December 31, 2015 compared to \$388.1 million for the year ended December 31, 2014. This increase was primarily attributable to the surgical facilities we acquired in connection with the Symbion transaction on November 3, 2014.

Cost of Revenues. Cost of revenues increased to \$669.3 million for the year ended December 31, 2015 compared to \$254.2 million for the year ended December 31, 2014 primarily attributable to the surgical facilities we acquired in connection with the Symbion transaction on November 3, 2014. As a percentage of revenues, cost of revenues were 69.7% for the 2015 period and 63.0% for the 2014 period.

General and Administrative Expenses. General and administrative expenses were \$56.0 million for the year ended December 31, 2015 compared to \$31.5 million for the year ended December 31, 2014 primarily due to the acquisition of Symbion on November 3, 2014 and the acceleration of stock compensation in connection with the IPO of \$6.2 million. As a percentage of revenues, general and administrative expenses were 5.8% for the 2015 period compared to 7.8% for the 2014 period.

Depreciation and Amortization. Depreciation and amortization expenses increased to \$34.5 million for the year ended December 31, 2015 compared to \$15.1 million for the year ended December 31, 2014 primarily due to the acquisition of Symbion on November 3, 2014. As a percentage of revenues, depreciation and amortization expenses were 3.6% for the 2015 period and 3.7% for the 2014 period.

Provision for Doubtful Accounts. The provision for doubtful accounts increased to \$23.6 million for the year ended December 31, 2015 compared to \$9.5 million for the year ended December 31, 2014 primarily due to the acquisition of Symbion on November 3, 2014. As a percentage of revenues, the provision for doubtful accounts was 2.5% for the 2015 period and 2.4% for the 2014 period.

Income from Equity Investments. Income from equity investments was \$3.8 million in the year ended December 31, 2015 compared to \$1.3 million in the year ended December 31, 2014 primarily due to the acquisition of Symbion on November 3, 2014 as we had no equity method investments prior to the acquisition.

(Gain) Loss an Disposal or Impairment of Long-Lived Assets. Net. The net gain on disposal or impairment of long-lived assets was \$2.1 million for the year ended December 31, 2015 compared to a \$1.8 million net loss for the year ended December 31, 2014.

Loss on Debt Refinancing. We incurred \$16.1 million as a loss on debt refinancing for the year ended December 31, 2015 compared to \$23.4 million for the year ended December 31, 2014, related to the paydown of the Second Lien during 2015 and the refinancing in connection with the Merger during 2014.

Merger Transaction and Integration Costs. We incurred \$17.9 million of merger transaction and integration costs for the year ended December 31, 2015 compared to \$21.7 million for the year ended December 31, 2014 all related to the Merger.

Termination of Management Agreement and IPO Costs. We incurred \$5.8 million of costs related to the termination of our management agreement with Bayside Capital, Inc. and other related IPO costs for the year ended December 31, 2015.

Electronic Health Records Incentives Income. Income from electronic health records incentives was \$1.8 million for the year ended December 31, 2015 compared to \$3.4 million for the year ended December 31, 2014.

Operating income. Our operating income was \$144.8 million for the year ended December 31, 2015 compared to \$50.8 million for the year ended December 31, 2014. The increase in the 2015 period from the 2014 period is primarily attributable to the surgical facilities acquired in connection with the Symbion transaction on November 3, 2014. As a percentage of revenues, operating income was 15.1% for the 2015 period and 12.6% for the 2014 period. During the year ended December 31, 2015, we recorded \$17.9 million of merger transaction and integration costs related to the Symbion acquisition, a loss on debt extinguishment of \$16.1 million, IPO equity-based compensation expense of \$6.2 millioo, termination of management agreement and IPO costs of \$5.8 million and recorded a gain of \$2.1 million related to the sale of our ownership interest in a surgical facility. Excluding the impact of these items, our operating income margin was 19.7% for the year ended December 31, 2015. Effecting the 2014 period for the Symbion acquisition, our operating income margin for the year ended December 31, 2015.

Tax Receivable Agreement Expense. We incurred tax receivable agreement expense of \$119.9 million for the year ended December 31, 2015 compared to \$3.7 million for the year ended December 31, 2014 due to the execution of the TRA on September 30, 2015 and the release of the valuation allowance previously recorded against our deferred tax nesses

Interest Expense, Net. Interest expense, net, increased to \$101.0 million for the year ended December 31, 2015 compared to \$62.1 million for the year ended December 31, 2014. The increase was primarily attributable to the new capital structure used to finance the acquisition of Symbion on November 3, 2014.

Income Tax (Benefit) Expense. Income tax benefit was \$149.0 million for the year ended December 31, 2015 compared to income tax expense of \$15.8 million for the year ended December 31, 2014. The effective tax rate was 195.7% for the year ended December 31, 2015 compared to (139.5)% for the year ended December 31, 2014. The effective tax rate was primarily attributable to the tax-effect of the release of the valuation allowance during the year ended December 31, 2015.

Net Income Attributable to Non-Controlling Interests. Net income attributable to non-controlling interests increased to \$71.4 million for the year ended December 31, 2015 compared to \$38.8 million for the year ended December 31, 2014. This increase was primarily attributable to the surgical facilities we acquired in connection with the Symbion transactian on November 3, 2014. As a percentage of revenues, net income attributable to non-controlling interests was 7.4% for the 2015 period and 9.6% for the 2014 period.

Liquidity and Capital Resources

Operating Activities

The primary source of our operating cash flow is the collection of accounts receivable from federal and state agencies (under the Medicare and Medicaid programs), managed care health plans, commercial insurance companies and individuals. During the year ended December 31, 2016, our cash flow provided by operating activities increased to \$125.2 million compared to \$84.5 million in the year ended December 31, 2015. This increase was primarily related to the growth from acquisition activity occurring subsequent to the 2015 period. At December 31, 2016, we had working capital of \$175.2 million compared to \$129.7 million at December 31, 2015.

Investing Activities

Net eash used in investing activities during the year ended December 31, 2016 was \$184.7 million, which included \$39.1 million related to purchases of property and equipment, including \$4.9 million related to the relocation of our hospital in Great Falls, Montana. Additionally, we paid \$146.4 million in eash for acquisitions (net of eash acquired), of which \$129.8 million, excluding the \$16.6 million of contingent acquisitinn consideration, related to the purchase of six surgical facilities, one of which was merged with an existing facility, three anesthesia practices, eleven physician practices, a lab and a pharmacy. The remaining amount included an additional payment of \$16.6 million in fund the final eserow payment related to the Merger. Further, we received \$765,000 in proceeds for the sale of our interests in a surgical facility.

Net cash used in investing activities during the year ended December 31, 2015 was \$134.8 million, which included \$33.4 million related to purchases of property and equipment. Additionally, we purchased five sargical facilities, thirteen physician practices, four anesthesia practices and an urgent care facility for an aggregate purchase price af \$112.6 million (net of cash acquired). We received \$11.2 million in aggregate proceeds for the sale of our interests in three surgical facilities.

Financing Activities

Net cash provided by financing activities during the year ended December 31, 2016 was \$71.3 million. During this period, we made distributions to non-controlling interest holders of \$65.8 million and payments related to ownership transactions with consolidated affiliates of \$20.1 million. Further, we made repayments on our long-term deht of \$473.4 million offset by borrowings of \$650.7 million. Our repayments and borrowings include \$156.5 million in draws and \$196.8 million in repayments on our Revolver during the period. In additioo, we made payments of deht issuance costs of \$14.3 million and a penalty on the prepayment of debt of \$4.9 million during the period.

Net cash provided by financing netivities during the year ended December 31, 2015 was \$33.4 million. During this period, we received proceeds from our initial public offering, net of offering costs, of \$251.0 million, made distributions to non-controlling interest holders of \$69.7 million and payments related to ownership transactions with consolidated affiliates of \$12.2 million. We made repayments on our long-term debt of \$328.3 million. These were offset by eash influws from debt borrowings of \$196.4 million.



Long-Term Debt

A summary of long-term debt follows (in thousands):

	Decc	December 31, 2015		December 31, 2014		
2014 Revolver Loan	\$	85,000	\$	125,250	\$	_
2014 First Lien Tem Loans		932,000		861,300		870,000
2014 Second Lien Credit Agreement		. —		246,500		490,000
Senior Unsecured Notes		400,000		—		_
Subordinated Notes		1,000		1,000		1,000
Notes payable and secured loans		42,521		40,615		31,600
Capital lease obligations		13,996		11,316		- 10,755
Less: Unamortized debt issuance costs and discounts		(32,274)		(30,622)		(45,024)
Total debt		1,442,243		1,255,359		1,358,331
Less: Current maturities		27,822		27,247		22,088
Total long-term debt	\$	1,414,421	\$	1,228,112	S	1,336,243

2014 Revolver Loon

The proceeds of the 2014 Revolver Loan ("Revolver") may be used for working capital, acquisitions and development activities and general corporate purposes in an aggregate principal amount at any time outstanding not to exceed \$150.0 million. Commitments under the Revolver terminate and the loans made thereunder mature on November 3, 2019. On October 7, 2015, we entered into an amendment to the 2014 First Lien Credit Agreement to increase certain lenders' commitments under the Revolver from \$80.0 million to an aggregate principal amount outstanding at any time not to exceed \$150.0 million. We have the option of classifying borrowings under the Revolver as either Alternate Base Rate ("ABR") loans or Euradollar ("ED") loans. The interest base rate on an ABR loan is equal to the greatest of (a) the Prime Rate in effect on such day, (b) the Federal Funds Effective Rate in effect on such day plus 0.50% and (c) the adjusted LIBO Rate for a Eurodollar Borrowing with a one-month interest period plus 1.00%. In addition to the base rate, we are required to pay a 3.25% margin for ABR loans. The interest base rate on an ED loan is equal to (x) the LIBO Rate for such Eurodollar borrowing in effect for such Interest Period divided by (y) One minus the Statutory Reserves (if any) for such Eurodollar Borrowing for such interest period. In addition to the base rate, we are required to pay a 4.25% margin for ED loans.

We paid \$2.3 million in connection with obtaining the Revolver and recorded this amount as debt issuance costs, which is presented, net of accumulated amortization of approximately \$985,000 and \$530,000, in the accompanying consolidated balance sheets as of December 31, 2016 and December 31, 2015, respectively.

We must also pay quarterly commitment fees of 0.50% per annum of the average daily unused amount of the Revolver. As of December 31, 2016, our availability on the Revolver was \$61.9 million (including outstanding letters of credit of \$3.1 million).

The credit agreement that governs the Revolver contains various covenants that include limitations on our indebtedness, liens, acquisitions and investments. It additionally includes the requirement that, if triggered, we maintain a net leverage ratio within a specified range. At December 31, 2016, we were in compliance with the covenants contained in the credit agreement.

2014 First Lien Credit Agreement

The 2014 First Lien Term Loans ("2014 First Lien") is a senior secured obligation of Surgery Center Holdings, Inc. and is guaranteed on a senior secured basis by us and certain of our subsidiaries. The 2014 First Lien matures on November 3, 2020. On March 24, 2016, Surgery Center Holdings, Inc. and certain of our subsidiaries entered into an amendment to the 2014 First Lien to obtain an incremental seaior secured term loan in an aggregate principal amount of \$80.0 million, which increased the total term loan obligation under the 2014 First Lien to \$950.0 million. We used the proceeds of the incremental term loan to fund certain proposed acquisitions and for other corporate purposes. On September 26, 2016, we entered into an amendment to the 2014 First Lien to a amendment to the 2014 First Lien to a amendment to the 2014 First Lien to reduce the interest onargins far an ABR loan to 2.75% and fur an ED loan to 3.75%.

We have the optian of classifying the 2014 First Lien as either an ABR loan or an ED loan. The interest base rate on an ABR loan is equal to the greatest of (a) the Prime Rate in effect on such day, (b) the Federal Funds Effective Rate in effect on such day plus 0.50%, and (c) the Adjusted LIBO Rate for a Eurodollar Borrowing with a one-month interest period plus 1.00%; provided that the base rate shall not be less than 2.00% per annum. In addition to the base rate, we are required to pay a 2.75% margin for ABR loans. The interest base rate on an ED loan is equal to (x) the LIBO Rate for such Eurodollar Borrowing in effect for such Interest Period divided by (y) One minus the Statutory Reserves (if nny) for such Eurodollar Borrowing for such interest period; provided that the rate shall not be less than 1.00% per annum. In addition to the base rate, we are required to pay a 2.75% margin for ABR loans. The interest Borrowing for such interest period; provided that the rate shall not be less than 1.00% per annum. In addition to the base rate, we are required to pay a 3.75% margin for ED loans. Accrued interest is payable in arrears on a quarterly basis. Within five business days after the earlier of (i) 90 days after the end of each fiscal year or (ii) the date on which financial statements have been delivered, we are required to make mandatory prepayments in amounts calculated in accordance with the excess cash flow provisians of the 2014 First Lien Credit Agreement. There were no excess cash flow payments required as of December 31, 2016.



The credit agreement that governs the 2014 First Lien contains various covenants that include limitations on our indebtedness, liens, acquisitions and investments. At December 31, 2016, we were in compliance with the covenants contained in the credit agreement. The 2014 First Lien is collateralized by substantially all of our assets.

Scheduled muortization of the discnunt recorded in connection with the 2014 First Lien Credit Agreement follows (in thousands):

January 1, 2017 through December 31, 2017	4,844
January 1, 2018 through December 31, 2018	5,053
January 1, 2019 through December 31, 2019	5,274
January 1, 2020 through November 3, 2020	5,045
Total discount on First Licn Credit Agreement	\$ 20,216

2014 Second Lien Credit Agreement

The 2014 Second Lien Credit Agreement ("2014 Second Lien"), entered into nn Nnvember 3, 2014, was prepaid in full on March 31, 2016 as described below. The 2014 Second Lien was a senior secured obligation of Surgery Center Holdings, Inc. and was guaranteed on n senior secured basis by the Company and certain of its subsidiaries.

On October 6, 2015, we prepaid \$243.5 million in principal, net of the write-off of discounts and issuance costs totaling \$8.3 million, and \$65,000 of accrued interest on the 2014 Second Lien. Further, we incurred a prepayment penalty of 3% of the aggregme principal amount or \$7.3 million. The write-off of the discounts nnd issuance costs, the prepayment penalty as well as certain ruler costs are presented as a loss on debt extinguishment of \$16.1 million in the accompanying consolidated statement of operations as of December 31, 2015. On March 31, 2016, we repaid the remaining principal of the 2014 Second Lien of \$252.8 million with the proceeds of the issuance of the Senior Unsecured Notes, of which \$1.3 million was accrued interest. In connection with the prepayment, we incurred a loss on debt refinancing of \$8.3 million which included the write-off of loan costs and the original issue discount and a prepayment penalty.

Senior Unsecured Notes

Effective March 31, 2016, one of our subsidiaries, Surgery Center Holdings, Inc., issued \$400.0 million in gross proceeds of senior unsecured notes due April 15, 2021 (the "Senior Unsecured Notes"). The Senior Unsecured Notes bear interest at the rate of 8.875% per year, payable semi-annually on April 15 and October 15 of each year. The Senior Unsecured Notes are a senior unsecured obligation of Surgery Center Holdings, Inc. and are guaranteed on n senior unsecured basis by each of Surgery Center Holdings, Inc.'s existing and future domestic wholly owned restricted subsidiaries that guarantees the Revolver and the 2014 First Lien.

We may redeem up to 35% of the aggregate principal amount of the Senior Unsecured Notes, at any time before April 15, 2018, with the net cash proceeds of certain equity offerings at n redemption price equal to 108.875% of the principal amount to be redeemed, plus accrued and unpaid interest to, but excluding, the date of redemption, provided that nt least 50% of the aggregate principal amount of the Senior Unsecured Notes remain outstanding immediately after the occurrence of such redemption and such redemption occurs within 180 days of the date of the closing of any such qualified equity offering.

We may redeem the Senior Unsecured Notes, in whole or in part, at any time prior to April 15, 2018 at a price equal to 100.000% of the principal amount of the noies redeemed plus an applicable make-whole premium, plus accrued and unpaid interest, if any, to, but excluding, the date of redemption. We may redeem the Senior Unsecured Notes, in whole or in part, at any time on or after April 15, 2018, plus accrued and unpaid interest, if any, to the date of redemption plus a redemption price equal to a percentage of the principal amount of the notes redeemed based on the following redemption schedule:

April 15, 2018 to April 14, 2019	106.656%
April 15, 2019 to April 14, 2020	104.438%
April 15, 2020 and thereafter	100.000%

If one of the Company's subsidiaries, Surgery Center Holdings, Inc., experience a change in control under certain circumstances, we must offer to purchase the notes at a purchase price equal to 101% of the principal amount, plus accrued and unpaid interest to, but excluding, the date of repurchase.

The Senior Unsecured Notes contain customary affirmative and negative covenants, which among other things, limit our ability to incur additional debt, pay dividends, create or assume liens, effect transactions with its affiliates, guarantee payment of certain debt securities, self assets, merge, consolidate, enter into acquisitions and effect sale and leaschack transactions.

In connection with the offering of the Senior Unsecured Notes, we incurred debt issuance costs of \$8.4 million.



Scheduled amortization of the discount recorded in connection with the Senior Unsecured Notes follows (in thousands):

January 1, 2017 through December 31, 2017	2,379
January 1, 2018 through December 31, 2018	2,618
January 1, 2019 through December 31, 2019	2,888
January 1, 2020 through December 31, 2020	3,196
January 1, 2021 through April 15, 2021	977
Total discount on First Lien Credit Agreement	\$ 12,058

Other Debt Transactions

On January 27, 2014, we obtained \$90.0 million in additional borrowings on the Credit Facilities to return capital to shareholders. We recorded \$1.4 million and \$2.9 million as a reduction of the carrying value of the additional borrowings as original issue discount and amounts paid to lender for debt related issuance costs, respectively, which are accreted to interest expense over the term of the loan. During the year ended December 31, 2014, approximately \$380,000 was accreted to interest expense. The \$90.0 million in additional borrowings, including the related debt issuance costs, were included in the extinguishment of debt that was financed with the proceeds of the Facilities obtained in connection with the acquisition of Symbion on November 3, 2014.

Subordinated Notes

Effective April 11, 2013, we amended and reduced the size of our subordinated debt facility ("Subordinated Notes") to \$1.0 million from \$53.8 million. Through a separate transaction in April 2013, H.I.G. Surgery Centers, LLC, our affiliate, purchased the Subordinated Notes from an independent third party. At December 31, 2016 and December 31, 2015, the debt is payable to H.I.G. Surgery Centers, LLC and mature on August 4, 2017. Effective January 1, 2014, the Subordinated Notes bear interest of 17.00% per annum.

Notes Payable and Secured Loans

Certain of our subsidiaries have outstanding bank indebtedness, which is collateralized by the real estate and equipment owned by the surgical facilities to which the loans were made. The various bank indebtedness agreements contain covenants to maintain certain financial ratios and also restrict encumbrance of assets, creation of indebtedness, investing activities and payment of distributions. At December 31, 2016, we were in compliance with the covenants contained in the credit agreement. The outstanding balance on notes payable to financial institutions was \$42.5 million, \$40.6 million and \$31.6 million as of December 31, 2016, 2015 and 2014, respectively. As of December 31, 2016, the Company and its subsidiaries also provide a corporate guarantee of certain indebtedness of the Company's subsidiaries.

Capital Lease Obligations

We are liable to various vendors for several equipment leases. The carrying value of the leased assets was \$15.4 million and \$12.3 million as of December 31, 2016 and 2015, respectively.

Summary

We believe we have sufficient liquidity in the next 12 to 18 months as described above. Nevertheless, we continue to monitor the state of the financial and credit markets and our current and expected liquidity and capital resource needs, and intend to continue to explore various financing alternatives to improve capital structure, including reducing debt, extending maturities or relaxing financial covenants. These may include new equity or debt financings or exchange offers with existing security holders (including exchanges of debt or debt or equity) and other transactions involving our outstanding securities, given their secondary market trading prices. We cannot assure you, if we pursue any of these transactions, that we will be successful in completing a transactioe on attractive terms, or at all.

EBITDA, Adjusted EBITDA and Credit Agreement EBITDA

When we use the term "EBITDA," we are referring to net income minus (a) net income attributable to non-controlling interests <u>plus</u> (b) income tax expense (benefit). (c) interest expense, net, and (d) depreciation and amortization. Non-controlling interests represent the interests of third parties, such as physicians, and in some cases, healthcare systems that own m interest in surgical facilities that we consolidate for financial reporting purposes. Our operating strategy is to apply a market-based approach in structuring our partnerships with individual market dynamics driving the structure. We believe that it is helpful to investors to present EBITDA as defined above because it excludes the portion of net income attributable to these third-party interests and clarifies for investors our portion of EBITDA generated by our surgical facilities and other operations.

We use EBITDA as a measure of liquidity. We have included it because we believe that it provides investors with additional information about our ability to incur and service debt and make capital expenditures. When we use the term "Adjusted EBITDA", we are referring to EBITDA, as defined above, adjusted for (a) management fee, (b) merger transaction, integration and practice acquisition casts, (c) nan-cash stock compensation expense, (d) loss on debt refinancing, (e) contingent acquisition compensation expense, (f) tax receivable agreement expense, (g) termination of management agreement and IPO costs, (h) gain an litigation settlement and (i) loss (gain) on disposal or impairment of long-lived assets.

We use "Credit Agreement EBITDA" to determine our compliance under certain covenants pursuant to our credit facilities. When we use the term "Credit Agreement EBITDA," we are referring to Adjusted EBITDA, as defined above, further adjusted for (a) acquisitions,



(b) non-cash expenses and (c) de novo start-up losses. These adjustments do not relate to our historical financial performance and instead relate to estimates compiled by our management and calculated in conformance with the definition of "Consolidated EBITDA" used in the credit agreements governing our credit facilities.

EBITDA, Adjusted EBITDA and Credit Agreement EBITDA are not measurements of financial performance or liquidity under GAAP. They should not be considered in isolation or as a substitute for net income, operating income, cash flows from operating, investing or financing activities, or any other measure calculated in accordance with generally accepted accounting principles. The items excluded from EBITDA, Adjusted EBITDA and Credit Agreement EBITDA are significant components in understanding and evaluating financial performance and liquidity. Our calculation of EBITDA, Adjusted EBITDA and Credit Agreement EBITDA may not be comparable to similarly titled measures reported by other companies.

The following table reconciles EBITDA and Adjusted EBITDA to net income (in thousands):

		Year Ended December 31,					
	2016			2015	2014		
Consolidated Statements of Operations Data (in thousands):							
Net income	\$	85,083	\$	72,845 \$	(27,052)		
(Minus):							
Net income attributable to non-controlling interests		75,630		71,416	38,845		
Plus (minus):							
Income tax expense (benefit)		7,095		(148,982)	15,758		
Interest expense, not		100,571		100,980	62,101		
Depreciation and amortization		39,551		34,545	15,061		
EBITDA		156,670		(12,028)	27,023		
Plus							
Management fee (1)		_		2,250	2,161		
Merger transaction, integration and practice acquisition costs		11,617		20,579	21,690		
Termination of management agreement and IPO costs	-	_		5,834			
Tax receivable agreement expense		3,733		119,911	_		
Non-cash stock compensation expense		2,021	1.11	7,502	942		
Loss on debt refinancing		11,876		16,102	23,414		
Contingent acquisition compensation expense		5,092			· <u> </u>		
Gain on litigation settlement		(14,101)		_	_		
Loss (gain) on disposal or impairment of long-lived assets, net		2,355		(2,097)	1,804		
Adjusted EBITDA	\$	179,263	\$	158,053 \$	77,034		

(1): Fee payable pursuant the Manngement and Investment Advisory Services Agreement between the Company and Uayside Capital, Inc. which terminated in connection with aur IPO.

SURGERY PARTNERS, INC. MANAGEMENT'S DISCUSSION AND ANALYSIS

The following table reconciles EBITDA, Adjusted EBITDA and Credit Agreement EBITDA to net income (in thousands and unaudited):

		fonths Ended ber 31, 2016
Condensed Consolidated Statements of Operations Data (in thousands):		_
Net income	\$	85,083
(Minus):		
Net income attributable to non-controlling interests		75,630
Plus (minus):		
Income tax expense		7,095
Interest expense, net	:	100,571
Depreciation and amortization		39,551
EBITDA		1 56,670
Phus:		
Merger transaction, integration and practice acquisition costs		11,617
Tax receivable agreement expense		3,733
Non-cash stock compensation expense		2,021
Contingent acquisition compensation expense		5,092
Loss on debi refinancing		[1,876
Gain on litigation settlement		(14,101)
Loss on disposal nr impairment of long-lived assets, net		2,355
Adjusted EBITDA		179,263
Plus:		
Acquisitions (1)		40,757
Non-cash expenses		1,596
De novo stari-up losses (2)		913
Credit Agreement EBITDA	S	222,529

(1): Represents impact of acquired anesthesia entities, physician practices and surgical facilities as if each acquisition hnd occurred on January 1, 2016 including cost savings from reductions in corporate overhead, supply chain rationalization, enhanced physician engagement, improved payor contracting and revenue synergies associated with rolling out our suite of ancillary services throughout both the acquired entities and Symbion portfolio. Further, this includes revenue synergies from other business initiatives as defined in the Credit Agreement.

(2): Reintes to the losses associated with de novo in-market physician practices opened during the last twelve months.

Contractual Obligations and Cammercial Commitments

The following table summarizes our contractual obligations by period as of December 31, 2016 (in thousands):

	Payments Due by Period										
	Total			than 1 year		I-3 years		4-5 years	м 	ore ttian 5 years	
Long-term debt, including current maturilies	\$	1,460,522	\$	22,963	\$	122,988	\$	1,310,677	\$	3,894	
Cash interest obligations		331,091		82,537		[61,814		86,740			
Capital lease obligations		13,996		4,860		6,912		2,168		56	
Operating lease obligations		335,316		46,517		82,098		63,143		143,558	
Other financing obligations ⁽¹⁾		53,927		1,274		3,643		5,444		43,567	
Total contractual obligations (2), (3)	\$	2,194,852	S	158,151	s	377,455	\$	1,468,172	\$	191,075	

(i) Other financing obligations include a payable to the hospital facility lessor at our surgical hospital located in Idnho Falls, Idaho relating to the land, building and improvements at this facility and a payable to the facility lessor in Ocala, Florida relating to the building at this facility.

(2) We expect to pny \$16.6 million in future contingent purchase compensation payments over the remaining performance period, April 2016-April 2019. These payments with be made should the requirements for continuing employment agreed to in the respective acquisition agreements he met.

SURGERY PARTNERS, INC. MANAGEMENT'S DISCUSSION AND ANALYSIS

(3) We estimate the total amounts payable under the TRA to be approximately \$123.3 million, if the tax benefits of related deferred tax assets are ultimately realized. Due to the nature of the TRA, we cannot reasonably estimate the timing of they payments. Of the total amount payable, we expect to pay approximately \$1.0 million of the liability during the year ending December 31, 2017.

Inflation

Inflation and changing prices have not significantly affected our operating results or the markets in which we operate.

Recent Accounting Pronouncements

In May 2014, the FASB issued ASU 2014-09, "Revenue from Contracts with Customers," which outlines a single comprehensive madel for recognizing revenue and supersedes most existing revenue recognition guidance, including guidance specific to the healthcare industry. This ASU pravides companies the option of applying a full or modified retrospective approach upan adoption. This ASU was originally set to be effective for fiscal years beginning after December 15, 2016, and early adoption was not permitted. In July 2015, the FASB deferred the effective date for the standard to be effective for fiscal years beginning after December 15, 2017. The FASB will now permit companies to carly adopt within one year of the new effective date. We will adopt this ASU on January 1, 2018 and currently plan to adopt using the full retrospective method. We continue ta assess the impact of this ASU on our consolidated financial position, results of aperations, cash flows and financial disclosures but anticipates the most significant change will be how the estimate for the allowance for doubtful accounts will be recognized under the new standard.

In February 2015, the FASB issued ASU 2015-02, "Consolidatian: Amendments to the Consalidation Analysis," which amends the current consolidation guidance, including introducing a separate consolidation analysis specific to limited partnerships and other similar entities. Under this analysis, limited partnerships and other similar entities under this analysis, limited partnerships and other similar entities will be considered a variable-interest entity unless the limited partners hold substantive kick-out rights or participating rights. The provisions of ASU 2015-02 are effective for annual reporting periods beginning after December 15, 2015. We adopted this ASU on January I, 2016. The adoption of this ASU did not have a material impact on our consolidated financial position, results of operations, cash flows and financial disclosures.

In April 2015, the FASB issued ASU 2015-03, "Simplifying the Presentation of Debt Issuance Costs," which simplifies the presentation of debt issuance costs by requiring debt issuance casts related to a recognized debt liability be presented in the balance sheet as a direct deduction from the earrying amount of that debt hiability, consistent with debt discounts. ASU 2015-03 is effective for fiscal years, and interim periads within those years, beginning after December 15, 2015. Early adoption is permitted, and the new guidance should be applied retrospectively. We adopted this ASU on January 1, 2016 retrospectively for all periods presented. As a result of the adaption of this ASU, we reclassified approximately \$2.2 million at December 31, 2015, respectively, from deferred loan costs to long-term debt. The adoption af this ASU did not have a material impact on aur consolidated financial position, results of operations, cash flows and financial disclosures.

In August 2015, the FASB issued ASU 2015-15, "Presentation and Subsequent Measurement of Debt Issuance Costs Associated with Line-of-Credit Arrangements" which elarifies the SEC staff's position an presenting and measuring debt issuance costs incurred in connection with line-of-credit arrangements given the lack of guidance on this topic in ASU 2015-03. The SEC staff has announced that it would "nat object to an entity deferring and presenting debt issuance costs as an asset and subsequently amartizing the deferred debt issuance costs ratably over the term of the line-of-credit arrangement." We adopted this ASU on January 1, 2016 retrospectively for all periods presented. The adoption of this ASU did not have a material impact on our consolidated financial position, results of operations, cash flows and financial disclosures.

In September 2015, the FASB issued ASU 2015-16, "Business Combinations: Simplifying the Accounting for Measurement-Period Adjustments" which climinates the requirement for an acquirer to retrospectively adjust its financial statements far changes to provisional amounts that are identified during the measurement-period following the consummation of a business combination. Instead, ASU 2015-16 requires these types of adjustments to be made during the reporting period in which they are identified and would require additional disclosure or separate presentation of the portion of the adjustment that would have been recorded in the previously reported periods as if the adjustment to the provisional amounts had been recognized as of the acquisition date. ASU 2015-16 is effective prospectively for fiscal years beginning after December 15, 2015, including interim periods within those years. We adopted this ASU on January 1, 2016. The adoption of this ASU did not have a material impact on aur consolidated financial positinn, results of operations, cash flows and financial disclosures.

In February 2016, the FASB issued ASU Na. 2016-02, "Leases", which will require, among other items, lessees to recognize most leases as assets and liabilities on the balance sheet. Qualitative and quantitative disclosures will be enhanced to better understand the amount, timing and uncertainty of eash flows arising from leases. This guidance is effective for financial statements issued for fiscal years beginning after December 15, 2018, and interim periods within those fiscal years, with early adoption permitted. We believe the primary effect of odapting the new standard will be to record right-of-use assets and obligations for current operating leases.

In March 2016, the FASB issued ASU 2016-07, "Investments- Equity Method and Joint Ventures," which allows investments that now meet equity method treatment that were previously accounted for under a different method to apply the equity method prospectively from the date the investment qualifies for equity method treatment. ASU 2016-07 is effective prospectively for fiscal years beginning after December 15, 2016, including interim periods within those years. Early adoption is permitted. We are currently evaluating the impact this new guidance may have on the consolidated financial position, results of operations and eash flows.



SURGERY PARTNERS, INC. MANAGEMENT'S DISCUSSION AND ANALYSIS

In March 2016, the FASB issued ASU 2016-09, "Improvements to Employee Share-Based Payment Accounting," which simplifies the accounting for share-based payments including the income tax consequences, elassification of certain awards and treatment of forfeitures. ASU 2016-09 is effective prospectively for fiscal years beginning after December 15, 2016, including interim periods within those years. Early adoption is permitted. We early adopted this ASU during the first quarter of 2016. The adoption of this ASU did not have a material impact on our consolidated financial position, results of operation, eash flows and financial disclosures.

In August 2016, the FASB issued ASU 2016-15, " Classification of Certain Cash Receipts and Cash Payments," which clarifies the classification of certain cash receipts and cash payments on the statement of cash flows. ASU 2016-15 is effective retrospectively for fiscal years beginning after December 15, 2017, including interim periods within those years. Early adoption is permitted. We are currently evaluating the impact this new guidance may have on the consultated cash flows.

In October 2016, the FASB issued ASU 2016-17, "Interests Held through Related Parties That Are under Common Control," which modifies existing guidance with respect to how a decision maker that holds an indirect interest in a VIE through a common control party determines whether it is the primary beneficiary of the VIE as part of the analysis of whether the VIE would need to be consolidated. Under the ASU, a decision maker would need to consider only its proportionate indirect interest in the VIE held through a common control party. Previous guidance had required the decision maker to treat the common control party's interest in the VIE as if the decision maker held the interest itself. As a result of the ASU, in certain cases, previous consolidation conclusions may change. ASU 2016-17 is effective prospectively for fiscal years beginning after December 15, 2016, including interim periods within those years. Early adoption is permitted. We are eurrently evaluating the impact this new guidance may have on the consolidated financial position, results of operations and eash flows.

In November 2016, the FASB issued ASU 2016-18, "Statement of Cash Flows: Restricted Cash," which will require the reconciliation of restricted cash in the statement of cash flows. ASU 2016-18 is effective retrospectively for fiscal years beginning after December 15, 2017, including interim periods within those years. Early adoption is permitted. The adoption of this ASU will not have a material inpact on nur consolidated cash flows.

In January 2017, the FASB issued ASU 2017-01, "Business Combinations - Clarifying the Definition of a Business," which narrows the definition of a business when evaluating whether transactions should be accounted for as asset acquisition or business combination. ASU 2017-01 is effective for fiscal years beginning after December 15, 2017, including interim periods within those years. Early adoption is permitted. We are currently evaluating the impact this new guidance may have on the consolidated financial position, results of operations and eash flows.

In January 2017, the FASB issued ASU 2017-04, "Simplifying the Test for Gaodwill Impairment," which eliminates the requirement to calculate the implied fair value of goodwill (i.e., Step 2 of the current gondwill impairment test) to measure a goodwill impairment charge. Instead, entities will record an impairment charge based on the excess of a reporting unit's carrying amount over its fair value (i.e., measure the charge based on the current Step 1). ASU 2017-04 is effective for fiscal years beginning after December 15, 2019, including interim periods within those years. Early adoption is permitted for annual and interim periods after January 1, 2017. We are currently evaluating the impact this new guidance may have on the consolidated financial position, results of operations and cash flows. The adoption of ASU 2017-04 would only impact our financial statements in situations where an impairment of a reporting unit's assets is determined.

Item 7A. Quantitative and Qualitative Disclosures about Market Risk

We are subject to market risk primarily from expnsure to changes in interest rates based on our financing, investing and cash management activities. We utilize a balanced mix of maturities along with both fixed rate and variable rate debt to manage our exposures to changes in interest rates, and do not hold nr issue any derivative financial instruments for this purpose.

Our variable debt instruments are primarily indexed to the prime rate or LIBOR. Interest rate changes would result in gains or losses in the market value of our fixed rate debt portfolio due to differences in market interest rates and the rates at the inception of the debt agreements. At December 31, 2016, \$469.5 million of nur outstanding debt was in fixed rate instruments and the remaining \$917.4 million was in variable rate instruments. Assuming a hypothetical 100 basis points increase in LIBOR on nur debt as of December 31, 2016 based on the level outstanding debt in variable rate instruments at that time, our annual interest expense would increase by approximately \$1.8 million. Although there can be no assurances that interest rates will not change significantly, we do not expect changes in interest rates to have a material effect on our net earnings or cash flows in 2017 based on our indebtedness at December 31, 2016.

Item 8. Financial Statements and Supplementary Data

Information with respect to this Item is contained in our consolidated financial statements beginning on Page F-1 of this report.

Item 9. Changes in and Disagreements With Accountants on Accounting and Financial Disclosure

None.

Item 9A. Controls and Procedures

Disclosure Controls and Procedures and Limitations on the Effectiveness of Controls

We maintain a system of "disclosure controls and procedures" (as such term is defined in Rule 13a-15(e)) under the Exchange Act) that are designed to ensure that information required to be tlisclosed in the reports that we file under the Exchange Act is recorded,



processed, summarized and reported within the time periods specified in the SEC's rules and forms. Disclosure controls and procedures include, without limitation, controls and procedures designed to ensure that information required to be disclosed by us in the reports that we file or furnished under the Exchange Act is accumulated and communicated to our management, including our principal executive officer and principal financial officer, or persons performing similar functions, as appropriate to allow timely decisions regarding required disclosure.

In designing and evaluating our disclosure controls and procedures, our manugement, including our principal executive officer and principal financial officer, recognizes that any set of controls und procedures, no matter how well-designed and operated, can provide only reasonable, aot absolute, assurance of achieving the desired control objectives. Further, the design of a control system must reflect the fact that there are resource constraints, and the benefits of controls must be considered relative to their costs. Because of the inherent limitations in all control systems, no evaluation of controls can provide absolute assurance that all control issues and instances of fraud, if any, with the Company have been detected. These inherent limitations include the realities that judgments in decision-making can be faulty ond that breakdowns can occur because of simple error or mistake. A dditionally, controls can be eircumvented by the individual acts of some persons, by collusion of two or more people or by management override of controls. For these reasons, internal control over financial reporting may not prevent or detect misstatements. Also, projections of any evaluation of effectiveness to future periods are subject to the risk that controls may become inadequate because of changes in conditions, or that the degree of compliance with the policies or procedures may deteriorate.

Management, with the participation of our chief executive officer and chief financial officer, evaluated the effectiveness of our disclosure controls and procedures as of the end of the period covered by this report. Based on the evaluation of our disclosure controls and procedures conducted as of December 31, 2016, our chief executive officer and chief financial officer concluded that, as of such date, our disclosure controls and procedures were not effective as a result of the material weakness that existed in our internal control over financial reporting, as described in Management's Report on Internal Control Over Financial Reporting below.

Management's Report on Internal Control Over Financial Reporting

Management is responsible for establishing and maintaining adequate "internal coatrol over financial reporting" (as such term is defined in Rule 13a-15(f)) under the Exchange Act) for the Company. Internal control over financial reporting includes maintaining records that in reasonable detail accurately and fairly reflect our transactions and disposition of assets; providing reasonable assurance that transactions are recorded as necessary for preparation of our financial statements; providing reasonable assurance that transactions are recorded as necessary for preparation of our financial statements; providing reasonable assurance that receipts and expenditures are made only in accordance with management and board authnrizations; and providing reasonable assurance regarding prevention or timely detection of unauthorized acquisition, use or disposition of our assets that could have a material effect on our financial statements. Internal control over financial reporting is a process designed to provide reasonable assurance regarding the reliability of financial reporting and the preparation of financial statements prepared for external purposes in accordance with GAAP. Because of the inherent limitations in any internal control, no matter how well designed, internal control over financial reporting may nnt prevent or detect misstatements. Also, projections of any evaluation of effectiveness to future periods are subject to the risk that controls may become inadequate because of changes in conditions or that the degree of compliance with the policies or precedures may deteriorate.

Under the supervision and with the participation of management, including the chief executive officer and chief financial officer, we conducted an evaluation of the effectiveness of our internal control over financial reporting as of December 31, 2016. The assessment was based on eriteria established in the framework *Internal Control-Integrated Framework (2013)*, issued by the Committee of Sponsoring Organizations of the Treadway Commission. Based on that evaluation, management, including the chief executive officer and chief financial officer, recognized certain control deficiencies in our internal control over financial reporting pertaining to lack of documentation evidencing certain controls involving revenue, accounts receivable and related allowances, which aggregate to a material weakness as of December 31, 2016. A material weakness in internal control over financial reporting is a deficiency, or a combination of deficiencies, in internal control over financial reporting, such dua there is a reasonable possibility that a material misstatement of a company's annual or interim financial statements will not be prevented or detected on a timely basis by the company's internal controls. As a nest of the identified material weakness, management, including the chief financial officer, one-buded that internal control over financial reporting weatness. As an ot effective as of December 31, 2016. Ernst & Young LLP, the independent registered public accounting firm that audited our financial statements included in this Annual Report on Forn 10-K, has issued an attestation report on the effectiveness of our internal control over financial reporting as of December 31, 2016. Their attestation report is included helow in this Item 9A.

Notwithstanding the identified material weakness as of December 31, 2016, management, including the chief executive officer and chief financial officer, believes that the audited consolidated financial statements contained to this Annual Report on Form 10-K fairly present, in all material respects, our financial condition, results of operations and eash flows firr the fiscal years presented in conformity with GAAP. Additionally, this material weakness did not result to any restatements of our audited and unaudited consolidated financial statements or disclosures for any previously reported periods.

As permitted by SEC guidance, the Company excluded its 2016 acquisitions, as discussed in Note 3 to the consolidated financial statements, from its assessment of and conclusion on the effectiveness of its internal control over financial reporting. As of and for the year ended December 31, 2016, these entities constituted 0.8% of consolidated total assets, and 2.3% of consolidated revenues.

69

Attestation Report of the Registered Public Accounting Firm

Report of Independent Registered Public Accounting Firm

The Board of Directors and Stockholders

Surgery Partners, Inc. (the "Company")

We have audited Surgery Partners, Inc.'s internal control over financial reporting as of December 31, 2016, based on criteria established in Internal Control - Integrated Framework issued by the Committee of Sponsoring Organizations of the Treadway Commission (2013 framework) (the COSO criteria). Surgery Partners, Inc.'s management is responsible for maintaining effective internal control over financial reporting, and for its assessment of the effectiveness of internal control over financial reporting included in the accompanying Management's Report on Internal Control Over Financial Reporting. Our responsibility is to express an opinion on the Company's internal control over financial reporting based on our audit.

We conducted our audit in accordance with the standards of the Public Company Accounting Oversight Board (United States). Those standards require that we plan and perform the audit to obtain reasonable assurance about whether effective internal control over financial reporting was maintained in all material respects. Our audit included obtaining an understanding of internal control over financial reporting, assessing the risk that a material weakness exists, testing and evaluating the design and operating effectiveness of internal control based on the assessed risk, and performing such other procedures as we considered necessary in the circumstances. We believe that our audit provides a reasonable basis for our opinion.

A company's internal control over financial reporting is a process designed to provide reasonable assurance regarding the reliability of financial reporting and the preparation of financial statements for external purposes in accordance with generally accepted accounting principles. A company's internal control over financial reporting includes those policies and procedures that (1) pertain to the maintenance of records that, in reasonable detail, accurately and fairly reflect the transactions and dispositians of the assets of the company; (2) provide reasonable assurance that transactions are recorded as necessary to permit preparation of financial statements in accordance with generally accepted accounting principles, and that receipts and expenditures of the company are being made only in accordance with authorizations of management and directors of the company; and (3) provide reasonable assurance regarding prevention or timely detection of unauthorized acquisition, use, or disposition of the company's assets that could have a material effect on the financial statements.

Because of its inherent limitations, internal control over financial reporting may not prevent or detect misstatements. Also, projections of any evaluation of effectiveness to future periods are subject to the risk that controls may become inadequate because of changes in conditions, or that the degree of compliance with the policies or procedures may deteriorate.

As indicated in the accompanying Management's Report on Internal Control Over Financial Reporting, management's assessment of and conclusion on the effectiveness of internal control over financial reporting did not include the internal controls of its 2016 acquisitions, discussed in Note 3 to the cansolidated financial statements, which is included in the 2016 consolidated financial statements of Surgery Partners, Inc. and constituted 0.8% of consolidated total assets as of December 31, 2016, and 2.3% of consolidated revenues for the year then ended. Our audit of internal control over financial reporting of Surgery Partners, Inc. also did not include an evaluation of the internal control over financial reporting of its 2016 acquisitions, discussed in Note 3 to the consolidated financial statements.

A material weakness is a deficiency, or a combination of deficiencies, in internal control over financial reporting, such that there is a reasonable possibility that a material misstatement of the company's annual or interim financial statements will not be prevented or detected on a timely basis. The following material weakness has been identified and included in management's assessment. A material weakness has been identified pertaining to the aggregation of design and operating deficiencies in certain controls over revenue, accounts receivable and related allowances. We also have audited, in accordance with the standards of the Public Company Accounting Oversight Board (United States), the consolidated balance sheets of Surgery Partners, Inc. as of December 31, 2016 and 2015, and the related consolidated statements of operations, comprehensive income (loss), stockholders' equity (deficit), and cash flows for each of the three years in the period ended December 31, 2016 and our report dated March 10, 2017 expressed an unqualified opinion thereon. This material weakness was considered in determining the nature, timing and extent of audit tests applied in our audit of the 2016 financial statements, and this report does not affect our report dated March 10, 2017, which expressed an unqualified opinion on those financial statements.

In our opinion, because of the effect of the material weakness described above on the achievement of the objectives of the control criteria, Surgery Partners, Inc. has not maintained effective internal control over financial reporting, as of December 31, 2016, based on the COSO criteria.

/s/ Ernst & Young LLP Nashville, Tennessee March 10, 2017

70

Management's Plan for Remediation of the Material Weakness in Internal Control Over Financial Reporting

Management, including the chief executive officer and chief financial officer, is engaging in efforts to remediate the material weakness described above as follows:

- We intend to enhance and implement policies setting forth specific requirements for documentation related to our controls with respect to revenue, accounts receivable and related allowances; and
 - We intend to implement additional review and analysis procedures to ensure that our policies are being followed.

Management believes that these remedial measures will adequately address the material weakness, but may determine that additional remedial measures are required.

Changes in Internal Control over Financial Reporting

Except far the material weakness described above, there have been no changes in our internal contral over financial reporting that necurred during our most recent fiscal quarter that have materially affected, or are reasonably likely to materially affect, our internal control over financial reporting.

Item 9B. Other Information

Nnne.

.

PART III

Item 10. Directors, Executive Officers and Corporate Governance

The information called for by Item 10 is incorporated herein by reference to the definitive Proxy Statement of the Company relating the 2017 Annual Meeting of Stockholders (the "Definitive Proxy Statement"), which the Company intends to file within 120 days after the close of our fiscal year ended December 31, 2016. Item 11. Executive Compensation

The information called for by Item 11 is incorporated herein by reference to the Definitive Proxy Statement referenced above in Item 10.

Item 12. Security Ownership of Certain Beneficial Owners and Management and Related Stockholder Matters

The information called for by Item 12 is incorporated herein by reference to the Definitive Proxy Statement referenced above in Item 10. Item 13. Certain Relationships and Related Transactions, and Director Independence

The information called for by Item 13 is incorporated herein by reference to the Definitive Proxy Statement referenced above in Item 10. Item 14. Principal Accounting Fees and Services

The information called for by Item 14 is incorporated herein by reference to the Definitive Proxy Statement referenced above in Item 10.

PART IV

Item 15. Exhibits and Financial Statement Schedules

(1) Fiaancial Statements

Our Consolidated Financial Statements and Notes thereto are set forth starting on page F-1 of this Annual Report on Form 10-K.

(2) Financial Statement Schedules

All financial schedules have been omitted either because they are not applicable or because the required information is provided in our Consolidated Financial Statements and Notes thereto, starting on page F-1 of this Annual Report on Form 10-K.

(3) Exhibits

The Index to Exhibits, which uppears immediately following the signature page and is incorporated herein by reference, is filed as part of this Annual Report on Form 10-K.

Item 16. Form 10-K Summary

None.

INDEX TO FINANCIAL STATEMENTS

Page

Report of Independent Registered Public Accounting Firm	<u>F-2</u>
Consolidated Balance Sheets- December 31, 2016 and 2015	<u>F-3</u>
Consulidated Statements of Operations- for the years ended December 31, 2016, 2015 and 2014	<u>F-4</u>
Consolidated Statements nf Comprehensive Income (Loss)- for the years ended December 31, 2016, 2015 and 2014	<u>F-5</u>
Consolidated Statements of Stockholders' Equity (Deficit)- for the years ended December 31, 2016, 2015 and 2014	<u>F-6</u>
Consolidated Statements of Cash Flows- for the years ended December 31, 2016, 2015 and 2014	<u>F-7</u>
Notes to Consolidated Financial Statements	<u>F-8</u>

Report of Independent Registered Public Accounting Firm

The Board of Directors and Stockholders Surgery Partners, Inc.

We have audited the accompanying consolidated balance sheets of Surgery Partners, Inc. (the "Company") as of December 31, 2016 and 2015, and the related consolidated statements of operations, comprehensive income (loss), stockholders' equity (deficit), and cash flows for each of the three years in the period ended December 31, 2016. These financial statements are the responsibility of the Company's management. Our responsibility is to express an opinion on these financial statements based on our audits.

We conducted our audits in accordance with the standards of the Public Company Accounting Oversight Board (United States). Those standards require that we plan and perform the audit to obtain reasonable assurance about whether the financial statements are free of material misstatement. An audit includes examining, on a test basis, evidence supporting the amounts and disclosures in the financial statements. An audit also includes assessing the accounting principles used and significant estimates made by management, as well as evaluating the overall financial statement presentation. We believe that our audits provide a reasonable basis for our opinion.

In our opinion, the financial statements referred to above present fairly, in all material respects, the consolidated financial position of Surgery Purtners, Inc. at December 31, 2016 and 2015, and the consolidated results of their operations and their cash flows for each of the three years in the period ended December 31, 2016, in conformity with U.S. generally accepted accounting principles.

As discussed in Note 2 to the consolidated financial statements, the Company changed its presentation of debt issuance costs as a result of the adoption of Accounting Standards Update 2015-03, "Simplifying the Presentation of Debt Issuance Costs, and applied the change retrospectively to December 31, 2015.

We also have audited, in accordance with the standards of the Pablic Company Accounting Oversight Board (United States), Surgery Partners, Inc.'s internal control over financial reporting as of December 31, 2016, based on criteria established in Internal Control - Integrated Framework issued by the Committee of Sponsoring Organizations of the Treadway Commission (2013 framework), and our report dated March 10, 2017 expressed an adverse opinion thereon.

/s/ Ernst & Young LLP Nashville, Tennessee March 10, 2017

SURGERY PARTNERS, INC. CONSOLIDATED BALANCE SHEETS (In thousands, except shares and per share amounts)

	Dece	mber 31, 2016	Deci	mber 31, 2015
ASSETS				
Current assets:		50 500	•	
Cash and cash equivalents	\$	69,699	\$	57,933
Accounts receivable, less allowance for doubtful accounts of \$29,872 and \$18,322, respectively		220,594		177,757
Inventories		28,777		25,591
Prepaid expenses and other current assets		32,014		34,620
Acquisitian escrow deposit		10,871		13,984
Indemnification receivable due from seller				1,072
Total current assets		361,955		310,957
Property and equipment, net		204,253		184,550
Intangible assets, net		48,023		53,568
Goodwill		1,555,204	•	1,407,927
Investments in and advances to affiliates		34,980		34,103
Restricted invested assets		315		316
Long-term deferred tax assets		83,793		94,105
Acquisition escrow deposit		· <u> </u>		8,408
Other long-term assets		16,435		10,509
Total assets	S	2,304,958	\$	2,104,443
LIABILITIES AND STOCKHOLDERS' EQUITY				
Current liabilities:				
Accounts payable	\$	49,766	\$	45,341
Accrued payroll and benefits		29,273		26,307
Acquisition escrow liability		10.871		13,984
Other current liabilities		68,993		68,410
Current maturities of long-term debt		27,822		27,247
Total current liabilities		186.725		181,289
Long-term debt, less current maturities		1,414,421		1,228,112
Long-term tax receivable agreement liability		122,351		119,655
Acquisition eserow liability				8,408
Other long-term liabilities		76,266		85,613
Non-controlling interests-redeemable		180,521		183,439
Stockholders' equity:				
Preferred stock, \$0.01 par value, 20,000,000 shares unthorized, no shares issued or outstanding		_		
Cammon stock, \$0.01 par value, 300,000,000 shares authorized, 48,488,616 shares issued and outstanding at December 31, 2016; 48,156,990 shares issued and outstanding at December 31, 2015		485		482
Additional paid-in capital		320,543		316,294
Retained deficit		(311,351)		(320,804)
Total Surgery Partners, Inc. stockholders' equity (deficit)		9,677		(4,028)
Non-controlling interests—non-redeemable		314,997		301,955
Non-controlling interests—non-redeemable Total stockholders' equity		324,674		297,927
	\$	2,304,958	5	2,104,443
Total liabilities and stockholders' equity		_,,	÷	

SURGERY PARTNERS, INC. CONSOLIDATED STATEMENTS OF OPERATIONS (In thousands, except shares and per share amaunts)

		Year Ended December 31,					
		2016		2015		2014	
Revenues	s	1,145,438	\$	959,891	\$	403,289	
Operating expenses:							
Salaries and benefits		357,175		261,685		101,976	
Supplies		269,239		242,083		94,224	
Professional and medical fees		81,185		66,583		18,028	
Lease expense		52,147		44,848		19,389	
Other operating expenses		61,450		54,127		20,561	
Cost of revenues		821,196		669,326		254,178	
General and administrative expenses (includes contingent acquisitinn compensatinr		. 1				.'	
expense of \$5,092 fir the year ended December 31, 2016)		60,246		55,992		31,452	
Depreciation and amortization		39,551		34,545		15,061	
Provision for doubtful accounts		24,212		23,578		9,509	
Income from equity investments		(4,764)		(3,777)		(1,264	
Loss (gain) on disposal or impairment of lung-lived assets, net		2,355		(2,097)		1,804	
Loss on debt refinancing		11,876		16,102		23,414	
Merger transaction and integration costs		8,738		17,920		21,690	
Gain on litigation settlement		(14,101)		_			
Termination of management agreement and IPO costs		·		5,834			
Electronic health records incentive income		(408)		(1,761)		(3,356	
Other expenses (income)		55		(525)		(6	
Total operating expenses		948,956		815,137		352,482	
Operating income		196,482		144,754		50,807	
Tax receivable agreement expense		(3,733)		(119,911)			
Interest expense, net		(100,571)		(100,980)		(62,101	
Income (loss) before income taxes		92,178		(76,137)		(11,294	
Income tax expense (benefit)		7,095		(148,982)	•	15,758	
Net income (loss)		85,083		72,845		(27,052	
Less: Net income attributable to non-controlling interests		(75,630)		(71,416)	÷.	(38,845	
Net income (loss) attributable to Surgery Partners, Inc.	S	9,453	\$	1,429	\$	(65,897	
Net income (loss) per share attributable to common stockholders							
Basic	s	0.20	\$	0.04	\$	(2.04	
Diluted (1)	\$	0.20	\$	0.04	\$	(2.04	
Weighted average common shares outstanding (2)		•					
Basic		48,018,944		36,066,233		32,295,364	
Diluted ()		48,190,738		37,464,387		32,295,364	

(1) The impact of potentially ditutive securities for the year ended December 31, 2014 was not considered because the effect would be anti-dilutive for the period. (1) Effect of the Reorganization in 2015, ns defined in Note 1, has been retrospectively applied to all periods presented.

SURGERY PARTNERS, INC. CONSOLIDATED STATEMENTS OF COMPREHENSIVE INCOME (LOSS) (In thousands)

	Year Ended December 31,										
	2016		2015			2014					
Net income (loss)	\$	85,083	\$	72,845	\$	(27,052)					
Other comprehensive income											
Comprehensive income (loss)	\$	85,083	\$	72,845	\$	(27,052)					
Less: Comprehensive income attributable to non-controlling interests		(75,630)		(71,416)		(38,845)					
Comprchensive income (loss) attributable to Surgery Partners, Inc.	\$	9,453	\$	1,429	\$	(65,897)					

SURGERY PARTNERS, INC. CONSOLIDATED STATEMENTS OF STOCKHOLDERS' EQUITY (DEFICIT) (In thousands, except shares)


-	Common	Stock	(1)	Additional Paid-in				Non-Controlling Interests			
-	Shares		Amount		Capital	Ret	ained Defielt	N	on-Redeemable		Total
Balance as of December 31, 2013	1,000	\$		s	59,719	\$	(163,336)	\$	89,242	\$	(14,375)
Net (loss) income	_						(65,897)		34,766		(31,131)
Equity-based compensation	·		_		942						942
Acquisition and disposal of shares of non-controlling interests, net			_		633				202,024		202,657
Distributions to owners							(93,000)		·		(93,000)
Distributions to non-controlling interest-non- redeemable holders			_		_		_		(32,414)		(32,414)
Répurchase of units		\$			(3,143)					<u> </u>	(3,143)
Balance as of December 31, 2014	1,000	\$		\$	58,151	\$	(322,233)	\$	293,618	\$	29,536
Net income	· —				_		1,429		53,800		55,229
Equity-based compensation	. <u> </u>				7,502		—		—		7,502
Acquisition and disposal of shares of non-controlling interests, net	_		_		(835)		_		4,321		3,486
Distributions to non-controlling interests-non-				•	. —				(49,784)		(49,784)
Initial public offering	14,285,000		143		250,836				—		250,979
Effect of Reorganization (2)	33,870,990		339		-				—		339
Other					640					_	640
Balance as of December 31, 2015	48,156,990	\$	482	\$	316,294	<u>s</u>	(320,804)	<u>\$</u>	301,955		297,927
Net income	_		_		_		9,453		57,607		67,060
Issuance of restricted stock, net of forfeitures	331,626		3		(3)						
Equity-based compensation	· —		—		2,021		—		_		2,021
Acquisition and disposal of shares of non-controlling interests, net			_		2,231		_		4,053		6,284
Distributions to non-controlling interests-non- redeemable holders	-								(48,618)		(48,618)
Balance as of December 31, 2016	48,488,616	5	485	\$	320,543	S	(311,351)	\$	314,997	\$	324,674

(1) As described in Note 1 herein, the common stock of the Company is that of Surgery Pariners, Inc. as of December 31, 2016 and 2015 and that of Surgery Center Holdings, Inc. as of December 31, 2014. PlAs a result of the Reorganization that occurred on September 30, 2015 (as further descobed in Note 1), Surgery Center Holdings, Inc. became an indirect wholly owned subsidiary of Surgery Pariners, Inc. and the common stock of Surgery Center Holdings, Inc. is eliminated in consolidation.

See notes to consolidated financial statements.

SURGERY PARTNERS, INC. CONSOLIDATED STATEMENTS OF CASH FLOWS (In thousands)

		er 31,	• 31,		
		2016	2015		2014
Cash flows from operating activities:					
Net income (loss)	\$	85,083	\$ 72,845	\$	(27,052)
Adjustments ta reconcile net income (lass) to net cash provided by operating activities:					
Depreciation and amostization		39,551	34,545		15,061
Amerization of debt issuance casts and discounts		7,199	6,263		3,746
		(431)	(431)		(72)
Amortization af unfavorable lease liability		2,021	7,502		942
Equity-based compensation		2,355	(2,097)		1,804
Loss (gain) on disposal or impairment of long-lived assets, net		(14,101)	(_,,		_
Gain on legal settlement		11,876	16,102		23,414
Loss on debt extinguishment			[19,91]		25,414
Tax receivable agreement expense		3,733	-		14,089
Deferred incame taxes		6,882	(149,891)		
Interest on contingent consideration obligation		1,[24	1,041		964
Provision for doubtful accounts		24,212	23,578		9,509
Incame fram equity investments, net al distributions received		(846)	(543)		(713)
Changes in operating assets and liabilities, net of acquisitions and divestitures:					
Accounts receivable		(60,622)	(48,783)		(20,161)
Other operating assets and liabilities		17,203	4,439		418
Net cash provided by operating activities		125,239	84,481		21,949
Cash flows fram investiog activities:		(20.100)	(33,439)		(7,736)
Purchases of property and equipment, oct		(39,109)			
Payments for acquisitions, net of cash acquired		(146,405)	(112,596)		(263,280)
Proceeds from divestitures		765	11,193		
Net cash used in investing activities		(184,749)	(134,842)		(271,016)
Cash flows fram financing activities:					
Proceeds from initial public offering, net of offering costs		_	250,979		_
Principal payments an long-term debt		(473,437)	(328,329)		(1,009,874)
Borrowings of long-term debt		650,707	196,366		1,477,288
		(14,296)	,		(7,496)
Payments af debi issuance costs		(4,900)	_	•	(,,,
Penalty on prepayment of debt		(4,900)	(7,305)		(17,840)
Payment of premium of debt extinguishment		/45 778)			(35,182)
Distributions to non-controlling interest holders		(65,778)	(69,720)		
Distribution to owners			-		(93.000)
Payments related to ownership transactions with cansolidated affiliates		(20,096)	(12,175)		278
Repurchase of units		_	_		(3,143)
Financing lease obligation		(924)	3,558		(70)
Net cash previded by financing activities		71,276	33,374		310,961
Net (decrease) increase in cash and cash equivalents		11,766	(16,987)		61,894
Cash and cush equivalents at beginning of period		57,933	74,920	-	13,026
Cash and ensh equivalents at end of periad	\$	69,699	\$ 57,933	\$	74,920
				· · · ·	1 1 1 L
Supplementai cash flow informatioa:					
Non-cash transactians:		200	¢ 7.420		
Notes payable issued in cannectian with an acquisitian	\$	325	\$ 7,430	\$	
lacrease in debi related to new capital lease oblightions		7,866	5,443		3,252
Cash payments:					60)
		79,262	96,799		50,377
laterest paid, net of interest income received Cash paid for income taxes		661	1,093		676



1. Organization

Surgery Partners, Inc., a Delaware corporation (together with its subsidiaries, the "Company"), was formed April 2, 2015, as a holding company for the purpose of facilitating an initial public offering (the "IPO") of shares of econom stock. Prior to September 30, 2015, the Company conducted business through Surgery Center Holdings, Inc. and its subsidiaries. Surgery Center Holdings, LLC was and is the sole direct owner of the equity interests of Surgery Center Holdings, Inc. and had no other material assets.

On September 30, 2015, Surgery Partners, Inc. became the direct parent and solc member of Surgery Center Holdings, LLC (the "Reorganization"). In the Reorganization, all of the equity interests held by the pre-IPO Owners of Surgery Center Holdings, LLC were contributed ta Surgery Partners, Inc. in exchange for 33,871,990 shares of common stock of Surgery Partners, Inc. and certain rights to udditional payments under a tax receivable agreement. After giving effect to the Reorganization, Surgery Partners, Inc. is a holding company, and its sole material asset is an equity interest in Surgery Center Holdings, LLC. The Company's consolidated financial statements for periods prior to the Reorganization represent the historical operating results and financial position of Surgery Center Holdings, Inc. and certain of its subsidiaries.

On October 1, 2015, the Company completed its IPO of 14,285,000 shares of common stock at an offering price of \$19.00 per share. On October 6, 2015, the Company received net proceeds from the sale of common stock in this offering of \$255.8 million, after deducting underwriting discounts and other fees of \$15.6 million. These net proceeds were used to repay a portion of the borrowings outstanding under the 2014 Second Lien and to pay fees associated with this offering. The Company also incurred an additional \$4.8 million in costs directly related to the IPO.

On November 3, 2014, the Company completed the acquisition of Symbion Holdings Corp. ("Symbion") ("the Merger"), which added 55 surgical facilities, including 49 ambulatory surgery centers ("ASCs") and six surgical hospitals, to its network of existing facilities. The Company acquired Symbion for a purchase price of \$792.0 million pursuant to the terms of an Agreement and Plan of Merger dated as of June 13, 2014. The Symbion acquisition was financed through the issuance of approximately \$1.4 billion under the Company's Term Loans and Revolviag Facility.

As of December 31, 2016, the Company owned and operated a national network of surgical facilities and ancillary services in 29 states. The surgical facilities, which include ASCs and surgical hospitals, primarily provide non-emergency surgical procedures across many specialties, including, among others, gastroenterology ("GI"), general surgery, ophthalmology, orthopedies and pain management. The Campany's surgical hospitals provide services such as diagnostic imaging, laboratory, obstetrics, oncology, pharmacy, physical therapy and wound care. Aneillary services are comprised of a diagnostic laboratory, multi-specialty physician practices, urgent care facilities, anesthesia services, optical services and specialty pharmacy services.

As of December 31, 2016, the Company oword or operated a portfolio of 104 surgical facilities, comprised of 99 ASCs and five surgical hospitals. The Company owns these facilities in partnership with physicians and, in some cases, healthcare systems in the markets and communities it serves. The Company owned a majority interest in 74 of the surgical facilities and consolidated 94 of these facilities for financial reporting purposes. In addition, the Company owned or operated a network of 56 physician practices.

2. Significant Accounting Policies

Principles of Consolidation

The ennsolidated financial statements include the accounts of the Company and its wholly-nwned subsidiaries, as well as interests in partnerships and limited liability companies controlled by the Company through its ownership of a majority voting interest or other rights granted to the Company by contract to manage and control the affiliate's business. All significant intercompany balances and transactions are eliminated in consolidation.

Non-Controlling Interests

The physician limited partners and physician minority members of the entities that the Company controls are responsible for the supervision and delivery of medical services. The governance rights nf limited partners and minority members are restricted to thuse that protect their financial interests. Under certain partnership and operating agreements governing these partnerships and limited liability companies, the Company could be removed as the sole general partner or managing member for certain events such as material breach of the partnership or operating agreement, gross negligence or bankruptey. These protective rights do not preelude consolidation of the respective partnerships and limited liability companies.

Ownership interests in consolidated subsidiaries held by parties other than the Company are identified and generally presented in the consolidated financial statements within the equity section but separate from the Company's equity. However, in instances in which certain redemption features that are not solely within the control of the Company are present, elassification of non-controlling interests outside of permanent equity is required. Consolidated net income attributable to the Company and to the non-controlling interests are identified and presented on the consolidated statements of operations; changes in ownership interests are accounted for as equity transactions assuming the Company continues to consolidate related entities. Certain transactions with non-controlling interests are classified within financing activities in the consolidated statements of cash flows.

The consolidated financial statements of the Company include all assets, liabilities, revenues and expenses of surgical facilities in which the Company hns sufficient ownership and rights to allow the Company to consolidate the surgical facilities. Similar to its investments in



non-consolidated affiliates, the Company regularly engages in the purchase and sale of ownership interests with respect to its consolidated subsidiaries that do not result in a change of control.

Non-Controlling Interests — Redeemable. Each of the partnerships and limited liability companies through which the Company owns and operates its surgical facilities is governed by a partnership or operating agreement. In certain circumstances, the partnership and operating agreements for the Company's surgical facilities provide that the facilities will purchase all of the physicians' ownership if certain adverse regulatory events occur, such as it becoming illegal for the physicians to own an interest in a surgical facility, refer patients to a surgical facility or receive cash distributions from a surgical facility. The non-controlling interests - redeemable are reported outside of stockholders' equity in the consolidated balance sheets.

A summary uf activity related to the non-controlling interests-redeemable follows (in thousands):

Balance at December 31, 2014	\$	192,589
Net income attributable to non-controlling interests-redeemable		17,616
Acquisition and disposal of shares of non-controlling interests, netredeemable		(6,830)
Distributions to non-controlling interest redeemable holders		(19,936)
Balance at December 31, 2015	****	183,439
Net income attributable to non-controlling interests-redeemable		18,023
Acquisition and disposal of shares of non-controlling interests, net-redeemable		(3,781)
Distributions to non-controlling interestredeemable hulders		(17,160)
Balance at December 31, 2016	S	180,521

Variable Interest Entities

The consolidated financial statements include the accounts of variable interest entities in which the Company is the primary beneficiary under the provisions of Accounting Standards Codification ("ASC") Topic 810, Consolidation. At December 31, 2016, the variable interest entities include five surgical facilities, three anesthesia practices and two physician practices. At December 31, 2015, the variable interest entities include five surgical facilities, three anesthesia practices and one physician practice. There was an additional one acquisition at December 31, 2016. The Company has the power to direct the activities that most significantly impact the variable interest entities conomic performance. Additionally, the Company would absorb the majority of the expected losses of these entities should they occur. As of December 31, 2016 and December 31, 2015, the consolidated balance sheets of the Company included total assets of \$99.5 million and \$104.2 million, respectively, and total liabilities nf \$10.7 million and \$13.2 million, respectively, related to the Company's variable interest entities.

Equity Method Investments

The Company has non-consolidating investments in surgical facilities and management companies that own or manage surgical facilities. These investments are accounted for using the equity method of accounting. The total amount of these investments included in investments in and advances to affiliates in the consolidated balance sheets was \$35.0 million and \$34.1 million as of December 31, 2016 and December 31, 2015, respectively.

Use of Estimates

The consolidated financial statements have been prepared in accordance with U.S. generally accepted accounting principles ("GAAP"). The preparation of financial statements in conformity with GAAP requires management to make estimates and assumptions that affect the amounts reported in the consolidated financial statements and footnotes. Examples include, but are not limited to, estimates of accounts receivable allowances, professional and general liabilities and the estimate of deferred tax assets or liabilities. In the opinion of management, all adjustments considered necessary for a fair presentation have been included. All adjustments are of a nonnal, recurring nature. Actual results could differ from those estimates.

Reclassifications

Certain reclassifications have been made to the comparative periods' financial statements to conform to the current year presentation.

Fair Value of Financial Instruments

The fair value of a financial instrument is the amount at which the instrument could be exchanged in an orderly transaction between market participants to sell the asset or transfer the liability. The Company uses fair value measurements based on quoted prices in active markets for identical assets or liabilities (Level 1), inputs other than quoted prices in active markets that are either directly or indirectly observable (Level 2), or unobservable inputs in which little or no market data exists, therefore requiring an entity to develop its own assumptions (Level 3), depending on the nature of the item being valued.

The carrying amounts reported in the consolidated balance sheets for cash and cash equivalents, accounts receivable, restricted invested assets and accounts payable approximate their fair values.



A summary of the carrying amounts and fair values of the Company's long-term debt follows (in thousands):

	Carrying Amount					Fair Value				
	December 31. 2016		December 31, 2015		Đ	ecember 31, 2016		December 31. 2015		
2014 First Lien Credit Agreement, net of debt issuance and discount	\$	911,784	\$	839,701	\$	917,528	\$	827,458		
2014 Second Lien Credit Agreement, net of debt issuance and discount	\$	_	\$	237,532	\$		\$	224,617		
Senior Unsecured Notes, net of debt issuance costs and discount	\$	387,942	\$	—	\$	412,189	\$	—		

The fair values of the 2014 First Lien Credit Agreement, 2014 Second Lien Credit Agreement and Senior Unsecured Notes, as defined in Note 5 on Long-Term Debt, were based on a Level 2 computation using quoted prices for identical liabilities in inactive markets at December 31, 2016 and 2015, as applicable. The carrying amounts related to the Company's nther long-term debt obligations approximate their fair values.

The Company maintains a supplemental executive retirement savings plan (the "SERP") for certain former Symbion executive officers. The SERP is a non-qualified deferred compensation plan for eligible executive officers and other key employees of the Company that allows participants to defer portions of their compensation. The fair value of the SERP asset and liability was based an a quoted market price, or a Level 1 computation. As of December 31, 2016 and 2015, the fair value of the assets in the SERP were \$1.7 million and \$1.6 million, respectively, and were included in other long-term assets in the consolidated balance sheets. The Company had a liability related to the SERP of \$1.7 million and \$1.6 million as of December 31, 2016 and 2015, respectively, which was included in other long-term liabilities in the consolidated balance sheets.

Revenues

The Company recognizes revenues in the period in which the services are performed. Patient service revenues and receivables from third-party payors are recorded net of estimated contractual adjustments and allowances, which the Company estimates based on the historical trend of its cash collections and contractual write-affs, accounts receivable agings, established fee schedules, contracts with payors and procedure statisties.

A summary of revenues hy service type as a percentage nf total revenues follows:

	Year Ended December 31,						
	2016	2015	2014				
Patient service revenues:							
Surgical facilities revenues	90.3%	91.6%	83.9%				
Ancillary services revenues	7.9%	6.4%	12.3%				
	98.2%	98.0%	96.2%				
Other service revenues:							
Optical services revenues	1.1%	1.5%	3.5%				
Other	0.7%	0.5%	0.3%				
	1.8%	2.0%	3.8%				
Total revenues	100.0%	100.0%	100.0%				
Total letendes							

Patient service revenues. The fee charged for healthcare procedures performed in surgical facilities varies depending on the type of service provided, but usually includes all charges for usage of an operating room, a recovery room, special equipment, medical supplies, nursing staff and medications. The fee does not normally include professional fees charged by the patient's surgeon, anesthesiologist nr other attending physician, which are billed directly by such physicians in the patient or third-party payor. However, in several surgical facilities, the Company charges for anesthesia services. Ancillary service revenues include fees for patient visits to the Campany's physician practices, pharmacy services and diagnostic tests ordered by physicians. Patient service revenues are recognized on the date of service, net of estimated contractual adjustments and discounts from third-party payors, including Medicare and Medicaid. Changes in estimated contractual adjustments and discounts are recorded in the period of change. During the year ended December 31, 2016, the Company recognized an increase to patient service revenues as result of changes in estimates to third-party settlements related to prior years of approximately \$6.8 million compared to \$2.3 million during the year ended December 31, 2015.

The following table sets forth patient service revenues by type of payor and as a percentage of total patient service revenues for the Company's consolidated surgical facilities (dollars in thousands):

	Year Ended December 31,											
	_	2016			2015		2014					
		Amount	%	Amount		%	Amount		%			
Patient service revenues:												
Private insurance	\$	579,662	51.5%	\$	516,739	55.0%	\$	202,172	52.1%			
Government		448,953	39.9%		359,471	38.2%		134,041	34.5%			
Self-pay		19,817	1.8%		16,190	1.7%		13,645	3.5%			
Other		76,172	6.8%		48,311	5.1%		38,215	9.9%			
Total patient service revenues	S	1,124,604	100.0%	\$	940,711	100.0%	\$	388,073	100.0%			
Other service revenues:												
Optical service revenues	\$	12,505		\$	14,572		\$	14,193				
Other revenues		8,329			4,608			1,023				
Total net revenues	5	1,145,438		\$	959,891		\$	403,289				

Other service revenues. Optical service revenues consist of product sales from the Company's optical laboratories as well as handling charges billed to the members of the Company's optical products purchasing organization. The Company's optical products purchasing organization negotiates volume buying discounts with optical products manufacturers. The buying discounts and any handling charges billed to the members of the buying group represent the revenue recognized for financial reporting purposes. Revenue is recognized as orders are shipped to members. The Company bases its estimates for sales returns and discounts on historical experience and has not experienced significant fluctuations between estimated and actual return activity and discounts given. The Company's optical laboratories manufacture and distribute corrective lenses and eyeglasses to ophthalmologists and optometrists. Revenue is recognized when product is shipped, net of allowance for discounts. The Company's marketing products and services businesses recognize revenue when product is shipped or services are rendered.

Other revenues include management and administrative service fees derived from the non-consulidated facilities that the Company accounts for under the equity method, management of surgical facilities in which it does not own an interest, and management services provided to physician practices for which the Company is not required to provide capital or additional assets. The fees derived from these management arrangements are based on a predetermined percentage of the revenues of each facility or practice and are recognized in the period in which services are rendered.

Cash and Cash Equivalents

The Campany considers all highly liquid investments with a maturity of three months or less when purchased to be cash equivalents. The Company maintains its cash and cash equivalent balances at high credit quality financial institutions.

Accounts Receivable and Alluwances for Contractual Adjustments and Doubtful Accounts

Accounts receivable are recorded net of contractual adjustments and allowances for doubtful accounts to reflect accounts receivable at net realizable value. Accounts receivable consists of receivables from federal and state agencies (under the Medicare and Medicaid programs), managed earc health plans, commercial insurance companies, employers and patients. Management recognizes that revenues and receivables from government agencies are significant to the Company's operations, but it does not believe that there is significant credit risk associated with these government agencies. Concentration of credit risk with respect to other payors is limited because of the large number of such payors. As of December 31, 2016, the Company had a net third-party Medicaid settlements receivable of \$454,000 compared to a third-party Medicaid settlements liability of \$5.2 million at December 31, 2015.

The Company recognizes that final reimbursement of accounts receivable is subject to final approval by each third-party payor. However, because the Company has contracts with its third-party payors and also verifies insurance coverage of the patient before medical services are rendered, the anounts that are pending approval from third-party payors are not significant. The Company's palicy is to collect co-payments and deductibles prior to providing medical services. It is also the Company's policy to verify a patient's insurance 72 hours prior to the patient's procedure. Patient services of the Company are primarily non-emergency, which allows the surgical facilities to control the procedures for which third-party reimhursement is sought and obtained. The Company does not require collateral from self-pay patients.

The Company analyzes accounts receivable at each of its facilities to ensure the proper aged category and collection assessment. At a consolidated level, the Company's policy is to review accounts receivable aging, by facility, to determine the appropriate allowance fur doubtful accounts. Patient account balances are reviewed for delinquency based on contractual terms. This review is supported by an analysis of the actual revenues, contractual adjustments and cash collections received. An account balance is written off only after the Company has pursued collection with legal or collection agency assistance or otherwise has deemed an account to be uncollectible.

A summary of the changes in the allowance for doubtful accaunts receivable follows (in thousands):

Balance at December 31, 2013	\$ 5,028
Provision for doubtful accounts	9,509
Accounts written off, net of recoveries	(9,208)
Balance at December 31, 2014	5,329
Provision for doubtful accounts	23,578
Accounts written off, net of recoveries	(10,585)
Balance at December 31, 2015	18,322
Provising for doubtful accounts	24,212
Accounts written off, oet of recoveries	(12,662)
Balance at December 31, 2016	\$ 29,872

The Company records an estimate for doubtful accounts based on the aging category and bistorical collection experience of each product sales or other business included in other service revenues, as discussed in the note above.

The receivables related to the Company's optical products purchasing organization are recognized separately from patient accounts receivable, as discussed above, and are included in other current assets in the consolidated balance sheets. Such receivables were \$7.0 million and \$8.4 million at December 31, 2016 and 2015, respectively.

Inventories

Inventories, which consist primarily of medical and drug supplies, are stated at the lower of cost or market value. Cost is determined using the first-in, first-out method.

Prepaid Expenses and Other Current Assets

A summary of prepaid expenses and other current assets follows (in thousands):

	i	December 31, 2016 2015				
	2016		2015			
Prepaid expenses	s 11,	158 \$	7,409			
Receivables - optical product purchasing organization	7.	042	8,434			
Acquisition escrow receivable			8,000			
Insurance recoveries	2,	476	2,363			
Other current assets	11,	338	8,414			
Total	\$ 32,	014 \$	34,620			
1040						

Property and Equipment

Property and equipment are stated at cost nr, if obtained through acquisition, at fair value determined on the date of acquisition. Depreciation is recognized using the straightline method over the estimated useful lives of the assets, generally three to five years for computers and software and five to seven years for furniture and equipment. Leaschold improvements are depreciated on a straight-line basis over the shorter of the lease term or the estimated useful life of the assets. Routine maintenance and repairs are expensed as incurred, while expenditures that increase capacities or extend useful lives are capitalized.

The Company also leases certain facilities and equipment under capital leases. Assets held under capital leases are stated at the present value of minimum lease payments at the inception of the related lease. Such assets are depreciated on a straight-line basis over the lease of the lease term or the remaining useful life of the leased asset.

Goodwill and Intangible Assets

Goodwill represents the fair value of the consideration provided in an acquisitian over the fair value of net assets acquired and is not amortized. The Company has indefinitelived intangible assets related to the certificates nf need held in jurisdictions where certain of its surgical facilities are located. The Company also has finite-lived intangible assets related to physician guarantee agreements, non-compete agreements, management agreements and customer relationships. Physician incume guarantees are annutized into salaries and benefits costs in the consolidated statements of operations over the commitment period of the contract, generally three to four years. Non-compete agreements and management rights agreements are amortized into depreciation and amortization expense in the consolidated statements of operations over the service lives of the agreements, ranging from two years to 20 years for non-compete agreements and 15 years for the management rights agreements. Customer relationships are amortized into depreciation and amortization expense in the consolidated statements of operations over the estimated lives of the relationships, ranging from three to ten years.

Impairment of Long-Lived Assets, Goodwill and Intangible Assets

The Company evaluates the carrying value of long-lived assets when impairment indicators are present or when circumstances indicate that impairment may exist. The Company performs an impairment test by preparing an expected undiscounted cash flow projection. If the projection indicates that the recorded amount of the long-lived osset is not expected to be recovered, the carrying value is reduced to estimated fair value. The cash flow projection and fair value represents management's best estimate, using appropriate and customary assumptions, projections and methodologies, at the date of evaluation. No impairment losses on long-lived assets were recognized during the years ended December 31, 2016, 2015 and 2014.

The Company tests its goodwill and indefinite-lived intangible nssets for impairment annually, as of October 1, or more frequently if certain indicators arise. The Company performs its annual goodwill impairment assessment by developing a fair value estimate of the business enterprise as of October 1, 2016 using a discounted cash flows approach and comparing the fair value to the carrying value of the net assets of the individuol reporting units as of October 1, or additionally if impairment indicators are present. The results of the Company's fair value estimate are then corroborated using a market-based approach. The result of the Company's annual goodwill impairment test at October 1, 2016 indicated no impairment. There were also no impairment charges recorded during the years ended December 31, 2015 and 2014.

Restricted Invested Assets

Restricted invested assets of \$315,000 and \$316,000 at December 31, 2016 and 2015, respectively, were related to a requirement under the operating lease agreement at the Company's Chesterfield, Missouri facility. In accordance with the provisions of the lease agreement, the Company has a deposit with the landlord that shall be held as security for performance under the Company's covenants and obligations within the agreement through January 2024.

Other Long-Term Assets

A summary of other long-term assets follows (in thousands):

		December 31,				
	2016		2015			
\$	716	\$	212			
	4,196		2,475			
	1,725		1,606			
	1,488	-	2,005			
	6,835		3,976			
	1,475		235			
S	16,435	s	10,509			
	\$ \$ \$	4,196 1,725 1,488 6,835 1,475	4,196 1,725 1,488 6,835 1,475			

Other Current Liabilities

A summary af ather current liabilities follaws (in thausands):

		Decemb	e r 31,	r 31,	
	2	016	2015		
Interest payable	· \$	19,206	\$	5,410	
Current taxes payable		2,622		1,977	
losurance liabilitics		6,625		5,476	
Third-party settlements		179		5,222	
Acquisition consideration payable		_	1	6,768	
Amounts due to patients and payors		12,221	1	1,424	
Tax receivable agreement liability		999		—	
Contingent acquisition compensation liability		4,589		—	
Other accrued expenses		22,552	2	2,133	
Total	\$	68,993	\$ 6	58,410	

Other Long-Term Llabilities

A summary of other long-term liabilities follows (in thousands):

	Decen	nber 31,	ber 31,	
	 2016		2015	
Facility lease obligations	\$ 52,653	\$	53,927	
Medical malpractice liability	10,453		6,339	
Liability of SERP	1,725		1,608	
Contingent consideration obligation			14,049	
Unfavorable lease liability	1,671		1,996	
Other long-term liabilities	9,764		7,694	
Total	\$ 76,266	\$	85,613	

The Company has facility lease obligations in connection with the surgical hospital located in Idaho Falls, Idaho and with a radiation oncology building at this facility. The obligation is payable to the lessor af this facility far the land, building and improvements. The current portion of the lease obligation was \$1.1 million and \$797,000 at December 31, 2016 and 2015, respectively, and was included in other current liabilities in the consolidated balance sheets. The total of the facility lease obligations related to the surgical hospital and radiation oncology building in Idaho Falls, Idaho was \$50.0 million and \$50.8 million at December 31, 2016 and 2015, respectively.

Additionally, the Company has a facility lease obligation in connection with the surgical facility located in Ocala, Florida payable to the lessor of this facility for the building. The current portion of the liability was \$182,000 and \$169,000 at December 31, 2016 and 2015, respectively, and was included in other current liabilities in the consolidated balance sheets. The total of the facility lease obligations related to the building in Ocala, Florida was \$3,7 million und \$3.9 million at December 31, 2016 and 2015, respectively.

Equity-Based Compensation

Transactions in which the Company receives employee and non-employee services in exchange for the Campany's equity instruments or liabilities that are based on the fair value of the Company's equity securities ar may be settled by the issuance af these securities are accounted for using a fair value method. Prior to the Reorganization, on the grant date, the Company employed a market approach to estimate the fair value of equity-based awards based an various considerations and assumptians, including implied earnings multiples and other metrics of relevant market participants, the Company's operating results and forecasted cash flows and the Company's capital structure. Such estimates require the iaput of highly subjective, complex assumptions. However, such assumptions are no longer required to determine fair value of shares of the Company's common stock as its underlying shares began trading publiely during the fourth quarter of 2015. The Company applies the Black-Scholes-Merton method of valuation in determining share-based compensation expense for option awards.

The Compaay's policy is to recognize compensation expense usiag the straight line method over the relevant vesting period for units that vest based on time. Prior to the Reorganization, employees held membership units in Surgery Center Holdings, LLC, and the associated expense was referred to as unit-based compensation; following the Reorganization, such expense is referred to as equity-based ecompensation.



Earnings Per Share

Basic and diluted earnings per share are calculated in accordance with ASC 260, Earnings Per Share, based on the weighted-average number of shares outstanding in each period and dilutive stock options, unvested shares and warrants, to the extent such securities exist and have a dilutive effect on earnings per share.

Professional, General and Workers' Compensatioa Insurance

The Company maintains general liability and professional liability insurance in excess of self-insured retentions through third party commercial insurance carriers in amounts that management believes is sufficient for the Company's operations, although, potentially, some claims may exceed the scope of coverage in effect. The professional and general insurance coverage is on a claims-made basis. Workers' compensation insurance is on an occurrence basis.

The Company expenses the costs under the self-insured retention exposure for general and professional liability and workers compensation claims which relate to (i) claims made during the policy period, which are offset by insurance recoveries and (ii) an estimate of claims incurred but not yet reported that are expected to be reported after the policy period expires. Reserves and provisions are based upon actuarially determined estimates using individual case-basis valuations and actuarial analysis. Reserves for professional, general and workers' compensation claim liabilities are determined with no regard for expected insurance recoveries and are presented gross on the consolidated balance sheets. Total professional, general and workers' compensation elaim liabilities as of December 31, 2016 and 2015 are \$13.8 million and \$9.5 million, respectively. The balance includes expected insurance recoveries of \$9.3 million and \$6.3 million as of December 31, 2016 and 2015, respectively.

Electronic Health Record Incentives

The American Recovery and Reinvestment Act of 2009 provides for Medicare and Medicaid incentive payments beginning in calendar year 2011 for eligible hospitals and professionals that implement and achieve meaningful use of certified Electronic Health Records ("EHR") technology. Several of the Company's surgical hospitals, which were acquired in connection with the acquisition of Symbion, have implemented plans to comply with the EHR meaningful use requirements of the Health Information Technology for Economic and Clinical Health Act ("HITECH") in time to qualify for the maximum available incentive payments.

Compliance with the meaningful use requirements has and will continue to result in significant costs including business process changes, professional services focused on successfully designing and implementing the Company's EHR solutions, along with costs associated with the hardware and software components of the project. The Company currently estimates that total costs incurrent to comply will be recovered through the tatal EHR incentive payments over the projected life cycle of this initiative. The Company incurs both capital expenditures and operating expenses in connection with the implementation of its various EHR initiatives. The amount and timing of these expenditures do not directly correlate with the timing of the Company's cash receipts or recognition of the EHR incentives as other income. The Company expects to receive incentive payments and recognize corresponding revenue upon the completion of the EHR meaningful use requirements. The Company recorded incentive income of \$408,000, \$1.8 million and \$3.4 million during the years ended December 31, 2016, 2015 and 2014, respectively.

Income Taxes

The Company uses the asset and liability method to account for income taxes. Under this method, deferred income tax assets and liabilities are recognized for the future tax consequences attributable to differences between the financial statement carrying amounts of existing assets and liabilities and their respective tax bases. Deferred tax assets and liabilities are measured using enacted tax rates expected to apply to taxable income in the years in which those temporary differences are expected to be recenvered or settled. The effect on deferred tax assets and liabilities of a change in tax rates is recognized in income in the period that includes the enactment date. If a net operating loss carryforward exists, the Company makes a determinatian as to whether that net operating loss carryforward will be utilized in the future. A valuation nllowance is established for certain net operating lass carryforwards when their recoverability is deemed to be uncertain. The carrying value of the net deferred tax assets usuals that the Company will be able to generate sufficient future tax able in certain tax jurisdictions, based on estimates and assumptions. If these estimates and related assumptians change in the future, the Company may be required to adjust its deferred tax valuation allowances.

The Company, or one or more of its subsidiaries, files income tax returns in the U.S. federal jurisdiction and various state jurisdictions. With few exceptions, the Company is no longer subject to U.S. federal income tax examinations for years prior to 2013 or state income tax examinations for years prior to 2012.

Recent Accounting Pronouncements

In May 2014, the Financial Accounting Standards Board ("FASB") issued Accounting Standards Update ("ASU") 2014-09, "Revenue from Contracts with Customers," which outlines a single comprehensive model for recognizing revenue and supersedes most existing revenue recognition guidance, including guidance specific to the healthcare industry. This ASU provides companies the option of applying a full or modified retrospective approach upon adoption. This ASU was originally set to be effective for fiscal years beginning after December 15, 2016, and early adoption was not permitted. In July 2015, the FASB deferred the effective date for the standard to be effective for fiscal years beginning after December 15, 2017. The FASB will now permit companies to early adopt within one year of the new effective date. The Company will adopt this ASU on January 1, 2018 and eurrently plans to adapt using the full retrospective method. The Company continues to assess the impact of this ASU on its cansolidated financial position, results of operations, cash flows and financial disclosures but anticipates the most significant change will be how the estimate for the auluwance fur doubtful accounts will be recognized under the new standard.

In February 2015, the FASB issued ASU 2015-02 "Amendments to the Consolidation Analysis," which amends the current consolidation guidance, including introducing a separate consolidation analysis specific to limited partnerships and other similar entities. Uader this nnalysis, limited partnerships and other similar entities will be considered n variable-interest entity unless the limited partners hold substantive kick-out rights or participating rights. The provisions of ASU 2015-02 are effective far annual reporting periods beginning after December 15, 2015. Early adoption is permitted. The Company adopted this ASU on January 1, 2016. The adoption of this ASU did not have a material impact on the Company's consolidated financial position, results of operations, cash flows and financial disclosures.

In April 2015, the FASB issued ASU 2015-03, " Simplifying the Presentation of Debt Issuance Casts," which simplifies the presentation of debt issuance costs by requiring debt issuance costs related to a recognized debt liability be presented in the balance sheet as a direct deduction from the carrying amount of that debt liability, consistent with debt discounts. ASU 2015-03 is effective for fiscal years, and interim periods within those years, beginning after December 15, 2015. Early adoption is permitted, and the new guidance should be applied retrospectively. The Company adopted this ASU on January 1, 2016 retrospectively for all periods presented. As a result of the adoption of this ASU, the Company reclassified approximately \$2.2 million at December 31, 2015 from deferred loan costs to long-term debt. The adoption of this ASU did not have a material impact on the Company's consolidated financial position, results of operations, cash flows and financial disclosures.

In August 2015, the FASB issued ASU 2015-15, "Presentation and Subsequent Measurement of Debt Issuance Casts Associated with Line-af-Credit Arrangements" which clarifies the Securities and Exchange Commission ("SEC") staff's position on presenting and measuring debt issuance costs incurred in connection with line-of-credit arrangements given the lack of guidance on this topic in ASU 2015-03. The SEC staff has announced that it would "not object to an entity deferring and presenting debt issuance costs as an asset and subsequently amortizing the deferred debt issuance costs ratably over the term of the line-of-credit arrangement." The Company adopted this ASU on January 1, 2016 retrospectively for all periods presented. The adoption of this ASU did not have a material impact on the Company's consolidated financial position, results of operations, cash flows and financial disclosures.

In September 2015, the FASB issued ASU 2015-16, "Business Comhinatians: Simplifying the Accounting for Measurement-Period Adjustments" which eliminates the requirement for an acquirer to retrospectively adjust its financial statements for changes to provisional amounts that are identified during the measurement-period following the consummation of a business combination. Instead, ASU 2015-16 requires these types of adjustments to be made during the reporting period in which they are identified and would require additional disclosure or separate presentation of the portion of the adjustment that would have been recorded in the previously reported periods as if the adjustment to the provisional amounts had been recognized as of the acquisition date. ASU 2015-16 is effective prospectively for fiseal years beginning after December 15, 2015, including interim periods within those years. The Company adupted this ASU on January 1, 2016. The adoption of this ASU did not have a material impact on the Company's consolidated financial position, results of operations, cash flows and financial disclosures.

In February 2016, the FASB issued ASU 2016-02, "Leases," which will require, among other items, lessees to recognize most leases as assets and liabilities on the balance sheet. Qualitative and quantitative disclosures will be enhanced to better understand the amount, timing and uncertainty of cash flows arising from leases. This guidance is effective fur financial statements issued for fiscal years beginning after December 15, 2018, and interim periods within those fiscal years, with early adoption permitted. The Company believes the primary effect of adopting the new standard will be to record right-of-use assets and obligations for current operating leases.

In March 2016, the FASB issued ASU 2016-07, "Investments- Equity Method and Joint Ventures," which allows investments that now meet equity method treatment that were previously accounted for under a different method to apply the equity method prospectively from the date the investment qualifies for equity method treatment. ASU 2016-07 is effective prospectively for fiscal years beginning after December 15, 2016, including interim periods within those years. Early adoption is permitted. The Company is currently evaluating the impact this new guidance may have on the consolidated financial position, results of operations and eash flows.

In March 2016, the FASB issued ASU 2016-09, "Improvements to Employee Share-Bused Payment Accounting," which simplifies the accounting for share-based payments including the income tax consequences, classification of certain awards and treatment of forfeitures. ASU 2016-09 is effective prospectively for fiscal years beginning after December 15, 2016, including interim periods within those years. Early adoption is permitted. The Company early adopted this ASU during the first quarter of 2016. The adoption of this ASU did not have a material impact on the Company's consolidated financial position, results of operation, cash flows and financial disclosures.

In August 2016, the FASB issued ASU 2016-15, "Classification of Certain Cash Receipts and Cash Payments," which clarifies the classification of certain cash receipts and cash payments on the statement of eash flows. ASU 2016-15 is effective retrospectively for fiscal years beginning after December 15, 2017, including interim periods within those years. Early adoption is permitted. The Company is currently evaluating the impact this new guidance may have on the consolidated eash flows.

In October 2016, the FASB issued ASU 2016-17, "Interests Held through Related Parties That Are under Cammon Control," which modifies existing guidance with respect to how a decision maker that holds an indirect interest in a VIE through a common control party determines whether it is the primary beneficiary of the VIE as part of the analysis of whether the VIE would need to be consolidated. Under the ASU, a decision maker would need to consider only its proportionate indirect interest in the VIE held through a common control party. Previous guidance had required the decision maker to treat the common control party's interest in the VIE as if the decision maker held the interest itself. As a result of the ASU, in certain cases, previous consolidation conclusions may change. ASU 2016-17 is effective prospectively for fiscal years beginning after December 15, 2016, including interim periods within those years. Early adoption is permitted. The Company is currently evaluating the impact this new guidance may have on the consolidated financial position, results of operations and cash flows.

In November 2016, the FASB issued ASU 2016-18, "Statement of Cash Flows: Restricted Cash," which will require the reconciliation of restricted cash in the statement of cash flows. ASU 2016-18 is effective retrospectively for fiscal years beginning after December 15, 2017, including interim periods within thrse years. Early adoption is permitted. The adoption of this ASU will not have a material impact on the Company's consolidated cash flows.

In January 2017, the FASB issued ASU 2017-01, "Business Cambinations – Clarifying the Definition of a Business," which narrows the definition of a business when evaluating whether transactions should be accounted for as asset acquisition or business combination. ASU 2017-01 is effective for fiscal years beginning after December 15, 2017, including interim periods within those years. Early adoption is permitted. The Company is currently evaluating the impact this new guidance may have on the consolidated financial position, results of operations and cash flows.

In January 2017, the FASB issued ASU 2017-04, "Simplifying the Test for Goodwill Impairment," which eliminates the requirement to calculate the implied fnir value of goodwill (i.e., Step 2 of the current goodwill impairment test) to measure a goodwill impairment charge. Instead, entities will record an impairment charge based on the excess of a reporting unit's carrying amount over its fair value (i.e., measure the charge based on the current Step 1). ASU 2017-04 is effective for fiscal years beginning after December 15, 2019, including interim periods within those years. Early adoption is permitted for annual and interim periods after January 1, 2017. The Company is currently evaluating the impact this new guidance may have on the consolidated financial position, results of operations and eash flows. The adoption of ASU 2017-04 would only impact the Company's financial statements in situations where an impairment of a reporting unit's assets is determined.

3. Acquisitions and Developments

The Company accounts for its business combinations in accordance with the fundamental requirements of the acquisition method of accounting and under the premise that an acquirer can be identified for each business combination. The acquirer is the entity that obtains control of one or more businesses in the business combination and the acquisition date is the date the acquirer achieves control. The assets acquired, liabilities assumed and any non-controlling interests in the acquired business at the nequisition date are recognized at their fair values as of that date, and the direct costs incurred in connection with the business combination are recorded and expensed separately from the business combination. Acquisitions in which the Company is able to exert significant influence but does not have control are accounted for using the equity method.

2016 Transactions

During the year ended December 31, 2016, the Company acquired a controlling interest in two surgical facilities and two anesthesia practices in new markets and a surgical facility in an existing market which was merged into an existing facility and an anesthesia practice in an existing market for an aggregate purchase price of \$36.5 million. The Company additionally completed acquisitions in existing markets of an urgent care facility, nine physician practices and two integrated physician practices which includes three ASCs, a lab and a pharmacy for a combined purchase price of \$114.7 million, including \$16.6 million of contingent acquisition consideration. In addition, the Company purchased an additional 7.04% interest in its hospital in Idaho Falls, Idaho for \$20.3 million. The transactions were funded through cash from operations, proceeds from the 2014 First Lien Credit Agreement and revolver proceeds.

The aggregate amounts preliminarily recognized as of the acquisition date for each major class of assets and liabilities assumed in the acquisitions closed during the year ended December 31, 2016 are as follows:

Cash consideration	S	135,061
Fair value of non-controlling interests		27,164
Aggregate fair value of acquisitians	- <u> </u>	162,225
Net assets acquired:		
Cash and cash equivalents		4,855
Accounts receivable		6,291
Other current assets		517
Property and equipment		3,921
Intangibie assets		4,475
Long-term assets		56
Accounts payable and other current assets		(1,490)
Current maturities of long-term debt		(3,926)
Long-term deferred tax liability		(172)
Long-term liabilities		(197)
Net assets acquired	·	14,330
Excess of fair value over identifiable net assets acquired	S	147,895

The fair values assigned to certain assets and liabilities assumed by the Company have been estimated on a preliminary basis and are subject to change as new information emerges related to the facts and circumstances that were present at the date of acquisition.

In accordance with ASC 805, Business Combinations, contingent consideration with a continuing employment provision is recognized ratably over the defined performance period as compensation expense. As of December 31, 2016, the Company estimates it may have to pay \$16.6 million in future contingent purchase compensation expense over the remaining performance periods. These payments will be made should the requirements for continuing employment agreed to in the respective acquisition agreements be met. The contingent acquisition compensation expense recognized for the year ended December 31, 2016 was \$5.1 million and is included as a component of general and administrative expense (and parenthetically disclosed) in the results of the Company's operations.

Estimated contingent nequisition comprosation expense subsequent to December 31, 2016 is as follows (in thausands):

Total	S	15,541
•	2019	1,311
	2018	6,754
2017		7,476

2015 Transactions

Surgical Facility Acquisitions

r'-

During the year ended December 31, 2015, the Company acquired a controlling interest in two surgical facilities located in new markets and three surgical facilities, four anesthesia practices and an urgent care facility in existing markets for an aggregate purchase price of \$84.2 million. The Company consolidates these facilities for financial reporting purposes. These transactions were funded with a combination of eash from operations, facility ownership, and proceeds from the refinancing of the Company's credit facilities in connection with the Symbion acquisition.

Ancillary Services

During the year ended December 31, 2015, through its recruiting efforts and capital-efficient acquisitions, the Company completed thirteen in-market physician practice transactions through an aggregate investment of \$40.4 million. These transactions added a total of 17 physicians to the Campany's physician network and were funded with a combination of eash from operations and revolver proceeds.

Acquisition of Symbion

On June 13, 2014, the Crimpany, through its wholly-owned subsidiary, SCH Acquisition Corp. ("Merger Sub"), entered into an Agreement and Plan inf Merger (the "Merger Agreement") with Symbion Holdings Corporation ("Symbion"). Pursuant to the terms of the Merger Agreement, Merger Sub merged with and into Symbion, with Symbion being the surviving corporation in the merger (the "Merger"). At the closing of the Merger, each share of common stock of Symbion, other than those held by Symbion in by the Company, Merger Sub or their subsidiaries and other than those shares with respect to which appraisal rights are properly exercised in accordance with the General Corporation Law of the State of Delaware, were converted into the right to receive a cash payment per share equal to (x) \$792.0 million, subject to certain adjustments for Symbion's cash, debt, transaction expenses, working capital and other items at closing, plus the aggregate exercise price of all vested options, minus certain escrowed amounts relating to post-clining purchase price adjustment and indemnity obligations, divided by (y) the number of shares outstanding on a fully-dituted basis assuming full exercise of vested options and exercise of rights to receive shares upon the exchange of the 8.00% Senior PIK Exchangeable Notes due 2017 issued by Symbion (the "Merger Consideration"). In addition, each outstanding option to purchase shares of Symbion is common stock were cancelled, and the holders of vested options were paid an amount equal to the excess, if any, of the Merger Consideration over the per-share exercise price of such vested options.

The Company obtained financing commitments for the transactions contemplated by the Merger Agreement, the aggregate proceeds of which were sufficient for the Company to pay the aggregate Merger Consideration and all related fees and expenses.

The Company completed the Merger effective November 3, 2014. At closing, the Company paid approximately \$300.1 million in cash, including \$16.2 million funded to an escrow account, and assumed approximately \$472.4 million of outstanding indebtedness of Symbion, plus related accrued and unpaid interest. On May 3, 2016, the Company paid \$16.6 million to fully fund the required balance in the escrow account. The amounts funded were materially consistent with the amounts stated within the purchase agreement. Subsequent to this funding, the escrow balance was fully distributed to the prior owners of Symbion.

The Merger was financed through the issuance of \$1.4 billion of Seninr Secured Credit Facilities ("Facilities"), which includes an \$870.0 million first lien term loan due November 3, 2020, a \$490.0 million second lien term loan due November 3, 2021 and an \$80.0 million revolving credit facility.

Fees associated with the Merger, which includes fees incurred related to the Company's debt financings, were approximately \$93.3 million. Approximately \$5.3 million was capitalized as deferred financing costs, \$21.7 million related to legal and other transaction fees which were expensed as transaction costs, \$42.9 million was recorded as a reduction of the carrying value of the Facilities and \$23.4 million was recorded as debt extinguishment costs during the year ended December 31, 2014.

Acquired assets and assumed liabilities include, but are not limited to, fixed assets, intangible assets and professional liabilities. The valuations are based on appraisal reports, discounted cash flaw analyses, actuarial analyses or other appropriate valuation techniques to determine the fair value of the assets acquired or liabilities assumed. A majority of the deferred income taxes recognized as a component of the Company's purchase price allocation is a result of the difference between the book and tax basis of the amortizable intangible assets recognized.

The purchase price amount related to the Merger has been allocated to the related assets acquired and liabilities assumed based upon their respective fair values as follows:

Cash consideration	\$ 298,857
Acquisition consideration payable	16,768
Fair value of non-controlling interests	395,663
Fair value of Symbion	 711,288
Net assets acquired:	
Cash	40,374
Accounts receivable, net	79,830
Inventories	18,389
Prepaid expenses and other current assets	9,876
Property and equipment	153,179
Investments in and advances to affiliates	32,728
Intangible assets	31,534
Restricted invested assets	316
Other long-term assets	6,239
Accounts payable	(20,419)
Accrued payroll and benefits	(14,600)
Other current liabilities	(47,229)
Current maturities of long-term debt	(83,805)
Long-term debt, less current maturities	(376,395)
Long-term deferred tax liabilities	(19,853)
Other long-term liabilities	(60,500)
Net assets acquired .	 (250,336)
Excess of fair value over identifiable net assets acquired	\$ 961,624

The entire amount of goodwill acquired in connection with the Merger was allocated to the Company's surgical facility services operating segment. The total amount of the goodwill related to the acquisition of Symbion that will be deductible far tax purposes is \$142.5 million.

Fair value attributable to non-controlling interests was based on a Level 3 computation using significant inputs that are not observable in the market. Key inputs used to determine the fair value include financial multiples used in the purchase of non-controlling interests, primarily from acquisitions of surgical facilities. Such multiples, based on earnings, are used as a benchmark for the discount to be applied for the lack of control or marketability. Fair value attributable to the property and equipment acquired was based on Level 3 computations using key inputs such as cost trend data and comparable asset sales. Fair value attributable to the intangible assets acquired was based on Level 3 computations using key inputs such as the Company's internally-prepared financial projections. Fair values assigned to acquired working capital were based on carrying amounts reported by Symbion at the date of acquisition, which approximate their fair values.

The unaudited consolidated pro-forma results for years ended ended December 31, 2014 and 2013, assuming the Symbion acquisition had been consummated on January 1, 2013, are as follows (in thousands):

			Year Ended D	December 31,	
			2014	1	013
Net revenues		\$	873,683	S	820,186
Net income			31,557		42,714
	outable to non-controlling interests		(68,973)		(64,396)
Net loss attributable to	Surgery Pariners, Inc.	s	(37,416)	\$	(21,682)

These pro forma amounts for the year ended December 31, 2014, exclude expenses related to the Merger transaction of \$21.7 millian and the loss on debt extinguishment of \$23.4 million. In addition, the year ended December 31, 2013 excludes \$9.9 million of expense related to lnss on debt extinguishment.

Other 2014 Transactions

Throughout 2014, the Company acquired three physician practices for an aggregate purchase price of \$1.6 million. These transactions were funded with eash from continuing operations.

4. Divestitures

2016 Transactions

During the year ended December 31, 2016, the Company said its interest in one surgical facility and received aggregate proceeds of \$765,000 resulting in a pre-tax gain of approximately \$763,000 in the consolidated statements of operations.

2015 Transactions

During the year ended December 31, 2015, the Company sold its interest in three surgical facilities and received aggregate proceeds of \$10.9 million resulting in a pre-tax gain of approximately \$2.9 million in the consolidated statements of operations.

5. Preperty and Equipment

A summary of property und equipment follows (in thousands):

	Dec	ember ?	nber 31,		
	2016		2015		
Land	\$ 8,08	2 \$	6,790		
Buildings and improvements	118,17	2	104,971		
Funiture and equipment	14,67)	14,520		
Computer and software	29,90	2	24,597		
Medical equipment	117,41	\$	96,291		
Construction in progress	2,39	\$	7,619		
Property and equinment at cost	290,64	<u>,</u>	254,788		
Less: Accumulated depreciation	(86,38	<i>I</i>)	(70,238)		
Property and equipment, net	\$ 204,25	s s	184,550		

The carrying values of assets under capital lease were \$15.4 million and \$12.3 million as of December 31, 2016 and 2015, respectively, which included accumulated depreciation of \$11.6 million and \$10.5 million, respectively.



6. Goodwiii and Intangible Assets

A summary nf activity related to goodwill for the year ended December 31, 2016 follows (in thousands):

Balance at December 31, 2014		\$ 1,298,753
Acquisitions		113,812
Divestitures		(8,399)
Purchase price adjustments		3,761
Balance at December 31, 2015		\$ 1,407,927
Acquisitions		147,895
N ¹	,	(552)
Divestitures		(66)
Balance at December 31, 2016	4	\$ 1,555,204

Additians to goodwill include new acquisitions and incremental ownership acquired in the Company's subsidiaries. A summary of the Company's acquisitinns for the years ended December 31, 2016 and 2015 is included in Nnte 3, Acquisitions and Developments.

The Company tests its gnodwill and indefinite-lived intangible assets for impaimment annually, as of October 1, nr more frequently if certain indicators arise. The Company reviews goodwill at the reporting unit level, which is defined as nne level below an operating segment. The Company has determined that it has five reporting units, which include the following: 1) Surgical Facilities 2) Aneillary Services, 3) Midwest Labs, 4) The Alliance, including Optical Synergies and 5) Family Vision Care. When reviewing goodwill, the Company compares the carrying value of the net assets of the reporting unit to the estimated fuir value of the reporting unit. If the carrying value exceeds the net present value of the estimated discounted future cash flows, an impairment indicator exists and an estimate of the possible impairment loss is calculated. The fair value calculation includes multiple assumptions and estimates, including the projected cash flows and discount rates applied.

The Company performed its annual goodwill impairment assessment by developing a fair value estimate of the business enterprise as of October 1, 2016 using a discounted cash flows approach. The results of the Company's fair value estimate were corroborated using a market-based approach. The result of the Company's annual goodwill impairment test ut October 1, 2016 indicated no impairment. There were also no impairment charges recorded daring the years ended December 31, 2015 and 2014.

A summary of the activity related to intangible assets as of December 31, 2016 follows (ia thousands):

	[ncome arantees	gement ghts		n-Compete greements	с 	ertificates of Need	R	Customer elationships		Other	Tatal ntangible Assets
Balance at December 31, 2014	\$	973	\$ 24,757	s	16,590	\$	3,711	s	6,274	\$	2,583	\$ 54,888
Additions		1,052	 _		7,532		_		—		_	8,584
Recruitment expense		(813)			_		-		—		—	(813)
Amonizatinn		_	(1,731)		(5,551)				(1,338)		(471)	 (9,091)
Balance at December 31, 2015	\$	1,212	\$ 23,026	\$	18,571	5	3,711	\$	4,936	\$	2,112	\$ 53,568
Additinns		210	 -		4,025		69		—		450	4,754
Disposals					_				(22)		(113)	(135)
Recruitment expense		(609)	_		_		-		—		—	(609)
Amortization			 (i,736)		(6,139)				(1,210)		(470)	 (9,555)
Balance at December 31, 2016	\$	813	\$ 21,290	\$	16,457	5	3,780	\$	3,704	5	1,979	\$ 48,023

During the years ended December 31, 2016, 2015 and 2014, the Company had amortization expense of \$9.6 million, \$9.1 million and \$5.2 million, respectively.

A summary of the scheduled amortization related to the Company's finite-lived intangible assets as of December 31, 2016 follows (in thousands):

		A mortization of Finite-Lived Intangible Assets			
2016		\$	0,042		
2017			5,923		
2018			5,393		
2019			1,023		
2020		2	2,960		
Thereafter]4	1,660		
Total	: • • [*]	<u>\$ 44</u>	,001		

7. Long-Term Debt

A summary of long-term debt follows (in thousands):

	I	December 31,		
	2016		2015	
2014 Revolver Loan	\$ 85	000 \$	125,250	
2014 First Lien Term Loans	932	000	861,300	
2014 Secund Lien Credit Agreement			246,500	
Senior Unsecured Notes	400	000		
Subordinated Notes	· I	000	1,000	
lotes payable and secured loans	42	521	40,615	
Capital lease obligations	13	996	11,316	
Less: Unemartized debt issuance costs and discounts	(32	274)	(30,622)	
Total debt	1,442	243	1,255,359	
Less: Current maturities	27	822	27,247	
Total long-term debt	\$ 1,414	421 S	1,228,112	

2014 Revolver Loan

The proceeds of the 2014 Revolver Loan ("Revolver") may be used for working capital, acquisitions and development activities and general corporate purposes in an aggregate principal amount at any time outstanding not to exceed \$150.0 million and matures on November 3, 2019. On October 7, 2015, the Company entered into an amendment to the 2014 First Lien Credit Agreement to increase certain lenders' commitments under the Revolver from \$80.0 million to an aggregate principal amount at any time outstanding not to exceed \$150.0 million and matures on November 3, 2019. On October 7, 2015, the Company entered into an amendment to the 2014 First Lien Credit Agreement to increase certain lenders' commitments under the Revolver from \$80.0 million to an aggregate principal amount at any time outstanding not to exceed \$150.0 million.

The Company has the option of classifying borrowings under the Revolver as either Alternate Base Rate ("ABR") loans or Eurodollar ("ED") loans. The interest base rate on an ABR loan is equal to the greatest of (a) the Prime Rate in effect on such day, (b) the Federal Funds Effective Rate in effect on such day plus 0.50% and (c) the adjusted LIBO Rate for u Eurodollar Borrowing with a one-month interest period plus 1.00%. In addition to the base rate, the Company is required to pay a 3.25% margin for ABR loans. The interest base rate on an ED laan is equal to (x) the LIBO Rate for such Eurodollar borrowing in effect for such Interest Period divided by (y) One minus the Statutory Reserves (if any) for such Eurodollar Borrowing for such interest period. In addition to the base rate, the Company is required to pay a 4.25% margin for ED loans.

The Company paid \$2.3 million in connection with obtaining the Revolver and recorded this amount as debt issuance costs, which is presented as other assets, net of accumulated nmortization of approximately \$985,000 and \$530,000, in the accompanying consolidated balance sheets as of December 31, 2016 and 2015, respectively.

The Company must also pay quarterly commitment fees of 0.50% per annum of the average daily unused amount of the Revolver. As of December 31, 2016, the Company's availability on the Revolver was \$61.9 million (including outstanding letters of credit of \$3.1 million).

The credit agreement that governs the Revolver contains various covenants that include limitations on the Company's indebtedness, liens, acquisitions and investments. It additionally includes the requirement that the Company maintain a net leverage ratia within a specified range. At December 31, 2016, the Company was in compliance with the covenants contained in the credit agreement.

2014 First Lien Credit Agreement

The 2014 First Lien Term Loans ("2014 First Lien") is a senior secured obligation of Surgery Center Holdings, Inc. and is guaranteed on a senior secured basis by the Company and certain of its subsidiaries. The 2014 First Lien matures on November 3, 2020. On March 24, 2016, Surgery Center Holdings, Inc. and certain subsidiaries of the Company entered into an antendment to the 2014 First Lien to obtain an incremental senior secured term loan in an aggregate principal amount of \$80.0 million, which increased the total term loan obligation under the 2014 First Lien to \$950.0 million. The Company used the proceeds of the incremental term loan to fund certain proposed acquisitions and for other corporate purposes. On September 26, 2016, the Company entered into an amendment to the 2014 First Lien to 2.75% and for an ED loan to 3.75%.

The Company has the option of classifying the 2014 First Lien as either an ABR loan or an ED luan. The interest base rate on an ABR loan is equal to the greatest of (a) the Prime Rate in effect on such day, (b) the Federal Funds Effective Rate in effect on such day plus 0.50%, and (c) the Adjusted LIBO Rate for a Eurodollar Borrowing with a onemonth interest period plus 1.00%; provided that the base rate shall not be less than 2.00% per annum. In additian to the base rate, the Company is required to pay a 2.75% margin for ABR loans. The interest base rate an an ED luan is equal to (x) the LIBO Rate for such Eurodollar borrowing in effect far such Interest Period divided by (y) One minus the Statutory Reserves (if any) for such Eurodollar Borrowing for such interest period; provided that the rate shall not be less than 1.00% per annum. In addition to the base rate, the Company is required to pay a 3.75% margin for ED loans. Accrued interest is payable in arrears on a quarterly basis. Within five business days after the earlier of (i) 90 days after the end of each fiscal year or (ii) the date on which financial statements have been delivered, the Company is required to make mandatory prepayments in amounts calculated in accardance with the excess cash flow provisions of the 2014 First Lien Credit Agreement. There were no excess cash flow payments required as of December 31, 2016.

The credit agreement that gaverns the 2014 First Lien contains variaus covenants that include limitatians on the Company's indebtedness, liens, acquisitions and investments. At December 31, 2016, the Company was in compliance with the covenants contained in the credit agreement. The 2014 First Lien is collateralized by substantially all of the assets of the Company.

2014 Second Lien Credit Agreement

The 2014 Second Lien Credit Agreement ("2014 Second Lien"), entered into on November 3, 2014, was prepaid in full on March 31, 2016 as described below. The 2014 Second Lien was a senior secured obligation of Surgery Center Holdings, Inc. and was guaranteed on a senior secured basis by the Company and certain of its subsidiaries.

On Octaber 6, 2015, we prepaid \$243.5 million in principal, net of the write-off of discounts and issuance costs totaling \$8.3 million, and \$65,000 nf accrued interest on the 2014 Second Lien. Further, we incurred a prepayment penalty of 3% af the aggregate principal amount or \$7.3 million. The write-off of the discounts and issuance costs, the prepayment penalty as well as certain other costs are presented as a lass on debt extinguishment of \$16.1 millian in the accompanying ennsolidated statement of operations as of December 31, 2015. On March 31, 2016, the Company repaid the remaining principal of the 2014 Second Lien of \$252.8 million with the proceeds of the issuance of the Seniar Unsecured Notes, defined below, of which \$1.3 million was accrued interest. In connection with the prepayment, the Company incurred a loss on debt refinancing of \$8.3 million which included the write-off of laan costs and the nriginal issue discount and a prepayment penalty.

Senior Unsecured Notes

Effective March 31, 2016, one of the Company's subsidiaries, Surgery Center Holdings, Inc., issued \$400.0 million in gross proceeds of senior unsecured notes due April 15, 2021 (the "Senior Unsecured Notes"). The Senior Unsecured Nates bear interest at the rate of 8,875% per year, payable semi-annually on April 15 and October 15 of each year. The Senior Unsecured Notes are a senior unsecured obligation of Surgery Center Holdings, Inc. and are guaranteed on a senior unsecured basis by each of Surgery Center Holdings, Inc.'s existing and future damestic wholly owned restricted subsidiaries that guarantees the Revolver and the 2014 First Lien.

The Company may redeem up to 35% of the aggregate principal amount of the Senior Unsecured Notes, at any time before April 15, 2018, with the net cash proceeds of certain equity offerings at a redemption price equal to 108.875% of the principal amount to be redeemed, plus accrued and unpaid interest to, hut excluding, the date of redemption, provided that at least 50% of the aggregate principal amount of the Senior Unsecured Notes remain outstanding immediately after the occurrence of such redemption and such redemption occurs within 180 days of the date of the closing of any such qualified equity offering.

The Company may redeem the Senior Unsecured Notes, in whole or in part, at any time prior to April 15, 2018 at a price equal to 100.000% of the principal amount of the notes redeemed plus an applicable make-whole premium, plus accrued and unpaid interest, if any, to, but excluding, the date of redemption. The Company may redeem the Senior Unsecured Notes, in whole or in part, at any time on or after April 15, 2018, plus accrued and unpaid interest, if any, to the date of redemption plus a redemption price equal to a percentage of the principal amount of the notes redeemed based on the following redemption schedule:



April 15, 2018 to April 14, 2019		106.656%
April 15, 2019 to April 14, 2020		104.438%
April 15, 2020 and thereafter	·	100.000%

If one of the Company's subsidiaries, Surgery Center Holdings, Inc., experiences a change in control under certain circumstances, it must offer to purchase the notes at a purchase price equal to 101% of the principal amount, plus accrued and unpaid interest to, but excluding, the date of repurchase.

The Senior Unsecured Notes contain customary affirmative and negative covenants, which among other things, limit the Company's ability to incur additianal debt, pay dividends, create nr assume liens, effect transactions with its affiliates, guarantee payment of certain debt securities, sell assets, merge, consolidate, enter into acquisitions and effect sale and leaseback transactions.

In connection with the offering of the Senior Unsecured Notes, the Company recorded debt issuance costs of \$8.4 million.

Other Debt Transactions

On January 27, 2014, the Company obtained \$90.0 million in additional borrowings on the Credit Facilities to return capital to sharcholders. The Company recorded \$1.4 million and \$2.9 million as a reduction of the carrying value of the additional borrowings as original issue discount and amounts paid to lender for debt related issuance costs, respectively, which are accreted to interest expense over the term of the loan. During the year ended December 31, 2014, approximately \$380,000 was accreted to interest expense. The \$90.0 million in additional borrowiags, including the related debt issuance costs, were included in the extinguishment of debt that was financed with the proceeds of the Facilities obtaiaed in connection with the acquisition of Symbion nn November 3, 2014.

Subordinated Notes

Effective April 11, 2013, the Company amended and reduced the size of its subordinated debt facility ("Subordinated Notes") to \$1.0 million from \$53.8 million. Through a separate transaction in April 2013, H.I.G. Surgery Centers, LLC, an affiliate of the Company, purchased the Subordinated Notes from an independent third party. At December 31, 2016 and 2015, the debt is payable to H.I.G. Surgery Centers, LLC, and mature on August 4, 2017. Effective January 1, 2014, the Subordinated Notes bear interest of 17.00% per annun.

Notes Payable and Secured Loans

Certain of the Company's subsidiaries have outstanding bank indebtedness, which is collateralized by the real estate and equipment owned by the surgical facilities to which the loans were made. The various bank indebtedness agreements contain covenants to maintain certain financial ratios and also restrict encumbrance of assets, creation of indebtedness, investing activities and payment of distributioas. At December 31, 2016, the Company was in compliance with its covenants contained in the credit agreement. The Company and its subsidiaries had nntes payable to financial institutioas of \$42.5 million and \$40.6 million as of December 31, 2016 and 2015, respectively.

Capital Lease Obligations

The Company is liable to various vendors for several equipment leases classified as capital leases. The carrying value of the leased assets was \$15.4 million and \$12.3 million as of December 31, 2016 and 2015, respectively.

Maturities

A summary of the scheduled maturities of our debt obligations as of December 31, 2016 follows (in thousands):

		Capital Leasc Obligations		Other Long-Term Debt		Total	
2017	·. ·	\$ 4,860	\$	22,963	\$	27,823	
2018	- * · ·	3,952		22,076		26,028	
2019		2,960		100,911		103,871	
2020	,	1,535		908,458		909,993	
2021		633		402,219		402,852	
Thereafter	. * -	56		3,894		3,950	
Total deht	- ·	\$ 13,996	\$	1,460,521	\$	1,474,517	

8. Operating Leases

The Company leases office space and equipment for its surgical facilities, including surgical facilities under development. The lease agreements generally require the lessee, or the Company, to pay all maintenance, property taxes, utilities and insurance costs. The Company accounts for operating lease obligations and sublease income nn a straight-line basis. Contingent obligations of the Company, as defined by each lease agreement, are recognized when specific contractual measures have been met, typically the result of an increase ia

the Consumer Price Index. Lease obligations paid in advance are recorded as prepaid rent and included in prepaid expenses and other current assets on the consolidated balance sheets. The difference between actual lease payments and straight-line lease expense over the initial lease term, excluding nptional renewal periods, is recorded as deferred rent and included in other current liabilities and other long-term liabilities on the consolidated balance sheets. As part of the Merger, the Company ceased use of four of their operating leases and accrued a liability of \$4.6 million, net of discounting and sublease income during 2015. The Company expensed this through merger transaction and integration costs, as the leases related to offices shut down in connection with the Merger.

The future minimum lease payments under non-cancellable operating leases, net of sub-lease income, follows (in thousands):

2017			S	46,517
2018				42,917
2019				39,181
2020	•			34,415
2021		· · ·		28,728
Thereafter		· · ·		143,558
	nimum operatin	g lease payments	S	335,316

Total operating lease expense was \$47.3 million, \$40.1 millian and \$18.8 million for the years ended December 31, 2016, 2015 and 2014, respectively. Included in these amounts, the Company incurred lease expense of \$14.4 million, \$12.9 million and \$6.9 million far years ended December 31, 2016, 2015 and 2014, respectively, under operating lease agreements with physician investors who are related parties.

The Company has various sub-lease arrangements and the future minimum lease payments to be received under these non-cancellable arrangements are as follows (in thousands):

2017.			-	\$	1,101
2018					1,137
2019				·	658
2020					468
2021			· ·		312
Thereafte	er	- ·			1,919
		case income.		\$	5,595

9. Earnings Per Share

The following is a reconciliation of the numerator and denominator of basic and diluted earnings per share for the years ended December 31, 2016, 2015 and 2014 (in thousands except share und per share amounts):

	Year Ended December 31,					
		2016		2015		2014
Numeratar:						· ·
Net income (loss) attributable to Surgery Partners, Inc.	s	9,453	\$	1,429	\$	(65,897)
						· · ·
Denaminator:						
Weighted average shares outstanding- basic (1)		48,018,944		36,066,233		* 32,295,364
Effect of dilutive securities (3)		171,794		1,398,154		
Weighted average shares outstanding-diluted		48,190,738		37,464,387		32,295,364
Earnings (loss) per share:						
Basic earnings (loss) per share	\$	0.20	\$	0.04	\$	(2.04)
Diluted carnings (loss) per share (2)	\$	0.20	\$	0.04	\$	(2.04)
Securities outstanding not included in the camputation of diluted lo per share as their effect is antidilutive:	\$ \$					
Stock options		—		_		–
Restricted shares				. —		1,386,805

,

(1) Effect of the Reorganization has been retrospectively applied to all periods presented. (2) The impact of potentially dilutive securities for the year ended December 31, 2014 was not considered because the effect would be anti-dilutive in each of those periods.

10. Income Taxes and Tax Receivable Agreement

As part of the Reorganization that was effective September 30, 2015, the Company entered into a Tax Receivable Agreement ("TRA") under which generally the Company will be required to pay to its stockholders as of immediately prior to the IPO 85% of the cash savings, if any, in U.S. federal, state or local tax that the Company actually realizes (or is deemed to realize in certaio circumstances) as a result of (i) certaio tax attributes, including NOLs, capital losses, charitable deductions, alternative minimum tax credit carryforwards and federal and state tax credits of Surgery Partners, Inc. and its at filiates relating to taxable years ending on or before the date of the Reorganization (calculated by assuming the taxable year of the relevant entity closes on the date of the Reorganization) that are or become available to the Company and its wholly-owned subsidiaries as a result of the Reorganization, and (ii) tax benefits attributable to payments made under the TRA, together with interest accrued at a rate of LIBOR plus 300 basis points from the date the applicable tax return is due (without extension) until paid. The Company expects the payments it will be required to make under the TRA will be substantial.

The umounts payable under the TRA will vary depending upon a number of factors, including the amount, character and timing of the taxable income of Surgery Partners, Inc. in the future. The Company estimates the total amounts payable to be approximately \$123.3 million, if the tax benefits of related deferred tax assets are ultimately realized. Of the total amount payable, the Company expects to pay approximately \$1.0 million of the liability during the year ending December 31, 2017.

The Company and its subsidiaries file a consolidated federal income tax return. The partnerships, limited liability companies, and certain non-consolidated physician practice corporations file separate income tax returns. The Company's allocable portion of each partnership's and limited liability company's income or loss is included in taxable income of the Company. The remaining income or loss of each partnership and limited liability company is allocated to the other owners.

The Company, or one or more of its subsidiaries, files income tax returns in the U.S. federal jurisdiction and various state jurisdictions. With few exceptions, the Company is no longer subject to U.S. federal income tax examinations for years prior to 2013 or state income tax examinations for years prior to 2012.

The Company made income tax payments of \$661,000, \$1.1 million and \$676,000 for the years ended December 31, 2016, 2015 and 2014, respectively.

Income tax expense (benefit) is comprised of the following (in thousands):

			Year Ended December 31,							
				2016	2015		2014			
Current:			\$	(31)	s –	S .				
State Deferred:	÷			244	909	_	1,669			
Federal		· · · · · ·		7.326	(132,311)		13,235			
State	• • • •			(444)	(17,580)		854			
	come tax expense (be	nefit)	S	7,095	\$ (148,982)	<u>s</u>	15,758			

A reconciliation of the provision for income taxes as reported in the consolidated statements of operations and the amount of income tax expense (benefit) computed by multiplying consolidated income (loss) in each year by the U.S. federal statutory rate of 35% follows (in thousands):

	Year Ended December 31,					
		2016		2015		2014
Tax expense (benefit) at U.S. federal statutory rate	s	32,263	s	(26,648)	\$	(3,840)
State income tax, net of U.S. federal tax benefit		(86)		1,059		1,402
Change in valuation allowance		354		(137,721)		29,336
Expiration of carryforwards and stock option forfeitures				_		1,286
Net income nttributable to non-controlling interests		(26,470)		(24,996)		(13,207)
Changes in measurement of uncertain tax positions		(262)		(10)		589
Stock option compensation		(200)				
Nondeductible transaction costs		_		3,442		4,230
Tax return reconciling differences		1,635		(1,574)		(4,419)
Change in effective tax rate		_		(2,143)		-
TRA liability		(327)		39,428		
Other		188		181		381
Total income tax expense (benefit)	\$	7,095	• \$	(148,982)	\$ [.]	15,758

The components of temporary differences and the approximate tax effects that give rise to the Company's net deferred tax asset are as follows (in thousands):

		December 31,			
	-	2016		2015	
Deferred tax assets:					
Medical maipractice liability	\$	4,194	\$	869	
Accrued vacation and incentive compensation		1,112		2,212	
Net operating loss carryforwards		158,796		146,663	
Allowance for bad debts		8,343		1,846	
Capital loss curryforwards		2,785		2,052	
Deferred rent		1.371		2,288	
Depreciation on property and equipment		530			
Deferred financing costs		_		3,083	
TRA hability		4,542		2,750	
Other deferred assets		4,879		3,286	
Total gross deferred tax assets		186,552		165,049	
Less: Valuation allowance		(7,358)		(6,949)	
Total deferred tax assets	_	179,194		158,100	
Deferred tax liabilities:					
Deferred financing costs		(8,797)	· .		
Depreciation on property and equipment		_		(806)	
Amortization of intangible assets		(15,241)		(16,083)	
Basis differences of partnerships and joint ventures		(68,160)		(46,494)	
Other deferred liabilities		(3,203)		(612)	
Total deferred tax liabilities	<u> </u>	(95,401)		(63,995)	
Net deferred tax assets	5	83,793	\$	94,105	

The Company had federal act operating loss carryforwards of \$390.6 million as of December 31, 2016, which expire between 2025 and 2036 and state net operating loss carryforwards of \$542.7 millian as of December 31, 2016, which expire between 2017 and 2036. The Company had capital loss carryforwards of \$7.4 million as of December 31, 2016, which expire between 2018 and 2021. The Company had federal and state credit carryforwards of \$714,000 as of December 31, 2016. The federal credits do not expire, and the state credits expire between 2017 and 2028.

The Company has recorded a valuation allowance against deferred tax assets at December 31, 2016 and 2015 totaling \$7.4 million and \$6.9 million, respectively, which represents an increase of \$500,000. The valuation allowance continues to be provided for certain deferred tax assets for which the Company believes it is more likely than not that the tax benefits will not be realized, which are primarily certain state net operating losses and capital loss carryforwards.

locluded in the increase in the valuation allowance for the year ended December 31, 2016 was an increase of approximately \$336,000 that was recorded to additional-paid-incapital as the result of the tax effect of the disposals of shares of noncontrolling interests. Approximately \$2.4 million of the valuation allowance as of December 31, 2016 is recorded against deferred tax assets that, if subsequently recognized, will be credited directly to contributed capital.

A reconciliation of the beginning and ending liability for gross unrecognized tax benefits for the years ended December 31, 2016 and 2015 is as follows (in thousands):

	Year Ended December 31,					
	2016		2015			
Unrecognized tax benefits at beginning of year	\$	1,403	\$	2,755		
Additions for tax positions of prior years		60		136		
Reductions for tax positions of prior year	_	(398)		(996)		
Settlements		(4)		(492)		
Unrecognized tax benefits at end of year	\$	1,061	\$	1,403		

The Company recognizes interest and penalties related to uncertain tax positions in its provision for income taxes in the consolidated statements of operations. For the years ended December 11, 2016 and 2015, the Company had approximately \$163,000 and \$322,000, respectively, of accrued interest and penalties related to uncertain tax positions. The total amount of accrued liabilities related to uncertain tax positions that would affect the Company's effective tax rate, if recognized, is \$309,000 as of December 31, 2016. The reserves are included in long-term taxes payable and long-term deferred tax assets in the consolidated balance sheet as nf December 31, 2016.

11. Equity-Based Compensation

Prior to the Reorganization, the Surgery Center Holdings, LLC's ("Holdings LLC") Amended and Restated Limited Liability Company Agreement, dated December 24, 2009, provided, frum time to time, as approved by the Holdings LLC's Board, for the issuance of a subordinate class of the Holdings LLC's nonvoting membership units to certain key persons, as defined, of the Company or its subsidiaries.

In April 2013, the Company modified the terms of the 2010 awards to allow for additional vesting in 2013 nf its share-based awards with time-vesting conditions. In November 2014, the Holdings LLC issued to certain executives of Symbion who became employees of the Company following the Company's acquisition of Symbion an additional 1,300,000 unvested B-Units, which are subject to vesting conditions to occur through November 2019.

Prior to the Reorganization, in the event of employee termination, the B-Units were subject to a 90-day repurchase option. Upon termination, all unvested B-Units were effectively forfeited. If the employee was terminated for cause, as defined, or resigned prior to the expiration of certain tenure periods specified in such employee's agreement, the repurchase price for each vested B-Unit was zero, and was deemed automatically repurchased by the Company. The repurchase price for vested B-Units, should the Company elect to exercise the repurchase option, was at fair market value, as defined. If the Company did not exercise the repurchase option, the employee owned the vested B-Units pursuant to the Holdings LLC's LLC Agreement, which included restrictions on transfer, among other provisions. The fair value of each Holdings LLC issued B-Unit was estimated on the date of grant.

In September 2015, the Company adopted the Surgery Partners, Inc. 2015 Omnibus Incentive Plan ("2015 Omnibus Incentive Plan") from which all equity-based awards will be granted. Under this plan, the Company can grant stock options, SARs, restricted stock, unrestricted stock, stock units, performance awards, cash awards and nther awards convertible into or otherwise based on shares of its common stock. As of December 31, 2016, 4,815,700 shares were authorized to be granted under the 2015 Omnibus Incentive Plan and 4,311,816 were available for future equity grants.

Equity Valuation

In applying the Black-Scholes-Merton nption pricing model, the Company used the following assumptions:

• Risk-free interest rate. The risk-free interest rate is used as a component of the fair value of stock options to take into account the time value of money. For the risk-free interest rate, the Company uses the implied yield on United States Treasury zero-coupon issues with a remaining term equal to the expected life, in years, of the options granted.

• Expected volatility. Volatility, for the purpose of share-based compensation, is a measurement of the amount that a share price has fluctuated. Expected volatility involves reviewing historical volatility and determining what, if any, change the share price will have in the future. The Company used historical stock price information of certain peer group companies for a period of time equal to the expected option life period to determine estimated volatility.

• Expected life, in years. A clear distinction is made between the expected life of an option and the contractual term of the option. The expected life of an option is considered the amount of time, in years, that an option is expected to be outstanding before it is exercised. Whereas, the contractual term of the stock option is the term an option is valid before it expires.

• Expected dividend yield. Since issuing dividends will affect the fair value of a stock option, GAAP requires companies to estimate future dividend yields or payments. The Company has not historically issued dividends and does not intend to issue dividends in the future. As a result, the Company does not apply a dividend yield component to its valuation.



The following table sets forth the assumptions used by the Company to estimate the fair value of options granted under the 2015 Omnibus Incentive Plan:

Expected volatility	29% - 43%
Risk-free interest rate	0.54% - 1.36%
Expected dividends	_
Average expected term (years)	2.56
Fair value of stock options granted	\$2.64 - \$5.74

The estimated fair value of options is amortized to expense on a straight-line basis over the options' vesting period.

Stock Option Activity

A summary of stock option activity during the year ended December 31, 2016 is as follows:

	Options	Weighted Average Exercise Price	Weighted Average Remaining Contractual Term (years)
Outstanding at December 31, 2014	· · · · · ·		
Gramed	8,448	\$ 20.03	3.0
Exercised	_		· .
Forfeited			
Outstanding at December 31, 2015	8,488	\$ 20.03	3.0
Granted	7,779	17.99	1.6
Exercised	-		
Forfeited			
Outstanding at December 31, 2016(1)	16.267	S 19.05	1.8

(1) Of the outstanding options, 2,829 were exercisable as of December 31, 2016.

Restricted Share Activity

All units and per unit amounts in these consolidated financial statements and notes to the consolidated financial statements reflect the Reorganization that occurred in September 2015 (see Note 1). A summary of issued restricted stock activity for the years ended December 31, 2016, 2015, and 2014 follows:

	Total Shares	Vested Shares	Unvested Shares	Weighted-Average Grant Fair Value
Outstanding at January 1, 2014	3,234,664	1.788,780	1,445,884	\$0.81
Granted	583,404	_	583,404	6.44
Forfeited/Terminated	(127,582)	_	(127,582)	1.27
Purchased	(803,336)	(803,336)		3.64
Vested	· · · · · · · · · · · · · · · · · · ·	659,641	(659,641)	1.43
Outstanding at December 31, 2014	2,887,150	1,645,085	1,242,065	\$1.96
Granted	569,114	<u> </u>	569,114	6,31
* Forfeited/Terminated		—	. —	. —
Purchased	(11,742)	(11,742)		6.31
Vested	_	1.643,525	(1,643,525)	3.79
Outstanding at December 31, 2015	3,444,522	3,276,868	167,654	\$2.53
Granted	384,629	—	384,629	15.09
Forfeited/Terminated	(53,003)	· · ·	(53,003)	11.85
Purchased	—	—	_	—
Vested		37,038	(37,038)	6.31
Outstanding at December 31, 2016	3,776,148	3,313,906	462,242	\$3.72

At December 31, 2016, unrecognized compensation cost related to unvested shares was approximately \$4.7 million. Unrecognized compensation cost will be expensed annually based on the number of shares that vest during the year.

Employees forfeited 53,000, zero and 128,000 unvested shares as of December 31, 2016, 2015 and 2014, respectively, related to their termination.

The Company recorded compensation expense of \$2.0 million, \$7.5 million, and \$942,000 to recognize the fair value of the restricted shares that vested and stock options granted through December 31, 2016, 2015, and 2014, respectively. In connection with the IPO, 1,632,626 restricted shares immediately vested which resulted in accelerated vesting of \$6.2 million which is included within the \$7.5 million of equity-based compensation expense for the year ended December 31, 2015.

12. Employee Benefit Plans

Surgery Partners 401(k) Plan

The Surgery Partners 401(k) Plan is a defined contribution plan whereby certain employees who have completed at least one month of service, including at least one hour of service during that period of time, are eligible to participate. Employees may enroll in the plan immediately upon completion of the minimum service requirement. The Surgery Partners 401(k) Plan allows eligible employees to make contributions of varying percentages or flat dollar amounts of their annual compensation, up to the maximum allowable amounts by the Internal Revenue Service ("IRS"). Eligible employees may or may not receive a match by the Company of their contributions. Employee salary deforrats exceeding six percent of annual compensation are ineligible for a Company matching contribution. Employee contributions vest 20% after one year of service and continue vesting at 20% per year until fully vested.

The Company's matching contribution expense for both the Surgery Partners 401(k) Plan and the Symbion, Inc. 401(k) Plan for the years ended December 31, 2016, 2015 and 2014 was \$5.1 million, \$2.2 million and \$754,000, respectively.

Supplemental Executive Retirement Savings Plan

In connection with the Symbion acquisition, the Company acquired and continues to maintain a supplemental executive retirement savings plan (the "SERP") for certain former Symbion executives. The SERP provides supplemental retirement savings alternatives to eligible officers and key employees of the Company by allowing participants to defer portions of their compensation. Under the SERP, eligible employees may enroll in the plan before December 31 to be entered in the plan the following year. Eligible employees may defer into the SERP up to 25% of their normal period payroll and up to 50% of their annual bonus. If the enrolled employee contributes a minimum of 2% of his or her



base salary into the SERP, the Company will contribute 2% of the enrolled employee's base salary to the plan and has the option of contributing additional amounts. Periodically, the enrolled employee's deferred amounts are transferred to a plan administrator. The plan administrator maintains separate non-qualified accounts for each enrolled employee to track deferred amounts. On May 1 of each year, the Company is required to make its contribution to each enrolled employee's account. See Note 2 on Significant Accounting Policies for information about the fair value of the assets and liabilities in the SERP.

13. Related Party Transactions

On December 24, 2009, the Campany and Bayside Capital, Inc. (or "Bayside"), an affiliate of H.I.G. Capital, LLC (or "H.I.G."), entered into a Management and Investment Advisory Services Agreement ("Management Agreement") pursuant to which the Company will receive certain management, consulting and financial advisory services. Effective May 4, 2011, the Management Agreement was amended pursuant to the NovaMed merger and the management fee was increased to \$2.0 million annually. The Campany recognized \$2.0 million for the year ended December 31, 2014 related to the Management Agreement. Effective November 3, 2014, the Management Agreement was amended pursuant to the Symbion acquisition and the management fee was increased to \$3.0 million annually. Fees related to the Management Agreement for the years ended December 31, 2015 and 2014 are recognized as general and administrative expense in the accompanying consolidated statements of operations. Additionally, the Company incurred additional advisory fees related to refinancing transactions of \$17.6 million for the year ended December 31, 2014. During the year ended December 31, 2015, Bayside was paid a transaction fee pursuant to the Management Agreement of \$5.4 million as a result of the IPO and the Management Agreement was terminated upon the completion of the IPO.

14. Commitments and Contingencies

Lease and Debt Guaruntees of Non-Consolidated Focilities

As of December 31, 2016 and 2015, the Company had guaranteed approximately \$12,000 and \$160,000, respectively, of operating lease payments for certain nonconsolidated surgical facilities that were acquired in connection with the Symbion transaction. These operating leases typically have ten-year terms, with optional renewal periods.

Professional, General and Warkers' Campensation Liability Risks

The Company is subject to claims and legal actions in the ordinary course of business, including claims relating to patient treatment, employment practices and personal injuries. To cover these claims, the Company maintains general liability and professional liability insurance in excess of self-insured retentions through third party commercial insurance carriers in amounts that management believes is sufficient for the Company's operations, although, potentially, some claims may exceed the scope of coverage in effect. The professional and geaeral insurance coverage is on a claims-made basis. Workers' compensation insurance is on an occurrence basis. Plaintiffs in these matters anay request punitive ar other damages that may not be covered by insurance. The Company is not aware of any such proceedings that would have a material adverse effect on the Company's business, financial condition or results of operations.

Laws and Regulations

Laws and regulations governing the Company's business, including those relating to the Medicare and Medicaid programs, arc complex and subject to interpretation. These laws and regulations govern every aspect of how the Company's surgical facilities conduct their operations, from licensing requirements to how and whether the Company's facilities may receive payments pursuant to the Medicare and Medicaid programs. Compliance with such laws and regulations can be subject to future government agency review and interpretation as well as legislative changes to such laws. Noncompliance with such laws and regulations may subject the Company to significant regulatory action including fines, penalties, and exclusion from the Medicare, Medicaid and other federal healthcare programs. From time to time, governmental regulatory agencies will conduct inquiries of the Company's practices, including, but not limited to, the Company's compliance with federal and state fraud and abuse laws, billing practices and feationships with physicians. It is the Company's current practice and future intent to cooperate fully with such laquiries. The Company is not aware of any such inquiry that would have a material adverse effect on the Company's husiness, financial condition, or results of operations.

Acquired Facilities

The Company, through its wholly-owned subsidiaries or controlled partnerships and limited liability companies, has acquired and will continue to acquire surgical facilities with prior operating histories. Such facilities may have unknown or contingent liabilities, including liabilities for failure to comply with healthcare laws and regulations, such as billing and reimbursement, fraud and nbuse and similar anti-referral laws. Although the Company attempts to assure that no such liabilities exist, obtain indemnification from prospective sellers covering such matters and institute policies designed to conform centers to its standards following completion of acquisitions, there can be no assurance that the Company will not become liable for past activities that may later be asserted to be improper by private plaintiffs or government agencies. There can be no assurance that any such matter will be covered by indemnification or, if covered, that the liability sustained will not exceed contractual limits or the financial capacity of the indemnifying party.

The Company cannot predict whether federal or state statutory or regolatory provisions will be enacted that would prohibit or otherwise regulate relationships which the Company has established or may establish with other healthcare providers or have materially adverse effects on its business or revenues arising from such futore actions. Management believes, however, that it will be able to adjust the Company's operations so as to be in compliance with any statutory or regulatory provision as may be applicable.



Potential Physician Investor Liability

A majority of the physician investors in the partnerships and limited liability companies which operate the Company's surgical facilities carry general and professional liability insurance on a claims-made basis. Each partnership or limited liability company may, however, be liable for damages to persons or property arising from occurrences at the surgical facilities. Although the various physician investors and other surgeons generally are required to obtain general and professional liability insurance with tail coverage that extends beyond the period of any claims-made policies, such individuals may not be able to obtain coverage in amounts sufficient to cover all potential liability. Since most insurance policies contain exclusions, the physician investors will not be insured against all possible occurrences. In the event of an uninsured or underinsured loss, the value of an investment in the partnership interests or limited liability company membership units and the amount of distributions could be adversely affected.

Contingent Consideration

Pursuant to a purchase agreement dated December 24, 2009 ("the Purchase Agreement"), the Company acquired controlling interests in thirty-six business entities in various Florida locations which operate freestanding ASCs and provided anesthesia and pain management services ("the 2009 Acquisition"). Noa-controlling interests in the ASCs were owned by certain physicians that remained partners/members in the ASCs and other operating entities.

The Purchase Agreement provided for maximum potential contingent consideration of up to \$10.0 million based on operating results subsequent to the acquisition for the period from January 1, 2010 to December 31, 2010. Pursuant to the Purchase Agreement, the contingent consideration is payable as principal under a Subordinated Promissory Note, the form of which was delivered concurrent with the Purchase Agreement. The balance is still outstanding due to ongoing litigation as a result of the eivil claim discussed in detail below. The Subordinated Promissory Note bears interest at 8% and during the years ended December 31, 2016 and 2015, the Crimpany recorded approximately \$1.1 million and \$1.0 million, respectively, of interest expense related to the note. As discussed below, the Company has made indemnification claims against the Seller exceeding the amount af the contingent consideration liability. The Company has a contractual right of offset against the contingent coosideration.

In conjunction with the 2009 Acquisitian, an escrow account in the amount of \$2.9 millioa was created to cover any contingencies. With the formation of this escrow account, the Company was indemnified against certain indemnification obligations. In 2010, \$589,000 was paid to the Company in settlement of the acquisition price adjustment noted above. In December 2010, the Company filed an indemnification claim against the Seller alleging breaches of and inaccuracies in representations and warranties included in the Purchase Agreement. Pursuant to the Purchase Agreement, the escrow agent has act paid the remaining escrow funds due to the unresolved claim associated with this acquisition.

Pursuant to the terms of the Purchase Agreement, in December 2010, the Campany filed a claim for indemnificatian from the Seller far reimbursement of amounts to be repaid to payors for overpayment amouats received by the Seller prior to the date of acquisitian, including other losses sustaiaed, and submitted a withdrawal notice ta the eserow agent in the amount of approximately S4.4 million. The indemnification claim asserts, among other allegations, that certain operating entities acquired from the Seller improperly recorded payments received from ecrtain payors as income and that one acquired entity used improper billing, coding and collection practices for dates of service prior to acquisition date. The Seller submitted an objection to this claim and filed a civil claim requesting the court to dismiss the Company's claim and release funds out of escrow.

Subsequent to the acquisition date, the Company determined the acquired accounts receivable were not properly recorded at the net realizable value of the asset. The Company determined the fair value assigoed in the initial acquisition accounting resulted in accounts receivable being recorded at an amount which was approximately \$14.0 million in excess of the fair value. On June 10, 2013, the court issued a judgment in favor of the Company regarding its indemnification elaim and its elaim regarding the overstatement of necounts receivable. Specifically, the court ruled that the Company is entitled to recover appraximately \$454,000 for the indemnification claims which represents the amount of the original claim less the application of deductibles. The court also ruled that the Company is entitled to receive approximately \$10.8 million for the overstated net accounts receivable. The Purchase Agreement provides for any award of damages to the Company to be offset first by the money in the escrow account and then by an offset on the contingent consideration. Therefore, the equit ordered that the funds in the escrow account be paid to the Company and the balance of approximately \$8.3 million be offset against the \$10.0 millian contingent consideration. To date, no final judgment has been made regarding the award of attorneys' fees and interest.

Following the judgment noted above, an appeal was filed by the Seller, and a cross-appeal was filed by the Company and, in December 2016, the appeals court found in favor of the Company that the trial court erred in calculating damages in the final judgment, in failing to award prejudgment interest on the liquidated damages, and in failing to award the appellees an offset of their easts and fees incurred in this litigatioa against amounts owing pursuant to the earnout note, as well as dismissing the arguments raised by the Seller in its appeal as without merit. The parties have since agreed to mediate the dispute and mediatian is currently scheduled to begin on April 20, 2017. The funds from the escrow account have not been released to the Company but based on the court order, the Company has removed the contingent coosideration liability and indemnification receivable on its consolidated balance sheets at December 31, 2016. Both amounts were written off to a gain on litigation settlement of \$14.1 million on the consolidated statement of operations.

15. Segment Reporting

A public company is required to report annual and interim financial and descriptive information about its reportable operating segments. Operating segments, as defined, are components of an enterprise about which separate financial information is available that is evaluated regularly by the chief nperating decising maker, or "CODM," in deciding how to allocate resources and in assessing performance.

The Company operates in three major lines of business that are also the Company's reportable operating segments - the operation of surgical facilities, the operation of optical services and the operation of aneillary services, which includes physician practices, a diagnostic laboratory and a specialty pharmacy.

During the second quarter nf 2016, the Company reassessed its segment reporting and realigned the disclosures to reflect the review and decision making made by the CODM. The purpose of these changes was to replace operating income with adjusted EBITDA as the primary profit/loss metric reviewed by the CODM in making key business decisions and on allocation a fresources. The Company has revised the segment disclosures below ta replace operating income with adjusted EBITDA and has provided a reconciliation from adjusted EBITDA back to net income in the reported condensed consolidated financial information. These changes had no effect on the Company's repartable segments, which are presented consistent with prior periods.

The following tables present financial information for each reportable segment (in thousands):

	Year Ended December 31,						
	 2016		2015		2014		
Net Revenues:							
Surgical facility services	\$ 1,042,097	\$	884,144	S	339,309		
Ancillary services	90,836		61,175		49,787		
Optical services	12,505		14,572		14,193		
Total revenues	\$ 1,145,438	\$	959,891	\$	403,289		
·· ·· b ······ ·							

	Year Ended December 31,					
	2016		2015		2014	
Segment Adjusted EBITDA:						
Surgical facility services	S	214,218	\$	180,113	\$	83,149
Aneillary services		12,685		18,715		18,354
Optical services		3,308		3,905		3,880
, Total segment adjusted EBITDA (3)	\$	230,211	\$	202,733	<u>\$</u> ::	105,383
General and administrative expenses	\$	(60,246)	\$	(55,992)	\$.	(31,452)
Non-cash stock compensation expense		2,021		7,502		942
Contingent acquisition compensation expense	••	5,092				
Management fee ⁽⁴⁾		_		2,250		2,161
Acquisition related costs		2,185		1,560		
Total adjusted EBITDA 131		179,263		1 58,053		77,034
Net income attributable to non-controlling interests		75,630		71,416		38,845
Depreciation and amortization		(39,551)		(34,545)		(15,061)
Interest and other expense, net		(100,571)		(100,980)		(62,101)
Income tax (expense) benefit		(7,095)		148,982		(15,758)
Non-cash stock compensation expense		(2,021)		(7,502)		(942)
Contingent acquisition compensation expense		(5,092)		—		
Tennination of management agreement and IPO costs		—		(5,834)		_
Management fee (4)				(2,250)		(2,161)
Merger transaction, integration and practice acquisition costs (3)		(11,617)		(20,579)		(21,690)
Gain on litigation settlement		14,101		—		 .
(Loss) gain on disposal or impairment of long-lived assets, net		(2,355)		2,097		(1,804)
Tax receivable agreement expense		(3,733)		(119,911)		_
Loss on debt refinancing		(11,876)		(16,102)		(23,414)
Total net income (loss)	S	85,083	\$	72,845	\$	(27,052)

()) The abuve table reconciles adjusted EBITDA by segment to net income as reflected in the unaudited condensed consolidated statements of operations.

When the Company uses the term "Adjusted EBITDA," it is referring to net income minus (a) net income attributable to non-controlling interests plus (b) income tax (benefit) expense, (e) interest and other expense, net, (d) depreciation and amortization, (e) termination of management agreement and IPO costs, (f) management fee. (g) merger transaction, integration and practice acquisition costs. (h) non-eash strek compensation expense, (l) lass on debt refinancing, (j) contingent acquisition compensation expense, (k) tax receivable agreement expense, t) gnin on highing an extense and interests of third parties, such as physicians, and in some cases, heilthcare systems that own an inforest in surgical facilities that the Company consolidates for financing from the expense. The Company's aperating structure, the subply samket-hased approach in structure. This is to height ta investors to present Adjusted EBITDA as defined abave because it excludes the parting of net income utributable to these third-party interests and clarifies for investors the Company's partial facilities and other operations.

The Company uses Adjusted EBITDA as a measure of liquidity. It is included because the Company believes that it provides investors with additional information about its ability to incur and service debt and make capital expenditures.

Adjusted EBITDA is not a measurement of financial performance or liquidity under GAAP. It should not be considered in isolation or as a substitute for net income, operating income, each flows from operating, investing or financing activities, or any other measure calculated in accordance with generally accepted accounting principles. The items excluded from Adjusted EBITDA are significant components in understanding and evaluating financial performance and liquidity. The Company's calculation of Adjusted EBITDA may not be comparable in similarly titled measures reported by other companies.

(4) Pee payable pursuant the Management and Investment Advisory Services Agreement between the Company and Bayside, which was terminated in connection with the Company's IPO.

(3) This amount includes merger transection and integration costs of S8.7 million and \$17.9 million for the years ended December 31, 2016 and 2015, respectively, and practice acquisition costs of S2.9 million and \$2.7 million for the years ended December 31, 2016 and 2015, respectively.



			December 31, 2016		December 31, 2015	
Assets: Surgical facility services		\$	1,914,842	\$	1,762,396	
Aneillary services				184,002		118,198
Optical services		•		22,478		- 25,537
- Total			\$	2,121,322	<u>\$</u>	1,906,131
General and administrative	a sana		\$	183,636	s	198,312
Total assets			<u>s</u>	2,304.958:	\$	2,104,443

	Year Ended December 31,							
		2016		2015		2014		
Supplemental Information:			:					
Cash purchases of property and equipment, net:								
Surgical facility services	\$	29,157	\$	26,723	.\$	5,158		
Ancillary services	-	5,388		i,051		1,034		
Optical services		351	: :	128		335		
Total	\$	34,896	5	27,902	<u></u>	6,527		
General and administrative	 \$	4,213	\$	5,537	\$	1,209		
Total cash purchases of property and equipment, net	\$	39,109	`\$	33,439	\$	7,736		

16. Quarterly Financial Information (Unaudited)

The following tables include a summary of certain information related to the Company's quarterly consolidated results of operations for each of the four quarters in the years ended December 31, 2016 and 2015. The amounts are as follows (in thousands and unaudited):

	Fiscal Quarter				
	1Q16	2Q16	3Q16	4Q16	
Revenues	267,074	289,681	282,682	306,001	
Cost of revenues	196,703	208,852	201,394	214,247	
Net income	10,357	22,293	14,334	38,100	
Net income attributable to non-controlling interests	(17,547)	(20,173)	(16,672)	(21,238)	
Net (loss) income attributable to Surgery Partners, Inc.	(7,190)	2,120	(2,338)	16,862	
Basic net (loss) income per share of common stock	(0.15)	0.04	(0.05)	0,35	
Diluted net (loss) income per share common stock	(0.15)	0.04	(0.05)	0.35	
		Fiscal Quarter			
	1Q15	2Q15	3Q15	4Q15	

	1013	2013	3013	4015
Revenues	224,143	232,827	239,599	263,322
Cost of revenues	155,773	161,558	168,821	183,174
Net income	10,488	12,479	13,784	36,094
Net income attributable to non-controlling interests	(17,250)	(17,905)	(16,906)	(19,355)
Net (loss) income attributable to Surgery Partners, Inc.	(6,762)	(5.426)	(3,122)	16,739
Basic net (loss) income per share nf common stock	(0.21)	(0.17)	(0.10)	0.35
Diluted net (loss) income per share common stock	(0.21)	(0.17)	(0.10)	0.35

SIGNATURES

Pursuant to the requirements of Section 13 or 15(d) of the Securities Exchange Act of 1934, the Registrant has duly caused this report to be signed on its behalf by the undersigned, thereunto duly authorized.

SURGERY PARTNERS, INC.

By: <u>/s/ Michael T, Doyle</u> Michael T. Doyle Chief Executive Officer (Principal Executive Officer)

Date: March 10, 2017

Pursuant to the requirements of the Securities Exchange Act of 1934, this report has been signed below by the following persons on behalf of the registrant and in the capacities and on the dates indicated.

SIGNATURES	TITLE	DATE
/s/ Michael T. Doyle	Chief Executive Officer, Director (Principal Executive Officer)	March 10, 2017
Michael T. Doyle /s/ Teresa F. Sparks Teresa F. Sparks	Executive Vice President, Chief Financial Officer (Principal Financial and Accounting Officer)	March 10, 2017
/s/ Christopher Laitala	Chairman	March 10, 2017
Christopher Laitala /s/ Teresa DeLuca	Director	March 10, 2017
Teresa DeLuca /s/ Adam Feinstein	Director	March 10, 2017
A dam Feinstein /s/ Matthew I. Lozow	Director	March 10, 2017
Matthew I. Lozow	Director	March 10, 2017
/s/ Brent Turner Brent Turner		

EXHIBIT INDEX

No.	Description
3.1	Amended and Restated Certificate of Incorporation (incorporated herein by reference to Exhibit 3.1 to the Company's Quarterly Report on Form 10- Q filed November 13, 2015).
3.2	Amended and Restated By-Laws (incorporated herein by reference to Exhibit 3.2 to the Company's Quarterly Report on Form 10-Q filed November 13, 2015).
4.1	Indenture, dated March 31, 2016, among Surgery Center Holdiags, Inc., the Guarantors from time to time party thereto and Wilmington Trust, National Assaciatian, as Trustee (incorporated herein by reference to Exhibit 4.1 to the Company's Current Report on Farm 8-K filed April 5, 2016)
1 0 .I	Tax Receivable Agreement, dated as of September 30, 2015, among Surgery Partners, Inc., H.I.G. Surgery Centers, LLC and certain other Stockholders party thereto (incorparated herein by reference to Exhibit 10.1 to the Company's Quarterly Report on Form 10-Q filed November 13, 2015).
10.2	Registration Rights Agreement, dated as of September 30, 2015, among Surgery Partners, Inc. and certain other Stockholders party thereta (incorporated herein by reference to Exhibit 10.2 to the Company's Quarterly Report on Form 10-Q filed November 13, 2015).
10.3	Reorganization Agreement, dated as of September 30, 2015, among Surgery Pariners, Inc., Surgery Ccoter Holdings, LLC, H.I.G. Surgery Centers, LLC and certain other Members party thereto (incorporated herein by reference to Exhibit 10.3 to the Company's Quarterly Report on Form 10-Q filed November 13, 2015).
10.4	Form of Indemnification Agreement (incorporated berein by reference to Exhibit 10.14 ta the Company's Registration Statement on Form S-1, Amended, filed September 14, 2015).
10.5	First Lien Credit Agreement, dated as of November 3, 2014, among SP Holdco I, Inc., Surgery Center Holdings, Inc., Jefferies Finance LLC and the other guarantors and lenders party thereto (incorporated herein by reference to Exhibit 10.5 to the Company's Registration Statement on Form S- 1 filed August 17, 2015).
10.6	First Lien Incremental Amendment to First Lien Credit Agreement, dated as of October 7, 2015, among SP Holdco I, Inc., Surgery Center Holdings Inc., Jefferies Finance LLC and the other guarantors and lenders party thereto (incorporated herein by reference as Exhibit 10.1 to Surgery Partners, Inc.'s Current Report on Form 8-K filed October 9, 2015)
10.7	Second Licn Credit Agreement, dated as of November 3, 2014, amang SP Holdco I, Inc., Surgery Center Holdings, Inc., Jefferies Finance LLC and the other guarantors and lenders party thereto (incorporated herein by reference to Exhibit 10.6 to the Company's Registration Statement on Form S- 1 filed August 17, 2015).
10.8	Assignment and Acceptance Agreement, among H.I.G. Surgery Centers, LLC and THL Credit, Inc., for assignment effective April 11, 2013 (incorporated herein by reference to Exhibit 10.7 to the Company's Registration Statement on Form S-1 filed August 17, 2015).
10.9 ⁽ⁿ⁾	Employment Agreement of Michael Doyle, as amended (incorporated herein by reference to Exhibit 10.10 to the Company's Registration Statement on Form S-1, Amended, filed September 21, 2015).
10.10 (*)	Employment Agreement of Teresa Sparks, as amended (incorporated herein by reference to Exhibit 10.11 to the Company's Registration Statement on Form S-1, Amended, filed September 21, 2015).
10.11 (m)	Employment Agreement of John Crysel, as amended (incorporated herein by reference to Exhibit 10.12 to the Compony's Registration Statement on Form S-1, Amended, filed September 21, 2015).
10.1 2 (n)	2015 Omnibus Incentive Plan (incorporated herein by reference as Exhibit 4.3 to the Company's Registration Statement on Form S-8 filed October 6, 2015).
10.13 (*)	Form of Noo-Statutory Stock Option Agreement under the 2015 Omnibus Incentive Plan (incorporated herein by reference to Exhibit 10.5 to the Company's Quarterly Report on Form 10-Q filed November 13, 2015).
10.14 (*)	Form of Director Option Award under the 2015 Omnibus Incentive Plan (incorporated herein by reference to Exhibit 10.6 to the Company's Quarterly Report on Form 10-Q filed November 13, 2015).
10.15 (1)	Form of Reorganization Restricted Stock Agreement under the 2015 Onnibus Incentive Plan (incorporated herein by reference to Exhibit 10.7 to the Company's Quarterly Report on Form 10-Q filed November 13, 2015).
10.16 💷	Cash Incentive Plan (incorporated herein by reference to Exhibit 10.8 to the Company's Quarterly Report on Form 10-Q filed November 13, 2015).
10.17 🚥	Symbion, Inc. Supplemental Executive Retirement Plan, Effective May 1, 2005 (incorporated herein by reference to Exhibit 10.17 to the Company's Registration Statement on Form S-1, Amended, filed September 21, 2015).
10.18	Office Lease Agreement dated November 17, 2015 between Highwoods Realty Limited Partnership and Surgery Partners, Inc. (incorporated herein by reference to Exhibit 10.21 to the Company's Annual Report on Form 10-K filed March 11, 2016).
10.19 (=)	Form of Restricted Stock Award Agreement under the 2015 Omnibus Incentive Plan (incorporated herein by reference to Exhibit 99.1 to the Company's Current Report on Form 8-K filed March 15, 2016).

- 10.20 First Lien Incremental Term Loan Amendment and Consent, dated as of March 24, 2016, by and among SP Holdco I, Inc., Surgery Center (incorporated herein by reference to Exhibit 10.1 to the Company's Current Report on Form 8-K filed March 30, 2016).
- 10.21(a) Form of Performance Stock Unit Award Agreement under the 2015 Omnibus Incentive Plan (incorporated herein by reference to Exhibit 10.1 to the Company's Current Report on Form 8-K filed July 5, 2016).
- 10.22 First Amendment to Lease Agreement, dated August 29, 2016, between Highwoods Realty Limited Partnership and Surgery Partners, Inc. (incorporated herein by reference to Exhibit 10.1 to the Company's Quarterly Report on Form 10-Q filed Navember 10, 2016).
- 10.23 Amendment No. 4 to Credit Agreement, dated as of September 26, 2016, by and among SP Holdco I, Inc., Surgery Center Holdings, Inc., Jefferies Finance LLC and the nther guarantors and lenders party thereto (incorporated herein by reference to Exhibit 10.1 to the Company's Current Report nn Form 8-K filed September 27, 2016).
- 21.1 List of Subsidiaries of the Registrant.
- 23.1 Consent of Independent Registered Public Accounting Firm.
- 31.1 Certification of Principal Executive Officer pursuant to Rule 13a-14(a) and Rule 15d-14(a) of the Securities Exchange Act, as amended as adopted pursuant to Section 302 of the Sarbanes-Oxley Act of 2002.
- 31.2 Certification of Principal Financial Officer pursuant to Rule 13a-14(a) and Rule 15d-14(a) of the Securities Exchange Act, as amended as adopted pursuant to Section 302 of the Sarbanes-Oxley Act of 2002.
- 32.1 Certification of Chief Executive Officer pursuant to 18 U.S.C. Section 1350, as adopted pursuant to Section 906 of the Sarbanes-Oxley Act of 2002.
- 32.2 Certification of Chief Financial Officer pursuant to 18 U.S.C. Section 1350, as adopted pursuant to Section 906 of the Sarbanes-Oxley Act of 2002.
- 101.INS XBRL Instance Document
- 101.SCH XBRL Taxonomy Extension Schema Document
- 101.CAL XBRL Taxonomy Extension Calculation Linkbase Document
- 101.DEF XBRL Taxonnmy Extension Definition Linkbase Document
- 101.LAB XBRL Taxonomy Extension Label Linkbase Document
- 101.PRE XBR1 Taxonomy Extension Presentation Linkbase Document

(a) Management Contract or Compensatory Plan or Arrangement.

Exhibit 21.1

Subsidiaries of Surgery Partners, Inc.

Louisiana	
California	Pain Specialists of Orange County
North Carolina	
Delaware	
Tennessee	
Tennessee	
Florida	
Delaware	
Florida	
Delaware	
Delaware	
Florida	
Florida	
Tennessee	
Tennessee	
Tennessee	ARC Kentucky/Louisville, LLC
Tennessee	
Tennessee	Premier Surgery Center
Florida	
Florida	West Kendall Surgical Center
Indiana	
North Carolina	
Delaware	ATX Surgical Holdings, LLC
Delaware	
Rhode Island	
Delaware	
Missouri	
Delaware	
Delaware	Minimally Invasive Spine Institute
Florida	
	Renaissance Surgery Center
Delaware	
	St. Louis Spine and Orthopedic Surgery Center
-	
Delaware	
Florida	
	North Carolina Delaware Tennessee Fiorida Delaware Florida Delaware Florida Florida Tennessee Tennessee Tennessee Tennessee Tennessee Tennessee Florida Florida Belaware Delaware Delaware Florida Delaware Florida Delaware Florida Delaware Florida Delaware Florida Delaware Florida Delaware Florida Delaware Florida Delaware Florida Delaware Florida Delaware Florida Delaware Florida Florida Delaware Florida Florida Delaware Florida Florida Delaware Florida Delaware Florida Delaware Florida Delaware Florida Delaware Florida Delaware Florida Delaware Florida Delaware Florida

	Casasia	
Consultants in Pain Medicine, LLC	Georgia Delaware	
Cypress Surgery Center, LLC	Delaware	
Delaware Outpatient Center for Surgery, LLC	Kentucky	
Dupont Anesthesia Services, P.S.C.	•	
Epix Anesthesia of Houston, PLLC	Texas Montana	
Great Falls Clinic Surgery Center, L.L.C.		
Hammond Anesthesia Scrvices, LLC	Louisiana	Hanahuku Sports and Spine Center
Honolulu Spine Center, LLC	Delaware	Honolulu Sports and Spine Center
IFSC Acquisition, LLC	Delaware	SpinelCAPE Surgioanter
IPM Surgery Centers, LLC	California Tennessee	SpinalCARE Surgicenter Jacksonville Beach Surgery Center
Jaeksonville Beach Surgery Center, LLC		Tacksonvine Beach Surgery Center
Jonesboro Anesthesia Services, LLC	Arkansas	
Kent, LLC	Rhode Island	
Lake Mary Surgery Center, L.L.C.	Florida	The Device of Contra
Largo Endoscopy Center, L.P.	Tennessee	Tampa Bay Regional Surgery Center
Largo Surgery, LLC	Florida	West Bay Surgery Center
Laser and Outpatient Surgery Ceater, LLC	Delawarc	
Logan Laboratories, LLC	Delaware	
Lubbock Heart Hospital, LLC	Delaware	Lubbook Heart & Surgical Hospital
Lubbock Surgicenter, Inc.	Texas	
Medical Center Endoscopy, LLC	Texas	
Medical Billing Solutions, LLC	Florida	
Midwest Uncuts, Inc.	lowa	Midwest Labs
Millenia Surgery Center, L.L.C.	Florida	
Minimally Invasive Surgical and Neuroscience Center, LLC	Delaware	
Mission Hills Surgicenter, LLC	California	Mission Hills Pain Treatment Center
Montana Health Partners, LLC	Montana	
Mountain View Hospital, LLC	Delaware	
MV Oncology, LLC	Delaware	
MVH Anesthesia, LLC	Idaho	Eagle Rock Anesthesia
MVH BMC, LLC	Idaho	
MVH Idaho Falls Oncology, LLC	Delaware	
MVH SNF Holding, LLC	Idaho	
NeoSpine Puyallup Spine Center, LLC	Delaware	Microsurgical Spine Center
NeoSpine Surgery of Bristol, LLC	Delaware	
NeoSpine Surgery of Puyallup, LLC	Delaware	
NeoSpine Surgery, LLC	Delawarc	
New Albany Outpatient Surgery, L.P.	Delaware	
New Tampa Sargery Center, Ltd.	Florida	
NMGK, Inc.	Hlinois	
NMI, Inc.	Georgia	
NMLO, Inc.	Kansas	
North Dakota Surgery Center, LLC	Delaware	
Northwest Ambulatory Surgery Services, LLC	Washington	Bellingham Ambulatory Surgery Center
NovaMed Acquisition Company, Inc.	Delaware	
NovaMed Alliance, Inc.	Delaware	Optical Synergies
		Premier Vision Buying Group
		The Buyers Edge
	Missouri	The Buyers Edge The Alliance

NovaMed Eye Surgery Center of Maryville, LLC NovaMed Eye Surgery Center of New Albany, L.L.C. NovaMed Eye Surgery Center of North County, LLC NovaMed Eye Surgery Center of Overland Park, LLC NovaMed Management of Kansas City, Inc. NovaMed Management Services, LLC NovaMed of Bethlehem, Inc. NovaMed of Laredo, Inc. NovaMed of Lebanan, Inc. NovaMed of Louisville, Inc. NovaMed of San Antonin, Inc. NovaMed of Texas, Inc. NovaMed of Wisconsin, Inc. NovaMed Pain Management Center of New Albany, LLC NovaMed Surgery Center of Baton Rouge, LLC NovaMed Surgery Center of Bedford, LLC NovaMed Surgery Center of Chattanooga, LLC NovaMed Surgery Center of Chicago-Northshore, LLC NovaMed Surgery Center of Clevcland, LLC NovaMed Surgery Center of Colorado Springs, LLC NovaMed Surgery Center of Denver, LLC NovaMed Surgery Center of Jonesboro, LLC NovaMed Surgery Center of Madison, Limited Partnership NovaMed Surgery Center of Nashua, LLC NovaMed Surgery Center of Oak Lawn, LLC NovaMed Surgery Center of Orlanda, LLC NovaMed Surgery Center of Palm Beach, LLC NovaMed Surgery Center of San Antonio, L.P. NovaMed Surgery Center of Sandusky, LLC NovaMed Surgery Center of St. Peters, LLC NovaMed Surgery Center of Tyler, L.P. NovaMed Surgery Center of Warrensburg, LLC

NovaMed Surgery Center of Whittier, LLC NovaMed, Inc. Ocala Surgery Center Realty, LLC Ocean State Endoscopy Holdings, LLC Orange City Anesthesia Services, LLC Orange City Surgery Center, LLC Orthopaedic Surgery Center of Asheville, L.P. Palm Bay Ambulatary Surgical Center, LLC Park Place Surgery Center, L.L.C. Physicians Medical Center, L.L.C. Physicians Surgery Center, LLC Physicians Surgical Care, Inc. Piekaway Surgical Center, Ltd. PMCROS, L.L.C. Portsmouth, LLC PSC Development Company, LLC PSC of New York, L.L.C.

Delaware Delaware Delaware Missouri Delaware Delaware Delaware Delaware Kentucky Delaware Delaware Delaware Delawarc Delaware Delawarc Delaware Delaware Delaware Delaware Delaware Delaware Wisconsin Delaware Delaware Delaware Delaware Delaware Delaware Delawarc Delaware Delaware Delaware Delaware Tennessee Rhode Island Florida Florida Tennessee Delaware Florida Louisiana

Delaware

Delaware

Delaware

Delaware

Delaware

Ohio Louisiana

Delawarc

Eyes of Illinois Surgery Center

Interventional Pain Management Center NH Eye Surgicenter

NovaMcd Eye Surgery Center – Northshore The Surgery Center of Clcvcland United Ambulatory Surgery Center Colorado Outpatient Eye Surgery Center Eye Surgery Center of Arkansas

Nashua Eye Surgery Center Center for Reconstructive Surgery Downtown Surgery Center Palm Beach Outpatient Surgieal Center American Surgery Centers of South Texas Surgery Center of Sandusky St. Peters Ambulatory Surgery Center The Cataract Center of East Texas Surgery Center of Warrensburg Eye Surgery Center of Warrensburg Center for Outpatient Surgery Surgery Partners

Orthopaedic Surgery Center of Asheville, Limited

Lee Island Coast Surgery Center

Physicians Ambulatory Surgery Center

PSC Operating Company, LLC PSHS Alpha Partners, Ltd. PSHS Beta Partners, Ltd. Quahog Holding Company, LLC Quantum Enterprises, PLLC Riverside Anesthesia Services, LLC Riverside Billing & Management Company, LLC Riverside Spine & Pain Physicians, LLC Riverside Surgical Center, LLC Saint Thomas Compounding LLC Sarasota Ambulatory Surgery Center, Ltd. Sarasota Anesihesia Services, LLC SARC/Ashcville, Inc. SARC/Circleville, Inc. SARC/Ft. Myers, Inc. SARC/Genrgia, Inc. SARC/Jacksnnville, Inc. SARC/Kent, LLC SARC/Largo Endoscopy, Inc. SARC/Largo, Inc. SARC/Providence, LLC SARC/San Antonio, LLC SARC/St. Charles, Inc. SARC/Vincennes, Inc. Sentry Anesthesia Management, LLC Sentry Medical Billing, LLC SMBI DOCS, LLC SMBI Great Falls, LLC SMBI Havertown, LLC SMBI Idahn, LLC SMBI Jackson, LLC SMB1 LHH, LLC SMB1 Portsmouth, LLC SMBI STLWSC, LLC SMBIMS Birnningham, Inc. SMBIMS Durango, LLC SMBIMS Florida I, LLC SMBIMS Greenville, LLC SMBIMS Kirkwood, LLC SMBIMS Novi, LLC SMBIMS Orange City, LLC SMBIMS Steubenville, Inc. SMBIMS Wichita, LLC SMBISS Beverly Hills, LLC SMBISS Chesterfield, LLC SMBISS Encinn, LLC SMBISS Irvine, LLC SMBISS Thnusand Oaks, LLC Southern Crescent Anesthesiology, PC Southern Crescent Nurse Anesthesia, LLC

Delaware Florida Flnrida Delaware Colorado Florida Florida Florida Florida Flarida Florida Florida Tennessee Tennessce Tennessee Georgia Georgia Tennessee Tennessee Tennessee Tennessco Delaware Delaware Tennessee Tennessee Tennessee Tennessee Finrida Tennessee Georgia Georgia

Lake Worth Surgery Center The Gables Surgical Center

,		
SP California Management, LLC	Delaware	
SP Holdco I, Inc.	Delaware	
SP Louisiana, LLC	Louisiana	
SP Management Services, Inc.	Tennessee	SymbionARC Management Services
		Surgery Partners Management Services, Inc.
		SGRY SP Management Services, Inc.
		SGRY Surgery Partners Management Services, In-
SP North Dakota, LLC	Delaware	
SP Practice Management, LLC	Delaware	
Space Coast Anesthesia Services, LLC	Florida	
Space Coast Surgery Center LLLP	Florida	
Specialty Surgical Center of Beverly Hills, L.P.	California	
Specialty Surgical Center of Encino, L.P.	California	
Specialty Surgical Center of Encino, LLC	California	
Specialty Surgical Center of Irvine, L.P.	California	
Specialty Surgical Center of Irvine, LLC	California	
Specialty Surgical Center, LLC	California	
St. Louis Women's Surgery Center, LLC	Delaware	
Suncoast Specialty Surgery Center, LLLP	Florida	
Surgery Center Holdings, Inc.	Delaware	
Surgery Center Holdings, LLC	Delaware	
Surgery Center of Fremont, LLC	Delaware	
Surgery Center of Kalamazoo, LLC	Michigan	
Surgery Center of Lebanon, LP	Pennsylvania	Physicians Surgical Center
Surgery Center of Pennsylvania, LLC	Pennsylvania	
Surgery Center Partners, LLC	Delaware	Timberlake Surgery Center
Surgery Partners Acquisitinn Company, Inc.	Florida	
Surgery Partners of Coral Gables, LLC	Florida	
Surgery Partners of Lake Mary, LLC	Florida	
Surgery Partners of Lake Worth, LLC	Florida	
Surgery Partners of Merritt Island, LLC	Florida	
Surgery Partners of Millenia, LLC	Florida	
Surgery Partners of New Tampa, LLC	Flonda	
Surgery Partners of Park Place, LLC	Florida	
Surgery Partners of Sarasota, LLC	Florida	
Surgery Partoers of Suncoast, LLC	Florida	
Surgery Partners of West Kendall, L.L.C.	Florida	
Surgery Partners of Westehase, LLC	Florida	
Surgery Partners, LLC	Florida	SGRY SP, LLC
Surgical Hospital of Austin, L.P.	Texas	Austin Surgical Hospital
Symbion Ambulatory Resnurce Centres, Inc.	Tennessee	
Symbion Anesthesia Services, LLC	Delaware	
Symbion Holdings Corporation	Delaware	
Symbion JV, LLC	Tennessee	
Symbion, Inc.	Delaware	
SymbionARC Support Services, LLC	Tennessee	
Tampa Pain Relief Center, Inc.	Florida	Central Florida Pain Relief Centers
		Florida Orthopedic Partners
		Florida Pain Institute - Melhoume

Florida Pain Institute - Melbourne

Florida Pain Institute - Merritt Island

Texarkana Surgery Center GP, Inc. Texarkana Surgery Center, L.P. Texas Physician Group The Cataract Specialty Surgical Center, LLC The Center for Special Surgery, LLC The Center for Specialized Surgery, LP The Surgery Center of Ocala, LLC The Surgery Center, L.L.C. Triunfo Surgery Center, LLC UniPhy Healthcare of Johnson City VI, LLC UniPhy Healthcare of Maine I, Inc. UniPhy Healthcare of Memphis II, Inc. United ASC Holding Company, LLC Valley Ambulatory Surgery Center, L.P. Valley Medical Inn, L.P. Valley Surgical Center, Ltd. VASC, Inc. Village Surgicenter, Inc. Village Surgicenter, Limited Partnership Westchase Surgery Center, Ltd. Wilmington Surgery Center, L.P. Winter Garden Surgery Center, LLC Woods Mills Road Surgery Center, LLC

Texas Delaware Texas Michigan Delaware Pennsylvaaia Tennessee Georgia California Tennessee Tennessee Tennessee Delaware Illinois Illinois Ohio Hlinois Delaware Delaware Florida Tennessee Delaware Tennessee

Florida Pain Institute - Palm Bay Florinda Pain Institute - Pineda Florida Pain Institute - Titusville Florida Pain Institute - Viera Florida Pain Relief Centers Florida Spine Sports and Rehabilitation Center Jacksonville Pain Relief Center Kaizen Orthopedics Medical Village Urgent Care Orlando Pain Relief Center Pain Institute Of Tampa Pain Management of Brandon Pain Medicine Institute Palm Beach Pain Relief Center Rehabilitation Medical Group Sarasota Pain Relief Center - Bee Ridge Sarasota Pain Relief Center - Bradenton Sarasota Pain Relief Center - CPCS Sarasota Pain Relief Center - Downtown Sarasota Pain Relief Center - PMC Sarasota Pain Relief Center - Venice Sarasota Pain Relief Center South Florida Pain Relief Center - Boynton Beach Snuth Florida Pain Relief Center Tampa Pain Relief Center - Himes

Austin Wound Care and Hyperbaric Center

Consent of Independent Registered Public Accounting Firm

We consent to the incorporation by reference in the Registration Statement on Form S-8 (No. 333-207298) pertaining to the Surgery Partners, Inc. 2015 Omnibus Incentive Plan, of our reports dated March 10, 2017, with respect to the consolidated financial statements of Surgery Partners, Inc. and the effectiveness of internal control over financial reporting of Surgery Partners, Inc., included in this Annual Report (Form 10-K) of Surgery Partners, Inc. for the year ended December 31, 2016.

/s/ Ernst & Young LLP

Nashville, Tennessee March 10, 2017

CERTIFICATION OF PRINCIPAL EXECUTIVE OFFICER PURSUANT TO RULE 13a-14(a) AND RULE 15d-14(a) OF THE SECURITIES AND EXCHANGE ACT, AS AMENDED AS ADOPTED PURSUANT TO SECTION 302 OF THE SARBANES-OXLEY ACT OF 2002

I, Michael T. Doyle, certify that:

- 1. I have reviewed this annual report on Form 10-K of Surgery Partners, Inc.;
- Based on my knowledge, this report does not contain any untrue statement of a material fact or omit to state a material fact necessary to make the statements made, in light of the circumstances under which such statements were made, not misleading with respect to the period covered by this report;
- Based on my knowledge, the financial statements, and other financial information included in this report, fairly present in all material respects the financial condition, results of
 operations and cash flows of the registrant as of, and for, the periods presented in this report;
- 4. The registrant's other certifying officer and I are responsible for establishing and maintaining disclosure controls and procedures (as defined in Exchange Act Rules 13a-15(e) and 15d-15(c)) and internal control over financial reporting (as defined in Exchange Act Rules 13a-15(f) and 15d-15(f)) for the registrant and have:
 - a) designed such disclosure controls and procedures, or eaused such disclosure controls and procedures to be designed under our supervision, to ensure that material information relating to the registrant, including its consolidated subsidiaries, is made known to us by others within those entities, particularly during the period in which this report is being prepared;
 - b) designed such internal control over financial reporting, or caused such internal control over financial reporting to be designed under our supervision, to provide reasonable assurance regarding the reliability of financial reporting and the preparation of financial statements for external purposes in accordance with generally accepted accounting principles;
 - c) evaluated the effectiveness of the registrant's disclosure controls and procedures and presented in this report our conclusions about the effectiveness of the disclosure controls and procedures, as of the end of the period covered by this report, based on such evaluation; and
 - disclosed in this report any change in the registrant's internal control over financial reporting that occurred during the registrant's most recent fiscal quarter that has materially affected, or is reasonably likely to materially affect, the registrant's internal control over financial reporting; and
- 5. The registrant's other certifying officer and I have disclosed, based on our most recent evaluation of internal control over financial reporting, to the registrant's auditors and the audit committee of the registront's board of directors (or persons performing the equivalent functions):
 - a) all significant deficiencies and material weaknesses in the design or operation of internal control over financial reporting which are reasonably likely to adversely affect the registrant's ability to record, process, summarize and report financial information; and
 - b) any fraud, whether or not material, that involves management or other employees who have a significant role in the registrant's internal control over financial reporting.

By: <u>/s/ Michael T. Doyle</u> Michael T. Doyle Chief Executive Officer (Principal Executive Officer)

Exhibit 31.2

CERTIFICATION OF PRINCIPAL FINANCIAL OFFICER PURSUANT TO RULE 13a-14(a) AND RULE 15d- 14(a) OF THE SECURITIES AND EXCHANGE ACT, AS AMENDED AS ADOPTED PURSUANT TO SECTION 302 OF THE SARBANES-OXLEY ACT OF 2002

I, Teresa F. Sparks, certify that:

- 1. I have reviewed this annual report on Form 10-K of Surgery Partners, Inc.;
- Based on my knowledge, this report does not contain any untrue statement of a material fact or omit to state a material fact necessary to make the statements made, in light of the circumstances under which such statements were made, not nisleading with respect to the period covered by this report;
- Based on my kaowledge, the financial statements, and other financial information included in this report, fairly present in all material respects the financial condition, results of operations and cash flows of the registrant as of, and for, the periods presented in this report;
- 4. The registrant's nther certifying officer and 1 are responsible for establishing and maintaining disclosure controls and procedures (as defined in Exchange Act Rules 13a-15(e) and 15d-15(c)) and internal control over financial reporting (as defined in Exchange Act Rules 13a-15(f) and 15d-15(f)) for the registrant and have:
 - a) designed such disclosure controls and procedures, or caused such disclosure controls and procedures to be designed under our supervision, to ensure that material information relating to the registrant, including its consolidated subsidiaries, is made known to us by others within those entities, particularly during the period in which this report is being prepared;
 - b) designed such internal control over financial reporting, or caused such internal control over financial reporting to be designed under our supervision, to provide reasonable assurance regarding the reliability of financial reporting and the preparation of financial statements for external purposes in accordance with generally accepted accounting principles:
 - c) evaluated the effectiveness of the registrant's disclosure controls and procedures and presented in this report our conclusions about the effectiveness of the disclosure controls and procedures, as of the end of the period covered by this report, based on such evaluation; and
 - disclosed in this report any change in the registrant's internal control over financial reporting that occurred during the registrant's most recent fiscal quarter that has materially affected, or is reasonably likely to materially affect, the registrant's internal control over financial reporting; and
- 5. The registrant's other certifying officer and 1 have disclosed, based on our most recent evaluation of internal control over financial reporting, to the registrant's auditors and the audit committee of the registrant's board of directors (or persons performing the equivalent functions):
 - a) all significant deficiencies and material weaknesses in the design or operation of internal control over financial reporting which are reasonably likely to adversely affect the registrant's ability to record, process, summarize and report financial infarmation; and
 - b) any fraud, whether nr not material, that involves management or other employees who have a significant role in the registrant's internal control over financial reporting.

<u>(s/ Teresa F. Sparks</u> Teresa F. Sparks Executive Vice President and Chief Financial Officer (Principal Financial and Accounting Officer)

By:

Exhibit 32.1

CERTIFICATION OF THE CHIEF EXECUTIVE OFFICER PURSUANT TO 18 U.S.C. SECTION 1350, AS ADOPTED PURSUANT TO SECTION 906 OF THE SARBANES-OXLEY ACT OF 2002

In connection with the annual report on Form 10-K of Surgery Partners, Inc. (the "Company") for the period ended December 31, 2016, as filed with the Securities and Exchange Commission on the date hereof (the "Report"), I, Michael T. Doyle, Chief Executive Officer of the Company, certify, pursuant to 18 U.S.C. Sec. 1350, as adopted pursuant to Sec. 906 of the Sarbanes-Oxley Act of 2002, that:

- 1. The Report fully complies with the requirements of Sections 13(a) or 15(d) of the Securities Exchange Act of 1934; and
- 2. The information contained in the Report fairly presents, in all material respects, the financial condition and results of operations of the Company for the periods presented therein.

By: /s/ Michael T. Doyle Michael T. Doyle

•

Michael T. Doyle Chief Executive Officer (Principal Executive Officer)

CERTIFICATION OF THE CHIEF FINANCIAL OFFICER PURSUANT TO 18 U.S.C. SECTION 1350, AS ADOPTED PURSUANT TO SECTION 906 OF THE SARBANES-OXLEY ACT OF 2002

In connection with the annual report on Form 10-K of Surgery Partners, Inc. (the "Company") for the period ended December 31, 2016, as filed with the Securities and Exchange Commission on the date hereof (the "Report"), I, Teresa F. Sparks, Chief Financial Officer of the Company, certify, pursuant to 18 U.S.C. Sec. 1350, as adopted pursuant to Sec. 906 nf the Sarbanes-Oxley Act of 2002, that:

- 1. The Report fully complies with the requirements of Sections 13(a) or 15(d) of the Securities Exchange Act of 1934; and
- 2. The information contained in the Report fairly presents, in all material respects, the financial condition and results of operations of the Company for the periods presented therein.

By: /s/ Teresa F. Sparks

Teresa F. Sparks Executive Vice President and Chief Financial Officer (Principal Financial and Accounting Officer)